

# Sentencing, Recidivism, and the Positive Impact of Successful Reentry



# Agenda

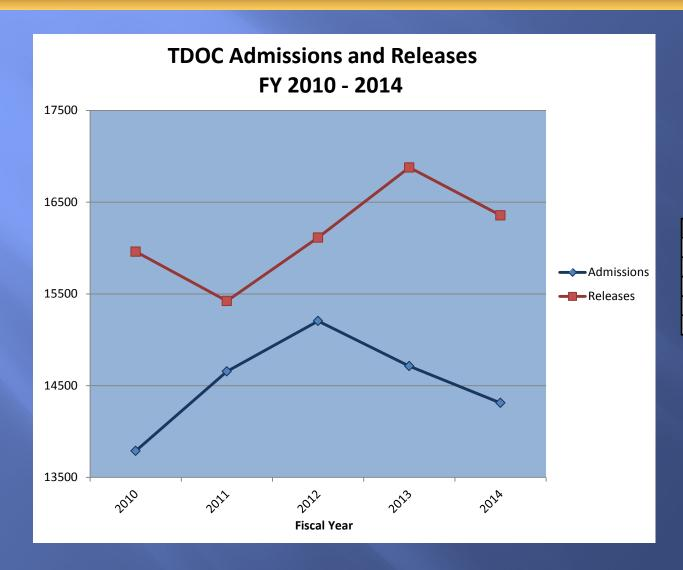
- Governor's Task Force on Sentencing and Recidivism
- Tennessee Trends
- Sentencing
- Recidivism
- Reentry
- Going Forward



# Governor's Task Force on Sentencing and Recidivism

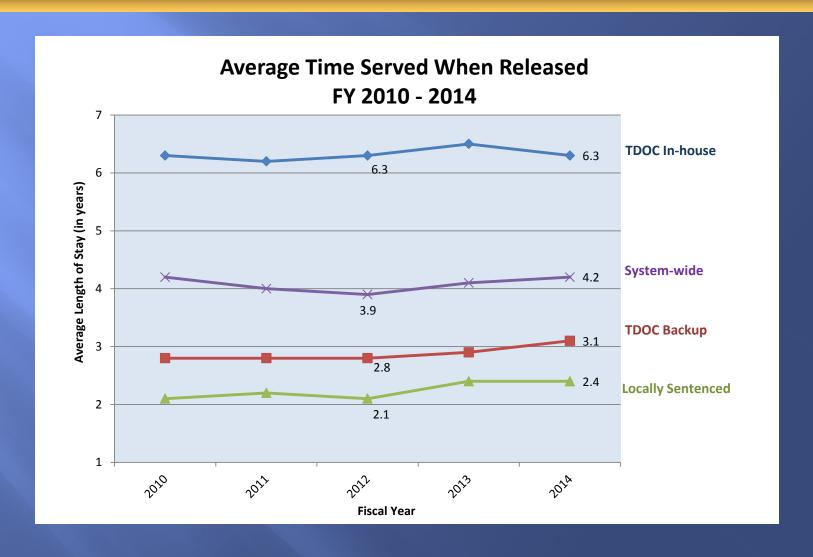
- Composition All 3 branches of state government, local officials and private entities
- Established to work with Public Safety Subcabinet on crime reduction and public safety improvement efforts
- Seeking input from hundreds of stakeholders throughout the state
- Developing legislative and policy recommendations by focusing on sentencing and recidivism challenges and best practices
- Receiving technical assistance from the Vera Institute of Justice's Center on Sentencing and Corrections
- Recommendations are due to the Public Safety Subcabinet by June 2015



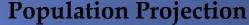


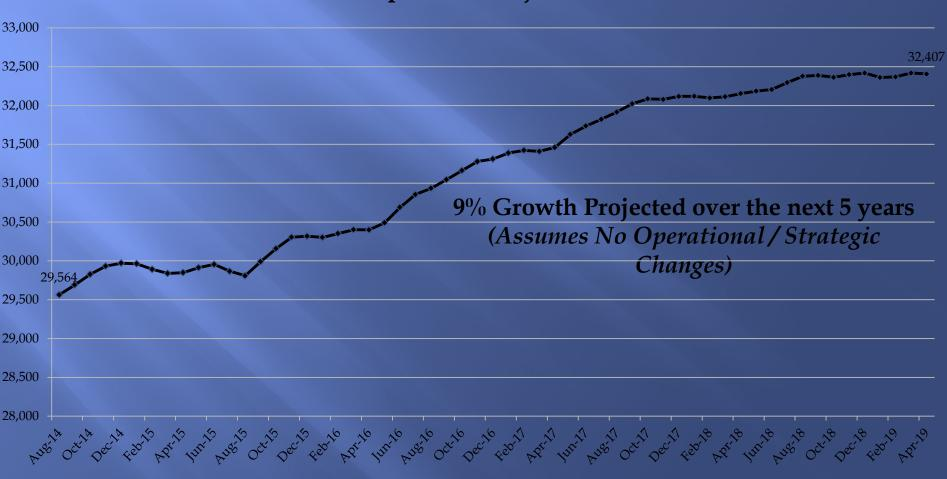
	Admissions	Releases	
2010	13788	15961	
2011	14655	15423	
2012	15205	16115	
2013	14713	16879	
2014	14312	16357	





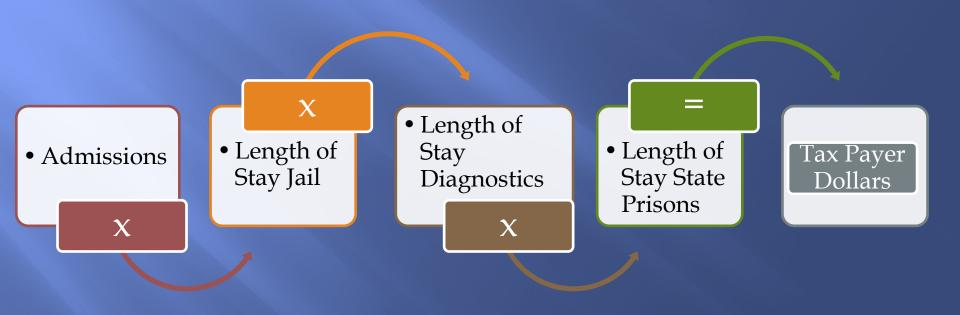








### TDOC "Areas of Influence"





### TDOC "Targets of Influence"

### **Reduce Admissions by 10%**

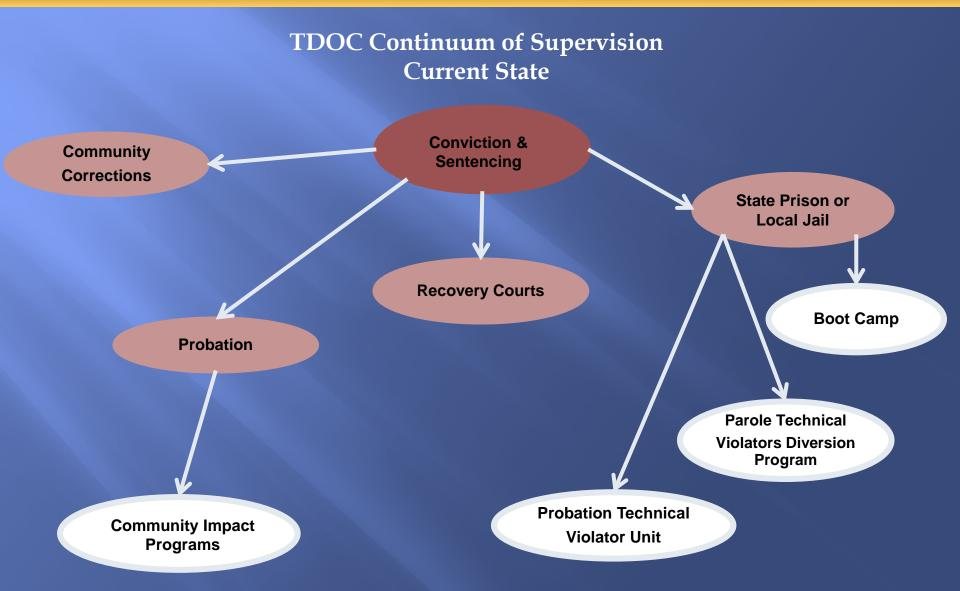
Admissions	Length of Stay	Population	Budget Impact	Cost Avoidance
1,000	1 year	1,000	\$ 24,531,650	
900	1 year	900	\$ 22,078,485	\$ 2,453,165
12,000	3 years	36,000	\$ 883,139,400	
10,800	3 years	32,400	\$ 794,825,460	\$ 88,313,940

### **Deliver Sentences in Months vs. Years**

Admissions	Length of Stay	Population	Budget Impact	Cost Avoidance
1,000	1 year	1,000	\$ 24,531,650	
1,000	9 Months	750	\$ 18,398,738	\$ 6,132,913
12,000	3 years	36,000	\$ 883,139,400	
12,000	30 Months	30,000	\$ 735,949,500	\$ 147,189,900



# Sentencing





## Recidivism

Definition - a person's relapse into criminal behavior, usually after receiving sanctions or undergoing intervention for a previous crime

Measured by criminal acts that result in rearrests, reconvictions or returns to prison with or without a new sentence during a three-year period following release

Tennessee - 46%

• State 38% v Local 51%

National - 68%\*

• Bureau of Justice Statistics report - April 2014



## Recidivism

### **Barriers to Success**

- Lack of suitable housing
- Lack of meaningful employment
- Educational deficiencies
- Lack of mental health & substance abuse aftercare
- Lack of vital records (birth certificates, DL's, ID's)



# Reentry





# Reentry

**Drug Courts** 

**Ongoing Initiatives** 

Reentry Housing Partnership Community Impact Program

Enhanced
Supervision
Standards

Probation Technical Violator Unit Identification Partnership w/ DOS

Take One Program

Workforce Development Specialists Day Reporting Centers



# Reentry

2,117 Adult Basic Education Participants

### **Impacts**

Residential Substance Use Treatment - 1,216 1,814 Reentry Plans since August

107 Organizations in Take One

3,999 Vocational
Education
Program
Assignments

Morgan County Recovery Court - 84

236 Successful HISET Tests

9,000 Job Opportunities 274
Transitional
Housing
Placements



# Moving Forward

- Continue to build partnerships with state and local governmental agencies, community partners, service providers and other interested parties
- Enhance the continuity of service provision from prison to the communities
  - Programming being provided by practitioners
  - Curriculum for programming is the same throughout TDOC supervision
- Consulting with other DOC's for evidence based, best practices
- Partner with a university to evaluate the programs we provide



# END