1998 QUARTERLY LITIGATION REPORT

FIRST QUARTER

I. SIGNIFICANT HEARINGS AND TRIALS

MID ATLANTIC

Fuller v. Moore, FCI Petersburg. On October 1, 1997, the Fourth Circuit held oral argument in this 3621(e) case involving a two point sentencing enhancement. The panel indicated from the bench that they were going to follow <u>Downey</u> and <u>Roussos</u>. On December 29th, the Fourth Circuit followed <u>Downey</u> and <u>Roussos</u> and held we could not consider a 2-point enhancement when determining whether an inmate was "convicted of a nonviolent offense."

NORTHEAST REGION

Li v. Cannorozzi et al., MCC New York. Appellant, former inmate, Jian An Li, 44661-053, filed an appeal of the jury verdict returned in favor of the <u>Bivens</u> defendants (case involved allegations of excessive use of force at MCC New York). On November 17, 1997, oral argument was heard before the Court of Appeals for the Second Circuit concerning the District Court's decision to exclude the deposition of a witness unavailable at the time of the trial.

II. SETTLEMENTS AND AWARDS

MID ATLANTIC REGION

<u>Cornett v. U.S.</u>, FCI Memphis. Federal Tort Claims Act (FTCA) case involved a cell fire in which the Court awarded damages of \$1,665.23 for lost property.

Ahart v. U.S., FCI Milan. This FTCA case involving loss of inmate property when transferred from Milan, was settle: for \$50.00. The original FTCA claim was for \$200.

NORTH CENTRAL REGION

<u>Sellers v. U.S.</u>, USP Marion. FTCA case for lost or mist....: legal books tried to Magistrate Judge following two districts reversals at the appellate level. Judgment in favor : ... inmate entered for \$1,633.75.

NORTHEAST REGION

Hill v. U.S., FCI Danbury. Former inmate Richard Hill, 36850-066, filed this FTCA action alleging false impression to negligence. The case was settled for \$5,000.

SOUTH CENTRAL REGION

Martinez v. U.S., FCI La Tuna. An offer of settlement in the amount of \$25,000 in this FCI La Tuna medical malpractice case has been approved.

III. PENDING CASES OF INTEREST

NORTH CENTRAL REGION

Patel v. Wooten, et al., FCC Florence, (10th Cir.), Case No. 97-1083, (1997 WL 764570). The Court of Appeals reversed and remanded the dismissal of this <u>Bivens</u> action against BOP staff. Patel is a Hindu who complained that the Common Fare Program at FCI Florence violated his religious rights under the First Amendment and RFRA. In addition, the failure to provide pork substitutes to Jews and Moslems and not meat substitutes for Hindus violated equal protection. The Court of Appeals found that RFRA was declared unconstitutional and did not address the RFRA claims. The court concluded that Patel's right to a religious diet was clearly established in 1994 and the defendants were not entitled to qualified immunity. The matter is under consideration of appointment of private counsel and reconsideration by the panel.

Bush v. Pitzer, FCI Oxford, (7th Cir.). The Seventh Circuit affirmed the district court's decision which denied an inmate early release under 18 U.S.C. 3621. While the court sided with the district court and found that the the inmate's crime of selling numerous weapons to gang-members was a crime of violence, it objected to the BOP's use of sentence enhancements in making this determination.

NORTHEAST REGION

Stiver v. Meko, 130 F.3d 574 (3d Cir. 1997), FCI McKean.
On November 28, 1997, the U.S. Court of Appeals for the Third
Circuit upheld BOP's denial of early release eligibility in the
basis of a prior violent conviction. Appellee, Robert C. Cirver,
04540-068, an inmate at FCI McKean, alleged that he was
unlawfully denied 3621(e) early release eligibility because of
prior convictions for aggravated assault and armed robbers. The
Court of Appeals affirmed the District Court and held that the
BOP's interpretation of the statute, and subsequent issues of
the regulation, to apply to prior offenses as well as offenses was a reasonable accommodation of Congress' goals.

SOUTHEAST REGION

Jose Fernandez-Figueroa v. Franco, et al., Case No. 95-1791 (D. Puerto Rico) (Appeal No. 97-2081) (1st Cir.). The Solicitor General declined to authorize DOJ appeal of this case. One of the defendants against whom the \$1.00 judgment was entered has requested that DOJ pay for private counsel to pursue the appeal. We have recommended this and a decision is pending. The Rule 60 Motion for Relief from Judgment is still before the district court.

SOUTH CENTRAL REGION

Clark v. U.S., 3:95-CV-702-T. The district court granted sentencing credit to defendant for the time period when the state transferred him to federal custody for commencement of sentence until the staff later learned the state improperly released him to federal custody. The Regional Office is recommending appeal. The U.S. Attorney's Office has not yet agreed to support our position.

QUARTERLY REPORT - ADMINISTRATIVE REMEDIES

OCTOBER THRU DECEMBER 1997

Administrative Remedy data is provided directly from the Key Indicator (KI/SSS) system. The first three of the attached reports show information on institution filings, regional appeals, and central office appeals aggregated for the Bureau as a whole (BOP - All Institutions). The remaining six reports display by region aggregate information in regional appeals filed by inmates in all institutions in that particular region.

Administrative Remedy data for Community Corrections is provided in Part II of this Quarterly Report.

Some observations about the data in the attached reports are as follows.

- o The total number of filings for this quarter showed a increase at the institution level, the regional level, and the central office level. Institution filings went from 3,854 to 3,873, regional appeals from 2,228 to 2,289 and central office appeals from 962 to 1,033.
- o Grant rates for this quarter decreased at the institution level, regional office level, and the central office level. The grant rate at the institution level for this quarter was 14.8%, compared to 14.9% last quarter. The grant rate at the regional office level was 9.0%, compared to 9.7% the previous quarter. The grant rate at the central office level was .6%, compared to 1.1% the previous quarter.
- o Staff Complaints again surpassed UDC Actions as the highest category at the institution level but slightly decreased from the previous quarter (16.2% or 623 of the 3,854 filed compared to 15.5% or 600 of the 3,873 filed this quarter).
- o UDC Actions was the second highest category at the institution level. UDC Actions made up 14.7%, or 571 of the 3,854 requests filed. Last quarter, UDC Actions also ranked as the second highest category at 14.6% or 563 of the 3,854 requests filed.

- o Other categories in the top ten at the institution level were: Medical (11.5%), Institution Operations (7.3%), Classification (7.3%), Legal (5.4%), Institution Programs (5.1%), Transfer (4.9%), Work Assignments (4.6%), and Jail Time (3.7%). The categories in the top ten remained fairly constant. However, Special Housing complaints, which had ranked in the top ten for most of 1996, did not appear in the top ten ranking again this quarter. Community Programs, which had appeared in the top ten for the last quarter of 1996 and the first quarter of 1997, due to inmates being denied early release eligibility based on ineligibility for community programs, did not make the top ten for the third consecutive quarter.
- o The highest number of regional appeals (546) was filed in the North Central Region, which has the fifth lowest number of inmates (14,949). The lowest number of appeals (273) was filed in the Western Region, which has the lowest number of inmates (12,721). The Mid-Atlantic Region had the second highest number of appeals filed (441), with the fourth lowest number of inmates (16,938). Last quarter, the Mid-Atlantic Region had the highest number of appeals. That was the first time a region had surpassed the North Central Region, which has had the highest number of appeals since January 1995.
- o The highest percentage of grants at the regional office level was in the Northeast Region (12.4% or 46). Thirty of the 46 grants were in the DHO Appeals and UDC Actions categories. The second highest percentage of grants was in the Western Region (12.1% or 32). Nineteen of the 32 grants were in the DHO Appeals and UDC Actions categories. The lowest number of grants (26 or 4.6%) was in the North Central Region, which conversely has the highest number of appeals.
- o At the central office level, filings for DHO appeals was the highest category (19.2% or 198). This is a decrease from last quarter (22.5% or 216).
- o For central office appeals, Staff Complaints was the second highest category (10.3%, or 106). The remaining categories in the top five were: Jail Time (9.7% or 100), Medical (8.0% or 83), and Classification (7.7% or 80).
- o At the central office level, the response time was 25.65 days, compared to 31.05 days the previous quarter. At the regional office level, the response time was 26.76 days. At the institution level, the response time was 16.22 days.

Date of request: 01/12/98:14.20 Summary Period: 22Sep97 thru 21Dec97

Number of Months Found: 3



ADMINISTRATIVE REMEDIES TRACKING DATA INSTITUTION FILINGS FOR: BOP ALL INSTITUTIONS

Institution Security Level: Region: BOP

Number of Inmates in Population: 101769.61 (average daily over time span)

Filed During Period: 3873 Rate Filed Per 100 Inmates: 3.81
Answered During Period: 3863 Pending at End of Period: 1145
Answered On Time: 3583 (92.8%) Overdue: 320

Average Time for Response: 16.22 days

		F	REMEDI	ES INITI		* REMEDIES RESOLVED						
SUBJECT BREAKDOWN	Pe	nmber & ercent ibmitted	Pe	umber & ercent ejected	Pe	umber & ercent iled	•	* Nu * Pe	mber & ercent	Number & Percent Granted		
Classificatn Non-mail Com Comm Prgms Staff Control Unit DHO Appeals Extn/Rec Operatn Program Legal Mail Srch/Restrnt Spec Housing Transfer UDC Actions Visiting Work Assign	341 29 146 792 58 71 84 354 238 270 102 26 207 251 756 228	6.0888888888888888888888888888888888888	59 55 15 192 18 13 70 40 61 15 8 70 184 19 51	501703116351065714 1703116351065714	282 24 131 600 5 16 53 71 284 198 209 87 18 137 191 571 571	7.64888888888888888888888888888888888888	*****	277 26 118 627 56 76 273 190 202 81 131 191 584 176	7.28 0.128 0.128 0.1921 10.134 0.1921 15.176 15.176 15.176	37 3 14 69 0 3 6 18 61 21 38 9 2 19 23 92 21	13.48 11.598 11.008 25.788 10.08 25.788 11.18.18 11.558 11.558 11.558 11.9	
Dental Care Forced Med Medical Disability Mental Hlth Jail Time Records Sentence Com	29 1 531 19 22 165 53 90	0.6% 0.0% 10.7% 0.4% 3.3% 1.1%	4 0 84 2 5 20 13 20	0.4% 0.08% 0.25% 0.59% 1.29%	25 1 447 17 17 145 40 70	0.6% 0.0% 11.5% 0.4% 3.7% 1.0%	* * * * * * * * *	26 1 442 18 17 149 40 65	0.7% 0.0% 11.4% 0.5% 0.4% 3.9% 1.0%	100 4 2 9 4 2	23.18 100.08 22.68 22.28 11.88 6.08 10.08 3.18	
TOTALS: % of Submitte % of Answered	d:	100.0% 100.0%	1071	100.0% 21.7%	3873	100.0% 78.3%	* *	3863	100.0%	573	N/A 14.8%	
Reason for Re Untimely Informal chments S 1/12	resol		138(401(0(COF-0	12.9%) 37.4%) 0.0%)	Re	rong lev e-submit cher page	-	1 of 3	ı	46 (372 (313 (4.3%) 34.7%) 29.2%)	

Date of request: 01/12/98:14.20 Summary Period: 22Sep97 thru 21Dec97

Number of Months Found: 3

ADMINISTRATIVE REMEDIES TRACKING DATA REGIONAL OFFICE APPEALS FOR: BOP ALL INSTITUTIONS

Institution Security Level: Region: BOP

Number of Inmates in Population: 101769.61 (average daily over time span)

Filed During Period: 2289 Rate Filed Per 100 Inmates: 2.25
Answered During Period: 2264 Pending at End of Period: 725
Answered On Time: 2172(95.9%) Overdue: 21

Average Time for Response: 26.76 days

		F	REMEDI	ES INITI	*		REMEDIE	S RESC	LVED		
SUBJECT BREAKDOWN	Pe	umber & ercent ubmitted	P	umber & ercent ejected	P	umber & ercent iled	* * *	Nı Pe Ar	imber & ercent iswered	Number & Percent Granted	
Classificatn Non-mail Com Comm Prgms Staff Control Unit DHO Appeals Final Annual Operatn Program Legal Mail Srch/Restrnt Spec Housing Transfer UDC Actions Visiting Work Assign	227 9 79 406 4 1034 28 130 122 117 39 69 168 254 37 85	6.34% 02.31% 12.12% 12.12% 0.12% 0.12% 0.12% 0.12% 1.12% 0.00% 0.0	57 28 184 1301 301 47 38 29 34 12 57 86 17 31	502809003231025813	170 51 222 3 733 24 21 92 93 83 27 111 168 20 54	2902104431024702 32903	*	166 7 55 212 677 26 20 80 97 80 30 43 122 178 20 53	702909195353394993 702909103431015702	16 1 11 0 78 1 0 2 6 5 0 0 2 3 49 0 5	9.68 14.88 1.88 5.08 11.88 0.52 6.00 4.55 0.07 2.58 0.07 2.58 0.07 2.58 0.08 2.58 0.09 2.58 0.09 2.59 0.09 0.09 0.09 0.09 0.09 0.09 0.09 0
Dental Care Forced Med Medical Disability Mental Hlth Jail Time Records Sentence Com	6 0 222 11 6 133 31 57	0.28 0.08 6.78 0.38 0.28 4.08 0.98	1 0 57 2 1 26 10	0.1% 0.0% 5.6% 0.2% 0.1% 2.5% 1.0%	5 0 165 9 5 107 21 43	0.08 7.28 0.48 0.28 4.78 0.98	* * * * * * * * *	7 0 156 10 4 121 48 45	0.3% 0.0% 6.9% 0.4% 0.2% 5.3% 2.1%	2 0 7 1 0 11 1 2	28.6% 0.0% 4.5% 10.0% 0.0% 9.1% 2.1% 4.4%
TOTALS: % of Submitted % of Answered		100.0% 100.0%	1022	100.0%	2289	100.0% 69.1%		2264	100.0%	204	N/A 9.0%
Reason for Regulation of Regulation Research Reason for Regulation	resol		76 (62 (73 (COF-0	7.4%) 6.1%) 7.1%)	Re	cong lev e-submit cher page		of 1	L	93 (434 (276 (9.1%) 42.5%) 27.0%)

Date of request: 01/12/98:14.20 Summary Period: 22Sep97 thru 21Dec97

Number of Months Found: 3

ADMINISTRATIVE REMEDIES TRACKING DATA CENTRAL OFFICE APPEALS FOR: BOP ALL INSTITUTIONS

Institution Security Level: Region: BOP

Number of Inmates in Population: 101769.61 (average daily over time span)

Filed During Period: 1033 Rate Filed Per 100 Inmates: 1.02
Answered During Period: 1071 Pending at End of Period: 252
Answered On Time: 1023(95.5%) Overdue: 7

Average Time for Response: 25.65 days

		R	EMEDII	es initi		* REMEDIES RESOLVED					
SUBJECT BREAKDOWN	Pe	nmber & ercent ibmitted	Pe	umber & ercent ejected	Pe	mber & ercent lled	7 7	Nu Pe	mber & ercent	Рe	mber & rcent anted
Classificatn Non-mail Com Comm Prgms Staff Control Unit DHO Appeals Batn/Rec Operatn Program Legal Mail Srch/Restrnt Spec Housing Transfer UDC Actions Visiting Work Assign	125 34 178 350 21 13 70 74 81 26 10 27 99 108 45	7.68 02.1928 10.1928 10.1928 10.1928 10.1928 10.1928 10.66	45 1 10 72 1 152 8 0 23 26 32 11 2 10 39 47 3	701	80 3 24 106 2 198 13 47 48 49 15 8 17 60 61 7		* * * * * * * * * * * * * * * *	85 33 109 2 180 14 22 46 49 52 14 5 15 59 69 8	7.31.22.83.13.69.35.45.4.7.8 10.6	0 0 0 0 0 0 0 0 0 0 0 0	이 이 이 이 이 이 이 이 이 이 이 이 이 이 이 이 이 이 이
Dental Care Forced Med Medical Disability Mental Hlth Jail Time Records Sentence Com	4 0 124 4 4 140 47 37	0.28 0.08 7.68 0.28 0.28 8.58 2.38	1 0 41 2 0 40 10	0.2% 0.0% 6.8% 0.0% 0.6% 1.5%	3 0 83 2 4 100 37 28	0.0% 8.0% 0.2%	* * * * * * * *	3 0 93 5 3 103 35 34	0.3% 0.0% 8.7% 0.5% 0.3% 9.6% 3.2%	0 0 1 1 0 0 0 3	0.0% 0.0% 1.1% 20.0% 0.0% 0.0% 0.0% 8.8%
TOTALS: % of Submitte % of Answered	d:	100.0% 100.0%	605	100.0% 36.9%	1033	100.0%		1071	100.0%	6	N/A 0.6%
Reason for Re Untimely informal achments 3S 1/12	resol		1(119(26.1%) 0.2%) 19.7%)	Re	rong lev e-submit her page	•	l of :	1 .		14.9%) 51.4%) 17.0%)

Date of request: 01/12/98:14.21 Summary Period: 22Sep97 thru 21Dec97 Number of Months Found: 3



ADMINISTRATIVE REMEDIES TRACKING DATA REGIONAL OFFICE APPEALS FOR:

MID ATLANTIC REGION

Institution Security Level:

Region: MXR

Number of Inmates in Population: 16937.98 (average daily over time span)

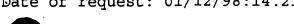
Filed During Period: Answered During Period: Answered On Time: Average Time for Response:

441 401 Rate Filed Per 100 Inmates: 2.6 Pending at End of Period: 156

378 (94.3%) Overdue: 22.41 days

·		RI	EMEDII	ES INITIA	TED		* REMEDIES RESOLVED				
SUBJECT BREAKDOWN	Per	ber & cent mitted	Pe	umber & ercent ejected	P€	mber & ercent led	* * *	Pe	mber & ercent uswered	Pe	mber & rcent anted
Classificatn Non-mail Com Comm Prgms Staff Control Unit DHO Appeals Eduatn/Rec H Operatn Program Legal Mail Srch/Restrnt Spec Housing Transfer UDC Actions Visiting Work Assign	0	704.9888888888888888888888888888888888888	17 0 13 43 0 45 2 1 9 9 7 3 0 8 27 22 6 14	6.0%%%%%%%%%%%%%%%%%%%%%%%%%%%%%%%%%%%%	36 0 17 47 0 83 6 3 18 31 18 29 46 8 20	0.0988888888888888888888888888888888888	*****	34 16 34 0 60 4 3 16 22 23 1 5 49 7 13	8.28 5.28 6.05 8.05 10.70 10.57 10.57 10.22 10.22 11.3 11.3	1 0 1 0 6 0 0 0 0 0 1 0 14 0	2.98 0.398 2.008 2.008 0.008 0.008 0.008 0.008 0.008 0.008 0.008 20.068 7.7
Dental Care Forced Med Medical Disability Mental Hlth Jail Time Records Sentence Com	2 0 62 3 1 18 9	0.3% 0.0% 8.9% 0.1% 0.1% 2.6%	1 0 19 0 0 5 4 3	0.4% 0.0% 7.4% 0.0% 1.9% 1.6%	1 0 43 3 1 13 5 3	0.0% 9.8% 0.7% 0.2% 2.9% 1.1%	* * * * * * * * * * * * * * * * * * * *	1 0 40 3 0 11 28 4	0.2% 0.0% 10.0% 0.7% 0.0% 2.7% 7.0%	0 0 1 0 0 1 1	0.0% 0.0% 2.5% 0.0% 0.0% 9.1% 3.6% 0.0%
TOTALS: % of Submitted % of Answered:	1: 1	00.0% 00.0%	258	100.0% 36.9%	441	100.0% 63.1%	* * *	401	100.0%	30	N/A 7.5%
Reason for Rej Untimely National reschaets Chments S 1/12/	esolut		8 (0 (23 (OF-0	3.1%) 0.0%) 8.9%)	Re	ong lev -submit her page		of 1			5.0%) 46.1%) 12.4%)

Date of request: 01/12/98:14.21 Summary Period: 22Sep97 thru 21Dec97



Number of Months Found: 3



ADMINISTRATIVE REMEDIES TRACKING DATA REGIONAL OFFICE APPEALS FOR: NORTHEAST REGION

Institution Security Level:

Region: NER

Number of Inmates in Population: 18913.583 (average daily over time span)

Filed During Period: Answered During Period: Answered On Time:

368 371 371 (100.0%)

Rate Filed Per 100 Inmates: 1.95 Pending at End of Period: 120

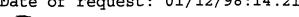
1

Overdue:

Average Time for Response: 26.95 days

REMEDIES INITIATED									REMEDIES	RESO	LVED
SUBJECT BREAKDOWN	Pe	umber & ercent ubmitted	P	umber & ercent ejected	Pe	mber & ercent led	* * * * *	Pe	mber & rcent swered	Pe	mber & rcent anted
Classificatn Non-mail Com Comm Prgms Staff Control Unit DHO Appeals Educatn/Rec F Operatn Program Legal Mail Srch/Restrnt Spec Housing Transfer UDC Actions Visiting Work Assign	25 28 44 1 217 6 7 31 10 8 6 2 18 24 40 4 15	4.45 6.45 1.12 1.12 1.37 1.1.43 1.47 1.1.43 1.47 1.43 1.47 1.43 1.47 1.43 1.47 1.43 1.47 1.43 1.43 1.43 1.43 1.43 1.43 1.43 1.43	5 0 1 19 0 75 0 1 8 3 2 2 1 6 8 17 5	2.068 0.68 10.68 10.68 43.08 4.78 11.28 11.65 11.65 11.69 11.69 11.69 11.69 11.69 11.69 11.69 11.69 11.69	20 2 7 25 1 142 6 6 23 7 6 4 1 12 16 23 3 10	0.5888888888888888888888888888888888888	<u></u>	15 0 8 28 0 138 5 17 12 7 0 13 19 28 5	4027023 114311035713 14311035713	5 0 0 2 0 19 0 0 0 0 1 3 0 0 0	33.3% 0.0% 0.0% 7.1% 0.0% 0.0% 0.0% 0.0% 0.0% 0.0% 0.0% 0
Dental Care Forced Med Medical Disability Mental Hlth Jail Time Records Sentence Com	1 0 37 2 0 17 4 11	0.2% 0.0% 6.9% 0.4% 0.0% 3.1% 0.7%	0 9 1 0 2 1 5	0.0% 0.0% 5.2% 0.6% 1.2% 0.6%	1 0 28 1 0 15 3 6	0.08 7.68 0.38 0.08 4.18 0.88	* * * * * * * * * *	1 0 23 0 0 20 3 4	0.3% 0.0% 6.2% 0.0% 0.0% 5.4% 0.8%	0 0 0 0 0 3 0	0.0% 0.0% 0.0% 0.0% 0.0% 15.0% 0.0%
TOTALS: % of Submitted % of Answered	d:	100.0% 100.0%	172	100.0% 31.9%	368	100.0%		371	100.0%	46	N/A 12.4%
Reason for Regulation Vintimely Nonformal thments () 1/12/	resol		17(0(6(9.9%) 0.0%) 3.5%)	Re	ong leve -submit her page		of 1			2.9%) 54.1%) 28.5%)

Date of request: 01/12/98:14.21 Summary Period: 22Sep97 thru 21Dec97



Number of Months Found: 3



ADMINISTRATIVE REMEDIES TRACKING DATA REGIONAL OFFICE APPEALS FOR: NORTH CENTRAL REGION

Institution Security Level: Region: NCR

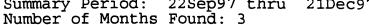
Number of Inmates in Population: 14949.088 (average daily over time span)

Filed During Period: Answered During Period: Rate Filed Per 100 Inmates: Pending at End of Period: 546 3.65 562 159 Answered On Time: 531(94.5%) Overdue: 2

Average Time for Response: 30.67 days

3				-						
]	REMEDI	ES INITI	ATED		k k	REMEDIES	RESC	DLVED
SUBJECT BREAKDOWN	Pe	umber & ercent ubmitted	P	umber & ercent ejected	Pe	mber & sercent	* Nu * Pe	mber & ercent iswered	₽e	umber & ercent ranted
Classificatn Non-mail Com Comm Prgms Staff Control Unit DHO Appeals Enth/Rec Poperatn Program Legal Mail Srch/Restrnt Spec Housing Transfer UDC Actions Visiting Work Assign	56 99 22 261 7 11 23 39 29 13 4 20 42 46 10 8	70.2888888888888888888888888888888888888	18 2 1 50 80 0 3 4 6 8 4 0 3 11 13 4	7.7% 0.4% 0.4%% 21.4%% 0.2%%% 34.2%%%%%%%%%%%%%%%%%%%%%%%%%%%%%%%%%%%%	38 4 8 49 2 181 7 8 19 33 21 9 4 17 31 33 6 4	************* 7 0 1 5 6 8 8 8 8 8 8 8 8 8 8 8 8 8 8 8 8 8 8	44 12 53 1 159 8 7 22 37 19 12 5 36 37 5	70.142888888888888888888888888888888888888	4 1 0 1 0 13 0 0 1 1 0 0 0 1 0 1 0 1 1	9.10098888888888888888888888888888888888
Dental Care Forced Med Medical Disability Mental Hlth Jail Time Records Sentence Com	1 0 50 2 3 19 8 12	0.1% 0.0% 6.4% 0.3% 0.4% 2.4% 1.0%	0 0 11 1 0 4 3 4	0.0% 0.0% 4.7% 0.4% 0.0% 1.7% 1.3%	1 0 39 1 3 15 5	0.28 * 0.08 * 7.18 * 0.28 * 0.58 * 0.58 * 1.58 *	1 0 42 1 3 18 8	0.2% 0.0% 7.5% 0.2% 0.5% 3.2% 1.4%	0 0 0 0 0 1 0	0.0% 0.0% 0.0% 0.0% 0.0% 5.6% 0.0%
TOTALS: % of Submitted	780 1:	100.0% 100.0%	234	100.0% 30.0%	546	100.0% * 70.0% *	562	100.0%	26	N/A
% of Answered		-				*		100.0%		4.6%
Reason for Regulation Information Character St. 1/12/	resol		30 (55 (20 (COF-0	12.8%) 23.5%) 8.5%)	Re	cong level e-submit ther page: 1	l of 3	L	27 (82 (35 (35.0%)

Date of request: 01/12/98:14.21 Summary Period: 22Sep97 thru 21Dec97





Institution Security Level:

Region: SER

Number of Inmates in Population: 18654.517 (average daily over time span)

Filed During Period: Answered During Period: 339

Rate Filed Per 100 Inmates: 1.82 Pending at End of Period:

Answered On Time:

320 291(90.9%)

121 Overdue: . 10

Average Time for Response: 27.99 days

		R	EMEDII	*		REMEDIES	RESC	DLVED			
SUBJECT BREAKDOWN	Pe	umber & ercent ubmitted	Pe	umber & ercent ejected	Pe	umber & ercent iled	* * *	₽€	umber & ercent uswered	Pe	nmber & ercent canted
Classificatn Non-mail Com Comm Prgms Staff Control Unit DHO Appeals E atn/Rec I Operatn Program Legal Mail Srch/Restrnt Spec Housing Transfer UDC Actions Visiting Work Assign	27 0 9 34 0 196 4 1 16 6 19 0 7 8 40 0 8	6.3% 0.1% 0.1% 2.0% 8.0% 45.9% 4.4% 0.0% 1.9% 1.99 1.90 1.90 1.90 1.90	2 0 3 13 0 43 2 0 3 1 4 0 0 4 0 5 0	2.3% 0.0% 3.4%% 48.9% 2.3% 0.0% 4.5%% 0.0%% 0.5%% 0.0%% 1.1%% 0.0%% 0.1%%	25 0 6 21 0 153 2 1 13 5 15 0 0 3 8 35 7	60.18 45.63888888888888888888888888888888888888		17 0 4 25 0 138 5 1 10 6 7 1 0 4 8 35 0 7	5.38 0.38 1.88 1.68 1.68 1.28 1.28 1.38 1.28 1.38 1.28 1.38 1.28 1.38 1.28 1.38 1.28 1.38 1.28 1.38 1.28 1.38 1.28 1.38 1.28 1.28 1.28 1.28 1.28 1.28 1.28 1.2	2 0 0 3 0 7 1 0 1 0 0 0 0 13 0 0	11.8% 0.0% 0.0% 12.0% 0.0% 5.1% 20.0% 0.0% 10.0% 0.0% 0.0% 0.0% 0.0% 0.0%
Dental Care Forced Med Medical Disability Mental Hlth Jail Time Records Sentence Com	1 0 22 2 0 13 0 14	0.2% 0.0% 5.2% 0.5% 0.0% 3.0% 0.0%	0 0 5 0 0 2 0	0.0% 0.0% 5.7% 0.0% 0.0% 2.3% 0.0%	1 0 17 2 0 11 0	0.0% 5.0% 0.6% 0.0% 3.2% 0.0%	* * * * * * * * * * * * * * * * * * *	1 0 21 3 0 12 0 15	0.3% 0.0% 6.6% 0.9% 0.0% 3.7% 0.0%	1 0 2 1 0 1 0 2	100.0% 0.0% 9.5% 33.3% 0.0% 8.3% 0.0% 13.3%
TOTALS: % of Submitted % of Answered	d:	100.0% 100.0%	88	100.0% 20.6%	339	100.0%	*	320	100.0%	35	N/A 10.9%
Reason for Regulation Intimely Informal Chments S 1/12	resol	•	0 (0 (4 (COF-0	0.0%) 0.0%) 4.5%)	Re	cong leve e-submit cher page		of 1	L		35.2%) 56.8%) 46.6%)

Date of request: 01/12/98:14.21 Summary Period: 22Sep97 thru 21Dec97 Number of Months Found: 3



ADMINISTRATIVE REMEDIES TRACKING DATA REGIONAL OFFICE APPEALS FOR: SOUTH CENTRAL REGION

Institution Security Level:

Region: SCR

Number of Inmates in Population: 19593.398 (average daily over time span)

Filed During Period: 322
Answered During Period: 346
Answered On Time: 339(98.0
Average Time for Response: 32.76 days Rate Filed Per 100 Inmates: Pending at End of Period: 109 339(98.0%) Overdue: 0

	R	EMEDIES INITI		* REMEDIES RESOLVED				
SUBJECT BREAKDOWN	Number & Percent Submitted	Number & Percent Rejected	Number & Percent	* Number & * Percent * Answered	Number & Percent Granted			
Classificatn Non-mail Com Comm Prgms Staff Control Unit DHO Appeals Exatn/Rec H Operatn Program Legal Mail Srch/Restrnt Spec Housing Transfer UDC Actions Visiting Work Assign	36 1 0.28 13 2.88 60 12.28 2 0.28 123 2 0.48 19 3.3 19 3.3 19 3.3 10 0.46 10 0	10 6.8% 0 0.0% 7 4.7% 24 16.2% 1 0.7% 28 18.9% 0 0.0% 1 0.7% 8 5.4% 6 4.1% 8 5.4% 1 0.0% 1 0.7% 8 5.4% 1 1.5% 3 1.5% 3 2.0%	26 8.1% * 1 0.3% * 1.9% * 36 11.2% * 0 0.0% * 95 29.5% * 2 0.6% * 10 3.1% * 13 4.0% * 13 4.0% * 2 0.6% * 1 0.3% * 2 0.6% * 2 0.6% * 1 0.3% * 2 1.2% * 2 0.6% * 1 0.3% * 2 1.2% *	29 8.4% 2 0.6% 6 1.7% 34 9.8% 0 0.0% 107 30.9% 2 0.6% 10 2.9% 15 4.3% 6 1.7% 6 1.2% 0 0.6% 30 8.7% 2 0.6% 30 8.7% 2 0.6% 1.7%	1 3.4% 0 0.0% 0 0.0% 1 2.9% 0 0.0% 19 17.8% 0 0.0% 0 0.0%			
Dental Care Forced Med Medical Disability Mental Hlth Jail Time Records Sentence Com	0 0.0% 0 0.0% 32 6.8% 0 0.0% 2 0.4% 32 6.8% 7 1.5% 12 2.6%	0 0.0% 0 0.0% 10 6.8% 0 0.0% 1 0.7% 6 4.1% 1 0.7%	0 0.0% * 0 0.0% * 22 6.8% * 0 0.0% * 1 0.3% * 26 8.1% * 6 1.9% * 11 3.4% *	1 0.3% 0 0.0% 20 5.8% 0 0.0% 1 0.3% 31 9.0% 6 1.7% 12 3.5%	0 0.0% 0 0.0% 3 15.0% 0 0.0% 0 0.0% 3 9.7% 0 0.0%			
TOTALS: % of Submitte % of Answered		148 100.0% 31.5%	322 100.0% * 68.5% *	346 100.0% 100.0%	35 N/A 10.1%			
chments	jection: resolution /1998 14:21 (7(4.7%) 6(4.1%) 13(8.8%) COF-0	Wrong level Re-submit Other page:	1 of 1	9(6.1%) 71(48.0%) 78(52.7%)			

Date of request: 01/12/98:14.21 Summary Period: 22Sep97 thru 21Dec97

Number of Months Found: 3



Institution Security Level:

Region: WXR

Number of Inmates in Population: 12721.042 (average daily over time span)

Filed During Period:
Answered During Period:

273 264 Rate Filed Per 100 Inmates: 2.15 Pending at End of Period: 60

Answered Duffing Period. 264
Answered On Time: 262(99.2%)

Pending at End of Period: 60 Overdue: 1

Average Time for Response: 15.37 days

	1	REMEDIES INITI	*	KEMEDIES KESOLVED				
SUBJECT BREAKDOWN	Number & Percent Submitted	Number & Percent Rejected	Number & Percent Filed	^ * * *	Number & Percent Answered	Number & Percent Granted		
Classificatn Non-mail Com Comm Prgms Staff Control Unit DHO Appeals Entn/Rec Operatn Program Legal Mail Srch/Restrnt Spec Housing Transfer UDC Actions Visiting Work Assign	30 7.6% 0 0.0% 10 2.5% 79 20.0% 0 0.0% 109 27.6% 1 0.3% 4 1.0% 15 3.8% 20 5.1% 10 2.5% 0 0.0% 6 1.5% 7 1.8% 20 5.1% 20 5.1% 3.3%	5 4.1% 0 0.0% 3 2.5% 35 28.7% 0 0.0% 30 24.6% 0 0.8% 4 9.8% 4 3.3% 5 4.1% 0 0.0% 1 0.8% 4 0.0% 5 4.1% 0 0.0% 3 2.5% 1 0.8% 4 3.3% 1 0.0% 3 2.5% 1 0.8% 3 3.3% 4 3.3% 1 0.0% 3 3.3% 1 0.0% 3 3 3 3 3 3 3 3 3 3 3 3 3 3 3 3 3 3 3	25 0 .0% * * 0.6% * * 2.6% * * 16.1% * * 16.1% * * 10.0% * * 10.0% * * 10.1%		27 10.2% 0 0.0% 9 3.4% 38 14.4% 0 0.0% 75 28.4% 1.5% 1.9%	3 11.1% 0 0.0% 0 0.0% 3 7.9% 0 0.0% 14 18.7% 0 0.0% 0 0.0% 0 0.0% 0 0.0% 0 0.0% 0 0.0% 0 0.0% 0 0.0% 0 0.0% 2 22.2%		
Dental Care Forced Med Medical Disability Mental Hlth Jail Time Records Sentence Com	1 0.3% 0 0.0% 19 4.8% 2 0.5% 0 0.0% 34 8.6% 3 0.8% 2 0.5%	0 0.0% 0 0.0% 3 2.5% 0 0.0% 0 0.0% 7 5.7% 1 0.8% 1 0.8%	1 0.48 * 0 0.08 * 16 5.98 * 2 0.78 * 0 0.08 * 27 9.98 * 2 0.78 * 1 0.48 *		2 0.8% 0 0.0% 10 3.8% 3 1.1% 0 0.0% 29 11.0% 3 1.1% 2 0.8%	1 50.0% 0 0.0% 1 10.0% 0 0.0% 0 0.0% 2 6.9% 0 0.0%		
TOTALS: % of Submitte % of Answered		122 100.0% 30.9%	273 100.0% * 69.1% *	2	64 100.0% 100.0%	32 N/A 12.1%		
chments	jection: resolution /1998 14:21	14(11.5%) 1(0.8%) 7(5.7%) COF-0	Wrong leve Re-submit Other page:		f 1	8(6.6%) 19(15.6%) 41(33.6%)		

PART II

QUARTERLY REPORT - ADMINISTRATIVE REMEDIES FOR COMMUNITY CORRECTIONS

No significant trends noted.

Summary Period: 22Sep97 thru Date of request: 01/12/98:14.46 21Dec97

Number of Months Found: 3

COMMUNITY CORRECTIONS ADMINISTRATIVE REMEDIES TRACKING DATA CCM FILINGS FOR:

All Community Corrections

Number of Inmates in Population: 11383.844 (average daily over time span) Region:

Filed During Period: Answered During Period: 29 Rate Filed Per 100 Inmates: 0.25 23 Pending at End of Period: 82 22(95.7) 10 52 days Answered On Time:
Average Time for Response: Overdue: 76

Average Time f	for Response:	10.52 days			
	REMI	EDIES INITIAT	TED *	REMEDIES	RESOLVED
SUBJECT BREAKDOWN	Number & Percent Submitted	Number & Percent Rejected	Number & * Percent * Filed *	Number & Percent Answered	Number & Percent Granted
Classificatn Non-mail Com Comm Prgms Staff Control Unit CCM/Major Enath/Rec Operatn Program Legal Mail Srch/Restrnt Spec Housing Transfer CDC/Minor Visiting Work Assign	0 0.0% 0 0.0% 0 0.0% 20 58.8% 2 5.0% 3 8.8% 0 0.0% 3 8.8% 0 0.0% 0 0.0% 0 0.0% 0 0.0% 0 0.0% 0 0.0% 0 0.0% 0 0.0% 0 0.0% 0 0.0% 0 0.0%	0 0.0% 0 0.0% 2 40.0% 1 20.0% 0 0.0% 0 0.0% 0 0.0% 0 0.0% 0 0.0% 0 0.0% 0 0.0% 0 0.0% 0 0.0% 0 0.0% 0 0.0% 0 0.0% 0 0.0% 0 0.0% 0 0.0% 0 0.0% 0 0.0% 0 0.0%	0 0.0% * 0 0.0% * 18 62.1% * 1 3.4% * 0 0.0% * 1 3.4% * 0 0.0% * 1 3.4% * 0 0.0% * 0 0.0% * 0 0.0% * 0 0.0% * 0 0.0% * 0 0.0% * 0 0.0% * 0 0.0% * 0 0.0% * 0 0.0% * 0 0.0% *	0 0.0% 0 0.0% 13 56.5% 1 4.3% 0 0.0% 1 4.3% 0 0.0% 1 4.3% 0 0.0% 0 0.0% 0 0.0% 0 0.0% 0 0.0% 0 0.0% 0 0.0% 0 0.0% 0 0.0% 0 0.0% 0 0.0%	0 0.0% 0 0.0% 3 23.1% 0 0.0% 0 0.0% 0 0.0% 0 0.0% 0 0.0% 0 0.0% 1 100.0% 0 0.0% 0 0 0.0% 0 0.0% 0 0.0% 0 0.0% 0 0.0% 0 0.0% 0 0.0% 0 0.0% 0
Dental Care Forced Med Medical Disability Mental Hlth Jail Time Records Sentence Com	0 0.0% 0 0.0% 0 0.0% 0 0.0% 0 0.0% 2 5.9% 0 0.0%	0 0.0% 0 0.0% 0 0.0% 0 0.0% 0 0.0% 0 0.0%	0 0.0% * 0 0.0% * 0 0.0% * 0 0.0% * 0 0.0% * 2 6.9% * 2 6.9% *	0 0.0% 0 0.0% 0 0.0% 0 0.0% 0 0.0% 2 8.7% 0 0.0% 0 0.0%	0 0.0% 0 0.0% 0 0.0% 0 0.0% 0 0.0% 0 0.0% 0 0.0%
TOTALS: % of Submitted % of Answered:		5 100.0% 14.7%	29 100.0% * 85.3% * *	23 100.0% 100.0%	5 N/A 21.7%
chments	resolution	1 (20.0) 0 (0.0) 0 (0.0)	Wrong level Re-submit Other page: 1	of 1	0 (0.0) 0 (0.0) 0 (0.0)

Date of request: 01/12/98:14.37 Summary Period: 22Sep97 thru 21Dec97 Number of Months Found: 3



COMMUNITY CORRECTIONS ADMINISTRATIVE REMEDIES TRACKING DATA REGIONAL OFFICE APPEALS FOR:

All Community Corrections

Number of Inmates in Population: 11383.844 (average daily over time span) Region:

Filed During Period: 40 Rate Filed Per 100 Inmates: 0.35
Answered During Period: 38 Pending at End of Period: 9
Answered On Time: 37(97.4) Overdue: 0

Average Time for Response: 26.49 days

		REMEDIES INITIATED							* REMEDIES RESOLVED				
SUBJECT BREAKDOWN	Numbe Perce Submi	ent	Pe	mber & rcent jected		Pe	mber & rcent led	:	^ * * *	Pe	nmber & ercent nswered	₽e	mber & ercent anted
Classificatn Non-mail Com Comm Prgms Staff Control Unit CCM/Major Educatn/Rec F Operatn Program I Mail Srch/Restrnt Spec Housing Transfer CDC/Minor Visiting Work Assign	0 0 0 0 0 0 0 0 0 0 0 0 0 0 0 0 0 0 0	0 % % % % % % % % % % % % % % % % % % %	0 0 2 5 0 8 0 0 1 0 2 1 0 0	0.0% 0.1% 9.1% 22.7% 36.4% 0.0% 4.5% 0.0% 4.5% 0.0% 4.5% 0.0%		0 0 3 0 0 3 3 0 0 1 0 0 0 0 0 0 0 0 0 0	0.0% 0.5% 0.5% 0.0% 0.5% 0.0% 2.5% 0.0% 0.0% 0.0% 0.0%	****		0 0 2 0 0 3 1 0 0 0 1 0 0 0 1 0 0 0 0	0.08 0.030 0.0000 0.000 000 0.000 0.000 0.000 0.000 0.000 0.000 0.000 0.000 0.000 0.000 0.	0 0 0 0 0 4 0 0 0 0 0 0 0 0	0.000000000000000000000000000000000000
Dental Care Forced Med Medical Disability Mental Hlth Jail Time Records Sentence Com	0 0 0 0 0 0 0 0 0 0	28 3.08 3.08 3.08 3.08 3.08 3.08	1 0 0 0 0 0	4.5% 0.0% 0.0% 0.0% 0.0% 0.0% 0.0%	•	1 0 0 0 0 0	2.5% 0.0% 0.0% 0.0% 0.0% 0.0% 0.0%	* * * * * * *		1 0 0 0 0 0 0	2.6% 0.0% 0.0% 0.0% 0.0% 0.0% 2.6%	1 0 0 0 0 0	100.0% 0.0% 0.0% 0.0% 0.0% 0.0% 0.0%
TOTALS: % of Submitted % of Answered:	62 100 : 100	. 0% . 0%	22	100.0% 35.5%		40	100.0% 64.5%	*		38	100.0%	5	N/A 13.2%
Reason for Rej Untimely No informal r Chments K 1/12/		on	2 (1 (0 (F-0	9.1) 4.5) 0.0)		Re	ong le -submi her pag	t	1 o:	f J	L	4 (8 (6 (18.2) 36.4) 27.3)

Date of request: 01/12/98:14.37 Summary Period: 22Sep97 thru Number of Months Found: 2

COMMUNITY CORRECTIONS ADMINISTRATIVE REMEDIES TRACKING DATA CENTRAL OFFICE APPEALS FOR:

All Community Corrections

Number of Inmates in Population: 17075.765 (average daily over time span) Region:

Filed During Period: Answered During Period: Answered On Time:

5

Rate Filed Per 100 Inmates: 0.03

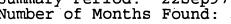
7(100.0)

Pending at End of Period: Overdue: 0

Average Time for Response: 18.00 days

	R	EMEDIES INITIA	red *	REMEDIES	S RESOLVED		
SUBJECT BREAKDOWN	Number & Percent Submitted	Number & Percent Rejected	Number & * Percent * Filed *	Number & Percent Answered	Number & Percent Granted		
Classificatn Non-mail Com Comm Prgms Staff Control Unit CCM/Major Educatn/Rec F Operatn Program Mail Srch/Restrnt Spec Housing Transfer CDC/Minor Visiting Work Assign	0 0.0% 0 0.0% 0 0.0% 17 81.0% 0 0.0% 1 4.8% 0 0.0% 0 0.0%	0 0.0% 0 0	0 0.0% * 0 0.0% * 0 0.0% * 0 0.0% * 0 0.0% * 1 20.0% * 0 0.0% * 0 0.0% * 0 0.0% * 0 0.0% * 0 0.0% * 0 0.0% * 0 0.0% * 0 0.0% * 0 0.0% * 0 0.0% * 0 0.0% * 0 0.0% *	0 0.0% 0 0.0% 0 0.0% 4 57.1% 0 0.0% 1 14.3% 0 0.0% 0 0.0% 0 0.0% 0 0.0% 0 0.0% 0 0.0% 1 14.3% 0 0.0% 1 14.3% 0 0.0%	0 0.0% % % % % % % % % % % % % % % % % %		
Dental Care Forced Med Medical Disability Mental Hlth Jail Time Records Sentence Com	0 0.0% 0 0.0% 0 0.0% 0 0.0% 1 4.8% 0 0.0% 0 0.0%	0 0.0% 0 0.0% 0 0.0% 0 0.0% 0 0.0% 1 6.2% 0 0.0%	0 0.0% * 0 0.0% * 0 0.0% * 0 0.0% * 0 0.0% * 0 0.0% *	0 0.0% 0 0.0% 0 0.0% 0 0.0% 0 0.0% 0 0.0% 0 0.0%	0 0.0% 0 0.0% 0 0.0% 0 0.0% 0 0.0% 0 0.0% 0 0.0%		
TOTALS: % of Submitted % of Answered:		16 100.0% 76.2%	5 100.0% * 23.8% *	7 100.0% 100.0%	0 N/A 0.0%		
Reason for Rej Untimely No informal r Chments S 1/12/		0(0.0) 0(0.0) 0(0.0) COF-0	Wrong level Re-submit Other page: 1	of 1	16(100.0) 0(0.0) 0(0.0)		


Summary Period: 22Sep97 thru 21Dec97 Number of Months Found: 3 Date of request: 01/12/98:14.33



Overdue:

1

0



CC: Mid-Atlantic Region

Number of Inmates in Population: 1572.2801 (average daily over time span)

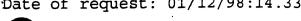
Region: MXR

***** * * Filed During Period:
Answered During Period:
Answered On Time: 3 Rate Filed Per 100 Inmates: 0.19 Pending at End of Period: 2

2(100.0) Average Time for Response: * days

	REM	EDIES INITIATE	* *	REMEDIES	RESOLVED
SUBJECT BREAKDOWN	Number & Percent Submitted	Number & Percent Rejected	Number & * Percent * Filed *	Number & Percent Answered	Number & Percent Granted
Classificatn Non-mail Com Comm Prgms Staff Control Unit CCM/Major Educatn/Rec F Operatn Program Al Mail Srch/Restrnt Spec Housing Transfer CDC/Minor Visiting Work Assign	0 0.0% 0 0.0% 0 0.0% 1 25.0% 0 0.0% 3 75.0% 0 0.0% 0 0.0% 0 0.0% 0 0.0% 0 0.0% 0 0.0% 0 0.0% 0 0.0% 0 0.0% 0 0.0% 0 0.0%	0 0.0% 0	0 0.0% * 0 0.0% * 0 0.0% * 0 0.0% * 0 0.0% * 0 0.0% * 0 0.0% * 0 0.0% * 0 0.0% * 0 0.0% * 0 0.0% * 0 0.0% * 0 0.0% * 0 0.0% * 0 0.0% * 0 0.0% * 0 0.0% * 0 0.0% * 0 0.0% *	0 0.0% 0 0.0%	0 0.0% 0 0.0%
Dental Care Forced Med Medical Disability Mental Hlth Jail Time Records Sentence Com	0 0.0% 0 0.0% 0 0.0% 0 0.0% 0 0.0% 0 0.0% 0 0.0%	0 0.0% 0 0.0% 0 0.0% 0 0.0% 0 0.0% 0 0.0% 0 0.0%	0 0.0% * 0 0.0% * 0 0.0% * 0 0.0% * 0 0.0% * 0 0.0% * 0 0.0% *	0 0.0% 0 0.0% 0 0.0% 0 0.0% 0 0.0% 0 0.0% 0 0.0%	0 0.0% 0 0.0% 0 0.0% 0 0.0% 0 0.0% 0 0.0%
TOTALS: % of Submitted: % of Answered:	4 100.0% 100.0%	1 100.0% 25.0%	3 100.0% * 75.0% * *	2 100.0% 100.0%	0 N/A 0.0%
Reason for Reject Untimely No informal res Chments S 1/12/19	*	0(0.0) 0(0.0) 0(0.0)	Wrong level Re-submit Other page: 1	of 1	0 (0.0) 0 (0.0) 0 (0.0)

Date of request: 01/12/98:14.33 Summary Period: 22Sep97 thru 21Dec97 Number of Months Found: 3





REGIONAL OFFICE APPEALS FOR:

CC: Northeast Region

Number of Inmates in Population: 873.8871 (average daily over time span)

Region: NER

2 Filed During Period: Rate Filed Per 100 Inmates: 0.23

Answered During Period: Pending at End of Period: 1 Answered On Time: 1(100.0) Overdue: 0

* days Average Time for Response:

J	REM	- EDIES INITIAT	TED *	REMEDIES	RESOLVED
SUBJECT BREAKDOWN	Number & Percent Submitted	Number & Percent Rejected	Number & * Percent * Filed *	Number & Percent Answered	Number & Percent Granted
Classificatn Non-mail Com Comm Prgms Staff Control Unit CCM/Major Educatn/Rec FOPERAT Operatn Program Mail Srch/Restrnt Spec Housing Transfer CDC/Minor Visiting Work Assign	0 0.0% 0 0.0%	0 0.0% 0	0 0.08 * 0 0.08 * 0 0.08 * 0 0.08 * 0 0.08 * 0 0.08 * 0 0.08 * 0 0.08 * 0 0.08 * 0 0.08 * 0 0.08 * 0 0.08 * 0 0.08 * 0 0.08 * 0 0.08 * 0 0.08 * 0 0.08 * 0 0.08 *	0 0.0% 0 0.0%	0 0.0% 0
Dental Care Forced Med Medical Disability Mental Hlth Jail Time Records Sentence Com TOTALS:	0 0.0% 0 0.0% 0 0.0% 0 0.0% 0 0.0% 0 0.0% 0 0.0%	0 0.0% 0 0.0% 0 0.0% 0 0.0% 0 0.0% 0 0.0% 0 0.0%	0 0.0% * 0 0.0% * 0 0.0% * 0 0.0% * 0 0.0% * 0 0.0% * 0 0.0% * 2 100.0% *	0 0.0% 0 0.0% 0 0.0% 0 0.0% 0 0.0% 0 0.0% 0 0.0% 1 100.0%	0 0.0% 0 0.0% 0 0.0% 0 0.0% 0 0.0% 0 0.0% 0 0.0%
% of Submitted: % of Answered: Reason for Reje Untimely No informal re chments S 1/12/1	ection:	50.0% 0(0.0) 0(0.0) 0(0.0) F-0	50.0% * * Wrong level Re-submit Other page: 1	100.0% of 1	0.0% 1(50.0) 1(50.0) 2(100.0)

Date of request: 01/12/98:14.33 Summary Period: 22Sep97 thru 21Dec97

Number of Months Found: 3



COMMUNITY CORRECTIONS

ADMINISTRATIVE REMEDIES TRACKING DATA REGIONAL OFFICE APPEALS FOR:

CC: Southeast Region

Number of Inmates in Population: 1137.7633 (average daily over time span)

Region: SER

Filed During Period: 10 Rate Filed Per 100 Inmates: 0.88
Answered During Period: 10 Pending at End of Period: 2
Answered On Time: 10(100.0) Overdue: 0

Average Time for Response: 23.78 days

		REM	MEDIE	S INITIA	TIATED				REMEDIES	RESC	RESOLVED	
SUBJECT BREAKDOWN	Perc	er & ent itted	Pe	mber & ercent ejected	Pe	mber & rcent led	* * * *	Pe	umber & ercent uswered	Pe	mber & rcent anted	
Classificatn Non-mail Com Comm Prgms Staff Control Unit CCM/Major Educatn/Rec F Operatn Program I Mail Srch/Restrnt Spec Housing Transfer CDC/Minor Visiting Work Assign	0 1 0 11 8 0 0 0 0 0 0 0	0.0 0.7 7.7 0.6 0.0 0.7 0.0 0.0 0.0 0.0 0.0 0.0 0.0 0.0	0 0 1 1 0 0 0 0 0 0 0 0	0.03 0.03 33.03 0.3 0.0 0.0 0.0 0.0 0.0	0 0 0 0 0 0 0 0 0 0 0 0 0 0	0.000 0.000	_* * * * * * * * * * * * * * * * * * *	000009000000000000	00000000000000000000000000000000000000	000000000000000000000000000000000000000	0.088888888888888888888888888888888888	
Dental Care Forced Med Medical Disability Mental Hlth Jail Time Records Sentence Com	0 0 0 0 0 0	0.0% 0.0% 0.0% 0.0% 0.0% 0.0%	0 0 0 0 0 0	0.0% 0.0% 0.0% 0.0% 0.0% 0.0%	0 0 0 0 0 0	0.08 0.08 0.08 0.08 0.08 0.08	* * * * * * * * * * * * * * * * * * *	0 0 0 0 0 0	0.0% 0.0% 0.0% 0.0% 0.0% 0.0%	0 0 0 0 0 0	0.0% 0.0% 0.0% 0.0% 0.0% 0.0%	
TOTALS: % of Submitted % of Answered:		0.0% 0.0%	3	100.0% 23.1%	10	100.0% 76.9%	* k k	10	100.0%	2	N/A 20.0%	
Reason for Rej Untimely No informal r Amachments K 1/12/	esoluti		0 (0 (0 (F-0	0.0) 0.0) 0.0)	Re	ong leve -submit her page:		of 1		2 (33.3) 66.7) 66.7)	

Date of request: 01/12/98:14.33 Summary Period: 22Sep97 thru 21Dec97 Number of Months Found: 3



COMMUNITY CORRECTIONS

ADMINISTRATIVE REMEDIES TRACKING DATA REGIONAL OFFICE APPEALS FOR:

CC: North Central Region

Number of Inmates in Population: 1051.2812 (average daily over time span)

Region: NCR * * *

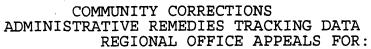
Rate Filed Per 100 Inmates: 0.67 Pending at End of Period: 7 Filed During Period: Answered During Period: 6 5(83.3) Answered On Time: Overdue:

0

Average Time for Response: 50.61 days

	REM	EDIES INITIAT	'ED *	REMEDIES	RESOLVED ·
SUBJECT BREAKDOWN	Number & Percent Submitted	Number & Percent Rejected	Number & * Percent * Filed *	Number & Percent Answered	Number & Percent Granted
Classificatn Non-mail Com Comm Prgms Staff Control Unit CCM/Major Educatn/Rec FOOperatn Program Mail Srch/Restrnt Spec Housing Transfer CDC/Minor Visiting Work Assign	0 0.0% 0 0.0% 0 0.0% 1 7.1% 0 0.0% 7 50.0% 0 0.0% 0 0.0% 2 14.3% 0 0.0% 0 0.0%	0 0.0% 0 0.0% 0 0.0% 1 14.3% 0 0.0% 3 42.9% 0 0.0% 0 0.0% 1 14.3% 0 0.0% 1 14.3% 0 0.0% 0 0.0% 1 14.3% 0 0.0% 0	0 0.0% * 0 0.0% * 0 0.0% * 0 0.0% * 0 0.0% * 0 0.0% * 0 0.0% * 1 14.3% * 0 0.0% * 1 14.3% * 0 0.0% * 1 14.3% * 0 0.0% * 1 14.3% * 0 0.0% * 0 0.0% * 0 0.0% *	0 0.0% 0 0.0% 0 0.0% 0 0.0% 0 0.0% 0 0.0% 0 0.0% 1 16.7% 0 0.0% 1 16.7% 0 0.0% 0 0.0% 0 0.0% 0 0.0% 0 0.0%	0 0 0 0 0 0 0 0 0 0 0 0 0 0 0 0 0 0 0
Dental Care Forced Med Medical Disability Mental Hlth Jail Time Records Sentence Com	0 0.0% 0 0.0% 0 0.0% 0 0.0% 0 0.0% 0 0.0% 0 0.0%	0 0.0% 0 0.0% 0 0.0% 0 0.0% 0 0.0% 0 0.0% 0 0.0%	0 0.08 * 0 0.08 * 0 0.08 * 0 0.08 * 0 0.08 * 0 0.08 * 0 0.08 *	0 0.0% 0 0.0% 0 0.0% 0 0.0% 0 0.0% 0 0.0%	0 0.0% 0 0.0% 0 0.0% 0 0.0% 0 0.0% 0 0.0% 0 0.0%
TOTALS: % of Submitted: % of Answered:	14 100.0% 100.0%	7 100.0% 50.0%	7 100.0% * 50.0% *	6 100.0% 100.0%	0 N/A 0.0%
Reason for Rejective Untimely No informal reschments X 1/12/1		0(0.0) 1(14.3) 0(0.0) F-0	Wrong level Re-submit Other page: 1	of 1	1 (14.3) 3 (42.9) 0 (0.0)

Date of request: 01/12/98:14.33 Summary Period: 22Sep97 thru 21Dec97 Number of Months Found: 3



CC: South Central Region

Number of Inmates in Population: 4727.3073 (average daily over time span)

Region: SCR ~ * *

6 Rate Filed Per 100 Inmates: 0.13

7

Filed During Period: Answered During Period: Answered On Time: Pending at End of Period: 1 7(100.0) Overdue: 0

Average Time for Response: 25.42 days

	REM	MEDIES INITIAT	ED *	REMEDIES	RESOLVED
SUBJECT BREAKDOWN	Number & Percent Submitted	Number & Percent Rejected	Number & * Percent * Filed *	Number & Percent Answered	Number & Percent Granted
Classificatn Non-mail Com Comm Prgms Staff Control Unit CCM/Major Educatn/Rec Operatn Program Al Mail Srch/Restrnt Spec Housing Transfer CDC/Minor Visiting Work Assign	0 0.0% 0 0.0% 2 22.2% 0 0.0% 0 0.0% 5 55.6% 0 0.0% 0 0.0%	0 0.0% 0.0% 0.0% 0.0% 0.0% 0.0% 0.0% 0.	0 0.08 * 0 0.08 * 1 16.78 * 0 0.08 * 0 0.08 * 0 0.08 * 0 0.08 * 0 0.08 * 0 0.08 * 0 0.08 * 0 0.08 * 0 0.08 * 0 0.08 * 0 0.08 * 0 0.08 * 0 0.08 *	0 0.0% 0 0.0% 1 14.3% 0 0.0%	0 0.0% 0 0.0%
Dental Care Forced Med Medical Disability Mental Hlth Jail Time Records Sentence Com	1 11.1% 0 0.0% 0 0.0% 0 0.0% 0 0.0% 0 0.0% 0 0.0% 0 0.0%	1 33.3% 0 0.0% 0 0.0% 0 0.0% 0 0.0% 0 0.0% 0 0.0%	0 0.08 * 0 0.08 * 0 0.08 * 0 0.08 * 0 0.08 * 0 0.08 * 0 0.08 *	0 0.0% 0 0.0% 0 0.0% 0 0.0% 0 0.0% 0 0.0% 0 0.0%	0 0.0% 0 0.0% 0 0.0% 0 0.0% 0 0.0% 0 0.0% 0 0.0%
TOTALS: % of Submitted: % of Answered:	9 100.0% 100.0%	3 100.0% 33.3%	6 100.0% * 66.7% *	7 100.0% 100.0%	0 N/A 0.0%
Reason for Reject Untimely No informal residences Chments S 1/12/19		0(0.0) 0(0.0) 0(0.0) F-0	Wrong level Re-submit Other page: 1	of 1	1 (33.3) 1 (33.3) 1 (33.3)

Date of request: 01/12/98:14.33 Summary Period: 22Sep97 thru 21Dec97

Number of Months Found: 3



REGIONAL OFFICE APPEALS FOR:

CC: Western Region

Number of Inmates in Population: 2021.3246 (average daily over time span)

Region: WXR * * *

Rate Filed Per 100 Inmates: 0.59 Pending at End of Period: 12 Filed During Period: Answered During Period: 12 12(100.0) 1 Answered On Time: Overdue: 0

Average Time for Response: 11.00 days

		REM	EDIE	S INITIA	ATED		*	1	REMEDIES	RESC	LVED
SUBJECT BREAKDOWN	Numbe Perce Submi		Pe	mber & rcent jected	Pe	mber & rcent led	* * *	Pe:	mber & rcent swered	Pe	mber & ercent canted
Classificatn Non-mail Com Comm Prgms Staff Control Unit CCM/Major Educatn/Rec Operatn Program Il Mail Srch/Restrnt Spec Housing Transfer CDC/Minor Visiting Work Assign	0 0 0 0 0 0 0 0 0 0 0 0 0 0 0 0 0 0 0	001688888888888888888888888888888888888	0 0 0 1 0 3 0 0 0 0 0 0 0	0.088888888888888888888888888888888888	0 0 2 0 0 9 0 0 0 0 0 0 0	0.000000000000000000000000000000000000		001000000000000000000000000000000000000	0.088888888888888888888888888888888888	0 0 0 0 0 0 0 0 0 0 0 0 0 0 0 0 0 0 0 0	0.08800.08800.08800.08800.08800.08800.08800.088000.088800.088800.088800.088800.088800.088800.088800.088800.0888000.0880000.0880000.0880000.0880000.0880000.0880000.08800000.088000000
Dental Care Forced Med Medical Disability Mental Hlth Jail Time Records Sentence Com	0 0 0 0 0 0 0 0 0 0	688 688 608 608 608 608 608	0 0 0 0 0 0 0	0.0% 0.0% 0.0% 0.0% 0.0% 0.0%	1 0 0 0 0 0	0.0% 0.0% 0.0% 0.0% 0.0%	* * * * * * * * *	1 0 0 0 0 0 0 0 0	8.3% 0.0% 0.0% 0.0% 0.0% 0.0%	1 0 0 0 0 0 0	100.0% 0.0% 0.0% 0.0% 0.0% 0.0% 0.0%
TOTALS: % of Submitted % of Answered:	18 100 : 100	. 0% . 0%	6	100.0% 33.3%	12	66.7%	* * *		100.0%	3	N/A 25.0%
Reason for Rej Untimely No informal rechments S 1/12/			0(33.3) 0.0) 0.0)	Re	ong lev -submit her page		of 1		0 (1 (1 (0.0) 16.7) 16.7)

LITIGATION - 1998 FIRST QUARTER REPORT OCTOBER 1, 1997 THROUGH DECEMBER 31, 1997

LOC	NUM	HC	TC	BIV	ОТ	ANS	PEN	CLD	H/T	AWD	SET	AWD
MXR	46	24	5	10	7	29	338	40	3	1	2	\$1715.23
NER	60	31	11	12	4	32	664	36	15	0	1	\$5000.
SER	54	31	5	13	5	46	726	UNK	0	0		
NCR	47	23	3	15	7	15	621	25	4	0	0	\$0.
SCR	59	43	2	13	1	64	98	37	5	0	3	
WXR	51	37	4	7	3	27	407	31	0	0	2	\$50000.
СО	43	10	8	6	19	32	210	5	O	0	0	·
TOT	360	199	38	76	46	245	3064	174	27	1	7	\$56715.

DEFINITIONS:

LOC - Location

NUM - Number of Total Lawsuits Filed in Quarter

HC - Number of Habeas Corpus Actions Filed

TC - Number of FTCA Actions Filed

BIV - Number of Bivens Actions Filed

OT - Other Actions Filed

ANS - Number of Litigation Reports Completed

PEN - Pending

CLD - Number of Actions Closed

H/T - Number of Hearings or Trials (Narrative analysis follows)

SET - Number of Settlements (Narrative analysis follows)

AWD - Amount of Awards/Settlements

LITIGATION - 1997 FOURTH QUARTER REPORT JULY 1, 1997 THROUGH SEPTEMBER 30, 1997

LOC	NUM	HC	TC	BIV	OT	ANS	PEN	CLD	H/T	AWD	SET	AWD
MXR	42	23	8	7	4	48	331	50	2	0	1	\$183.
NER	90	53	8	20	6	33	626	47	16	0	3	\$0.
SER	46	29	5	8	4	43	726	39	0	0	1	\$2500.
NCR	62	30	4	11	170	19	549	46	10	0	0	\$0.
SCR	67	45	6	12	4	39	135	36	6	0	5	\$0.
WXR	61	-	-	-		-	323	-	-	-	-	\$0.
СО	28	6	0	4	2	15	172	11	8	0	. 0	\$9.
TOT	396	186	31	62	190	449 5	2862	229	42	0	11	\$2692.

LOC	NUM	HC	FTC	BIV	ОТН	ANS	PEN	CLD	н/т	AWD	SET	AWD/SET
MXR	46	24	5	10	07	29.	338	40	03	1	2	1715.23
NCR	47	23	03	15	07	15	621	25	04	0	0	Ü
NER	60	31	11	12	04	32	664	36	15	0	1	5000.00
SCR	59	43	02	13	01	64	98	37	05	0	03	
SER	54	31	05	13	05	46	726	UNK	0	0		
WXR	51	37	04	07	03	27	407	31	0	0	2	50,000
СО	43	10	08	06	19	32	210	05	0	0	0	
TOT	360	199	38	76	46	245	3064	174	27	1	7	56,715

DEFINITIONS

LOC - Location

NUM - Total Number of Lawsuits Filed in Quarter

HC - Number of Habeas Corpus Actions Filed in Quarter

FTC - Number of FTCA Actions Filed in Quarter

BIV - Number of Bivens Actions Filed in Ouarrer

OTH - Other Actions Filed in Quarter

AMS - Number of Litigation Reports Completed

PEN - Number of Actions Pending

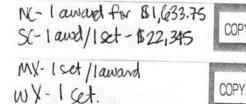
CLD - Number of Actions Closed

H/T - Number of Hearings or Trials (Narrative Analysis Ft., ws

AWD - Number of Awards (Narrative Analysis Filliws

SET - Number of Settlements (Harrative Analysis Filling

AWD/SET - Amount of Settlements and Awards.



LITIGATION ANALYSIS

The total number of lawsuits filed increased/decreased by 36 from last quarter, as did the total in all categories except *, with * filed in this quarter and * filed in the * quarter.

TORT CLAIMS - OCT 1, 1997 THRU DEC 31, 1997 - FIRST QUARTER-CY

LOC	MÙM	PROP	ΡI	APPR	AMOUNT	DEN	PEND	отн	OD	A/G	A/E
MXR	172	152	19	12	13080	93	235	50	7	•	2.7
NER	177	140	37	8	300	70	236	45	2	191	48
SER	128	105	23	14	1700	55	121	41	10	98	26
NCR	200	143	57	33	4488	125	498	43	261	59	85
SCR	137	98	38	11	19354	67	136	105	7	2	32
WXR	115	94	21	14	2895	101	114	57	7	94	87
СО	81	55	25.	0	0	0	35	68	20	135	34
TOT	1010	787	220	92	41817	511	1375	409	314	8€	48

NARRATIVE ANALYSIS

NCR had a small reduction of pending claims.

DEFINITIONS

LOC - LOCATION

NUM - NUMBER FILED IN QUARTER

PROP - PROPERTY CLAIM

PI - PERSONAL INJURY CLAIM

APPR - APPROVED (SETTLED)

AMT - AMOUNT APPROVED

DEN - DENIED

OTH - OTHER DECISIONS

PEND - NUMBER PENDING

OD - NUMBER OVERDUE

A/O - AVERAGE NUMBER OF DAYS OVERDUE

A/P- AVERAGE LENGTH OF TIME TO PROCESS

N/A - DATA NOT COLLECTED

.ADMINISTRATIVE CLAIMS - 1998 FIRST QUARTER REPORT OCTOBER 1, 1997 THROUGH DECEMBER 31, 1997

LOC	NUM	PROP	PI	APPR	AMOUNT	DEN	PEND	OTH	OD	A/0	A/P
MXR	172	152	19	12	13080	93	235	50	7	23	27
NER	177	140	37	8	300	70	236	45	2	191	48
SER	128	105	23	14	1700	55	121	41	10	98	26
NCR	200	143	57	33	4488	125	498	43	261	59	85
SCR	137	98	38	11.	19354	67	136	105	7	2	32
WXR	115	94	21	14	2895	101	114	57	7	94	87
СО	81	55	25	0	0	0	35	68	20	135	34
TOT	1010	787	220	92	41817	511	1375	409	314	86	48

Narrative Analysis: NCR had a small reduction of pending claims.

DEFINITIONS

LOC - LOCATION

NUM - NUMBER FILED IN QUARTER

PROP - PROPERTY CLAIM

PI - PERSONAL INJURY CLAIM

APPR - APPROVED (settled)

AMT - AMOUNT APPROVED

DEN - DENIED

OTH - OTHER DECISIONS

PEND - PENDING

OD - NUMBER OVERDUE

A/O - AVERAGE NUMBER OF DAYS OVERDUE

A/P - AVERAGE LENGTH OF TIME TO PROCESS

N/A - DATA NOT AVAILABLE

ADMINISTRATIVE CLAIMS - 1997 FOURTH QUARTER REPORT JULY 1, 1997 THROUGH SEPTEMBER 30, 1997

Loc	NUM	PROP	PI	APPR	AMT	DEN	отн	PEND	OD	A/0	A/P
MXR	220	143	77	21	5019	146	36	226	3	58	25
NER	148	110	38	42	4650	98	54	175	0	0	54
SER	122	102	20	13	2855	48	41	100	6	0	23
NCR	202	153	49	38	3113	194	.43	523	259	55	61
SCR	155	122	33	53	10616	69	63	190	26	1	30
WXR	163	127	36	5	3322	67	38	124	5	90	32
co	67	27	40	1	666	0	62	30	20	35	21
TOT	1077	784	293	173	30241	622	337	1368	319	74	35

LLB QUARTERLY STATISTICS

JANUARY 1, 1997 - MARCH 31, 1997

UNFAIR LABOR PRACTICES

FEDERAL LABOR RELATIONS BOARD

Regions	Total	Received	Dismissed Withdrawn	Settled .	*ALJ V.	**ALJ N.V.	FLRA V.	FLRA N.V.	Awaiting Decision
NER	4	0	1	0	-	-	-	-	1
NCR	66	38	6.	2	10	7	2	-	12
MXR	10	8	4	0	-	-	-	-	-
SER	1	0	0	2	-	-	-	-	-
SCR	21	6	0	0	-	-	-	-	7
WRO	8	4	0	2	-	-	-	_	-
CO	1	1	0	0	-	-	-	-	-
MSTC	2	0	0	0	-	-	-	-	-
TOTALS	113	57	11	6	10	7	2	0	20

^{*}V - Violation of Labor Statute

^{**}N.V. - No Violation of Labor Statute

LLB QUARTERLY STATISTICS

JANUARY 1, 1997 - MARCH 31, 1997

OTHER CASES

Type	Total	Received	Affirmed	Reversed	Awaiting Decision	Settled
MSPB	4	1	2	-	5	-
ARB	1	-	-	-	0	-
OSC	0	-	•	-	0	-
AGP	0	-	-	-	-	-
COURT	1		-	-	1	-
TOTALS	6	1	2	0	6	0

LLB QUARTERLY STATISTICS

JANUARY 1, 1997 - MARCH 31, 1997

EQUAL EMPLOYMENT OPPORTUNITY COMPLAINTS

Regions	Total	Rec'd.	Closed	Stl.	AJ Disc.	AJ N.Disc.	CAO Disc.	CAO N. Disc.	Awaiting Decision	Hrng. W/D by Compl.	Remand
NER	15	2	4	1	-	-	1	2	2	1	-
NCR	25	7	6	1	-	3	-	3	4	-	-
MXR	18	3	3	1	-	-	-	2	2	1	-
SER	16	5	2	1	-	1	2	1	1	2	-
SCR	17	7	4	1	-	5	-	-	3	2	1
WRO	12	1	3	-	-	-	-	1	2	-	-
СО	4	1	1	1	-	-	-	1		-	-
MSTC	1	0	0	-	-	-	-		-	-	-
TOTALS	108	26	23	6	0	9	3	10	14	6	1

1997 QUARTERLY LITIGATION REPORT

SECOND QUARTER

I. <u>SETTLEMENTS AND AWARDS</u>

MID ATLANTIC REGION

Fitzpatrick & Oliver v. USA, FPC Millington. Two cases brought under the Federal Tort Claims Act (FTCA) were settled for \$16,987 and \$12,773 respectively. An inmate driver who while speeding, rear-ended another vehicle and injured the passengers. The inmate was cited by the police for following too closely.

Leacock v. Reno, FPC Alderson. An African American physician discharged from Alderson claimed race was the motive. The case settled for \$65,000. This case was tried by a jury in November, with the jury awarding the physician \$30,000. The plaintiff then filed a motion for attorneys fees and costs totaling \$97,000. At the hearing on the government's motion for a new trial, the judge urged settlement at a figure one half the amount we would have been forced to pay, considering attorney's fees and costs. The settlement agreement included a provision that there was no admission of discrimination in this settlement.

<u>Mitchell v. USA</u>, USP Terre Haute. Bivens/FTCA case, property settlement for \$7.00.

<u>Barrios v. U.S.</u>, <u>Elder v. U.S.</u>, <u>Wilson v. U.S.</u>, FPC Alderson. Three FTCA cases alleged negligence based on an outbreak of salmonella poisoning. A settlement was reached with each plaintiff in the amount of \$1,000.

SOUTH CENTRAL REGION

Maria Ramos v. U.S.A., FPC La Tuna. An FTCA action brought by the mother and daughter of a former inmate at FPC La Tuna. The daughter has cerebral palsy and uses a wheelchair. In October 1993, when the family went to visit inmate Juan Ramos, there was no handicapped ramp to access the visiting area and the daughter had to use a rear entrance that was not meant for handicap access. Ramos' wheelchair hit a concrete bump, which dislodged her from the wheelchair. She sustained almost no physical injuries. The court awarded \$30.00 in actual damages, and \$5,970.00 in pain and suffering.

NORTHEAST REGION

<u>Matos v. United States</u>, MCC NY. A civilian filed a complaint alleging negligence that caused her to slip and fall on stairs in the institution. There was an injury from the fall; but there was little evidence of negligence. The AUSA settled this case for \$6000.

Rivera-Torres v. United States, LSCI Allenwood. Inmate filed a FTCA complaint alleging that he slipped and fell on ice at LSCI Allenwood in March 1994. The inmate sustained a fracture to his right ankle, which required a cast for several months. His recovery was hampered by his diabetes. No specific records could be located for snow and ice removal for the day in question. Case settled for \$12,500.

<u>Allen v. United States</u>, LSCI Allenwood. Inmate Allen, filed a FTCA complaint alleging that his property was lost when he was taken to the Special Housing Unit at LSCI Allenwood. On January 31, 1997, the court granted our motion for judgment against the U.S. for the FTCA \$174.65 and for costs of \$83.22 (the filing fee paid by the inmate).

NORTH CENTRAL REGION

<u>Baramdyka v. BOP</u>, FCI Florence. Foreign jail credit case in which the BOP provided an inmate 28 months jail credit, immediate release, and \$1000.00 in settlement. The inmate was released on March 4, 1997 and signed a stipulation holding BOP and all staff harmless thus waiving his right to sue in the future.

WESTERN REGION

<u>Jimmy Joe Fields v. BOP</u>, FCI Stafford. Estate of deceased inmate agreed to settle for \$40,000. Inmate, released from FCI Stafford, alleged inadequate medical diagnosis and care for throat cancer.

Gainey v. Reno, FCI Tuscon. EEO case filed by staff member at FCI Tuscon alleging that he had suffered discrimination on the basis of status as a Native American and was victim of retaliation for filing EEO complaints. Mediation hearing on March 7 resulted in settlement in the amount of \$182,000 including attorneys fees. Central office staff represented BOP at mediation.

II. SIGNIFICANT CASES

NORTHEAST REGION

United States v. Gonzales, 117 S.Ct. 1032 (1997)

On March 3, 1997, the Supreme Court held that a federal sentence imposed under 18 U.S.C. § 924(c), which prohibits concurrent service "with any other term of imprisonment," may not be ordered to run concurrently with an existing state sentence. The court noted, in dicta, that the Bureau of Prisons is responsible for aggregation of the sentence under 18 U.S.C. § 3584.

Fisher v. Goord, et al., 96-CV-0486 (W.D.N.Y.)

New York State inmate Amy Fisher alleged that a number of New York state institution staff have had sex with her, some with her consent, some without. She filed a civil rights action against numerous state officials. As part of her relief, she has moved the court to order her transferred to the BOP. The United States is not a party to the action. The U.S. filed an Amicus brief asserting that the court had no jurisdiction to order the United States to take a state prisoner. The court has certified the issue to the Attorney General under 28 U.S.C. § 2403(a). Federal Programs was advised and they requested the AUSA to file a brief upholding the constitutionality. We expect to file a brief by May 1, 1997.

Li.v. Canarozzi, et al., 95 Civ. 0706 (S.D.N.Y.), MCC NY.
This is a Bivens complaint brought by former pretrial detained Jian An Li, 44661-053, who alleged that six officers at MCC NY assaulted him on an elevator on November 10, 1994. The case went to trial February 3 through

February 14, 1997. The jury returned a verdict in favor of all defendants and found that the injuries sustained by the Plaintiff occurred during the disturbance on the unit, not in the elevator.

Linn v. Wigen, Civ 96-3147 (E.D.Pa.), FCI Schuylkill.

Former inmate Michael Linn, brought a Bivens action against staff at FCI Schuylkill, Regional Counsel, and Central Office Appeals Administrator Ed Crosley alleging primarily that (1) he was denied CCC placement because he was Jewish, and (2) he was denied surgery for a shoulder injury and was given work assignment contrary to his medical problem. A non-jury trial was held on March 13, 1997. At the close of evidence, the Judge ruled from the bench and entered a judgment for all defendants.

III. SIGNIFICANT HEARINGS AND TRIALS

NORTHEAST REGION

Palmer v. United States, CV-95-383 (M.D.Pa.), USP Lewisburg. This is a FTCA case filed by an inmate who alleged that he slipped and fell. His administrative tort claim was for \$1000, and in his complaint, requested damages in excess of \$25,000. The judge granted our request for a bifurcated trial limited to the issue of whether the inmate can claim damages above that requested in his administrative claim. This part of the trial was held on January 15, 1997. No decision has yet been rendered.

SOUTH CENTRAL REGION

L. J. and Maylene Carter v. U.S., LR-C-95-407 (ED/AR)

FTCA action for reimbursement for subsistence fees charged while they were housed in a halfway house because the Judgment and Commitment Order, contained the form language that "the fine includes any costs of incarceration and/or supervision." On January 21, 1997, the court ruled that we acted within our authority in collecting the subsistence fees, and that our actions were not in violation of the J & C. The court also noted that plaintiffs did have a choice in the matter - if they did not want to pay subsistence, they could have been housed in a correctional institution, where no subsistence or costs of incarceration would have been assessed.

Spanjol v. USA

Family of deceased inmate claims BOP's negligence led to the inmates wrongful death. A trial was held in Sherman, Texas on March 12-13, 1997. The judge ordered both parties to submit their closing briefs within 10 days. The Deputy Civil Chief, feels very optimistic of our chances of prevailing.

LITIGATION - 1997 SECOND QUARTER REPORT JANUARY 1, 1997 THROUGH MARCH 31, 1997

LOC	NUM	нс	TC	BIV	OT	ANS	PEN	CLD	н/т	AWD	SET	AWD
MXR	61	34	6	17	4	57	353	33	1	0	7	\$97767.
NER	53	21	12	14	5	22	573	50	9	1	2	\$18757.87
SER	67	31	7	16	12	60	722	44	0	0	0	\$
NCR	70	38	4	14	14	UNK	342	71	2*	0	1**	\$
SCR	99	73	5	18	3	75	211	22	6	0	1	\$6000.
WXR	56	31	7	14	4	29	335	65	4	0	2	\$222000.
СО	17	0	1	9	7	16	52	7	1	0	0	\$
TOT	423	228	42	102	49	259	2588	292	23	1	13	\$344525.

DEFINITIONS:

LOC - Location

NUM - Number of Total Lawsuits Filed in Quarter

HC - Number of Habeas Corpus Actions Filed

TC - Number of FTCA Actions Filed

BIV - Number of Bivens Actions Filed

OT - Other Actions Filed

ANS - Number of Litigation Reports Completed

PEN - Pending

CLD - Number of Actions Closed

H/T - Number of Hearings or Trials (Narrative analysis follows)

SET - Number of Settlements (Narrative analysis follows)

AWD - Amount of Awards/Settlements

LITIGATION - 1997 FIRST QUARTER REPORT OCTOBER 1, 1996 THROUGH DECEMBER 31, 1996

LOC	NUM	нс	TC	BIV	OT	ANS	PEN	CLD	н/т	AWD	SET	AWD
MXR	224	109	27	25	15	66	265	35	2	0	0	\$
NER	44	16	5	17	6	33	570	54	19	1	4	\$228,423.
SER	36	11	5	10	10	36	699	37	0	0	0	\$
NCR	58	29	4	10	15	UNK	UNK	75	1*	1*	4**	\$
SCR	54	39	3	8	4	31		32	7	2	0	\$
WXR	61	40	8	5	1	17	334	11	0	0	0	\$
СО	19	0	1	12	6	15	42	6	0	0	0	\$
TOT	496	244	53	87	57	198	1910	250	29	4	8	\$228,423.

1997 QUARTERLY LITIGATION REPORT

SECOND QUARTER

I. SETTLEMENTS AND AWARDS

MID ATLANTIC REGION

Fitzpatrick & Oliver v. USA, FPC Millington. Two cases brought under the Federal Tort Claims Act (FTCA) were settled for \$16,987 and \$12,773 respectively. An inmate driver who while speeding, rear-ended another vehicle and injured the passengers. The inmate was cited by the police for following too closely.

Leacock v. Reno, FPC Alderson. An African American physician discharged from Alderson claimed race was the motive. The case settled for \$65,000. This case was tried by a jury in November, with the jury awarding the physician \$30,000. The plaintiff then filed a motion for attorneys fees and costs totaling \$97,000. At the hearing on the government's motion for a new trial, the judge urged settlement at a figure one half the amount we would have been forced to pay, considering attorney's fees and costs. The settlement agreement included a provision that there was no admission of discrimination in this settlement.

<u>Mitchell v. USA</u>, USP Terre Haute. Bivens/FTCA case, property settlement for \$7.00.

Barrios v. U.S., Elder v. U.S., Wilson v. U.S., FPC Alderson. Three FTCA cases alleged negligence based on an outbreak of salmonella poisoning. A settlement was reached with each plaintiff in the amount of \$1,000.

SOUTH CENTRAL REGION

Maria Ramos v. U.S.A., FPC La Tuna. An FTCA action brought by the mother and daughter of a former inmate at FPC La Tuna. The daughter has cerebral palsy and uses a wheelchair. In October 1993, when the family went to visit inmate Juan Ramos, there was no handicapped ramp to access the visiting area and the daughter had to use a rear entrance that was not meant for handicap access. Ramos' wheelchair hit a concrete bump, which dislodged her from the wheelchair. She sustained almost no physical injuries. The court awarded \$30.00 in actual damages, and \$5,970.00 in pain and suffering.

NORTHEAST REGION

Matos v. United States, MCC NY. A civilian filed a complaint alleging negligence that caused her to slip and fall on stairs in the institution. There was an injury from the fall; but there was little evidence of negligence. The AUSA settled this case for \$6000.

Rivera-Torres v. United States, LSCI Allenwood. Inmate filed a FTCA complaint alleging that he slipped and fell on ice at LSCI

Allenwood in March 1994. The inmate sustained a fracture to his right ankle, which required a cast for several months. His recovery was hampered by his diabetes. No specific records could be located for snow and ice removal for the day in question. Case settled for \$12,500.

<u>Allen v. United States</u>, LSCI Allenwood. Inmate Allen, filed a FTCA complaint alleging that his property was lost when he was taken to the Special Housing Unit at LSCI Allenwood. On January 31, 1997, the court granted our motion for judgment against the U.S. for the FTCA \$174.65 and for costs of \$83.22 (the filing fee paid by the inmate).

NORTH CENTRAL REGION

Baramdyka v. BOP, FCI Florence. Foreign jail credit case in which the BOP provided an inmate 28 months jail credit, immediate release, and \$1000.00 in settlement. The inmate was released on March 4, 1997 and signed a stipulation holding BOP and all staff harmless thus waiving his right to sue in the future.

WESTERN REGION

<u>Jimmy Joe Fields v. BOP</u>, FCI Stafford. Estate of deceased inmate agreed to settle for \$40,000. Inmate, released from FCI Stafford, alleged inadequate medical diagnosis and care for throat cancer.

Gainey v. Reno, FCI Tuscon. EEO case filed by staff member at FCI Tuscon alleging that he had suffered discrimination on the basis of status as a Native American and was victim of retaliation for filing EEO complaints. Mediation hearing on March 7 resulted in settlement in the amount of \$182,000 including attorneys fees. Central office staff represented BOP at mediation.

II. SIGNIFICANT CASES

NORTHEAST REGION

United States v. Gonzales, 117 S.Ct. 1032 (1997)
On March 3, 1997, the Supreme Court held that a federal sentence imposed under 18 U.S.C. § 924(c), which prohibits concurrent service "with any other term of imprisonment," may not be ordered to run concurrently with an existing state sentence. The court noted, in dicta, that the Bureau of Prisons is responsible for aggregation of the sentence under 18 U.S.C. § 3584.

Fisher v. Goord, et al., 96-CV-0486 (W.D.N.Y.)

New York State inmate Amy Fisher alleged that a number of New York state institution staff have had sex with her, some with her consent, some without. She filed a civil rights action against numerous state officials. As part of her relief, she has moved the court to order her transferred to the BOP. The United States is not a party to the action. The U.S. filed an Amicus brief asserting that the court had no jurisdiction to order the United States to take a state prisoner. The court has certified the issue to the Attorney General under 28 U.S.C. § 2403(a). Federal

Programs was advised and they requested the AUSA to file a brief upholding the constitutionality. We expect to file a brief by May 1, 1997.

Li v. Canarozzi, et al., 95 Civ. 0706 (S.D.N.Y.), MCC NY. This is a Bivens complaint brought by former pretrial detainee Jian An Li, 44661-053, who alleged that six officers at MCC NY assaulted him on an elevator on November 10, 1994. The case went to trial February 3 through February 14, 1997. The jury returned a verdict in favor of all defendants and found that the injuries sustained by the Plaintiff occurred during the disturbance on the unit, not in the elevator.

Linn v. Wigen, Civ 96-3147 (E.D.Pa.), FCI Schuylkill.

Former inmate Michael Linn, brought a Bivens action against staff at FCI Schuylkill, Regional Counsel, and Central Office Appeals Administrator Ed Crosley alleging primarily that (1) he was denied CCC placement because he was Jewish, and (2) he was denied surgery for a shoulder injury and was given work assignment contrary to his medical problem. A non-jury trial was held on March 13, 1997. At the close of evidence, the Judge ruled from the bench and entered a judgment for all defendants.

III. SIGNIFICANT HEARINGS AND TRIALS

NORTHEAST REGION

Palmer v. United States, CV-95-383 (M.D.Pa.), USP Lewisburg. This is a FTCA case filed by an inmate who alleged that he slipped and fell. His administrative tort claim was for \$1000, and in his complaint, requested damages in excess of \$25,000. The judge granted our request for a bifurcated trial limited to the issue of whether the inmate can claim damages above that requested in his administrative claim. This part of the trial was held on January 15, 1997. No decision has yet been rendered.

SOUTH CENTRAL REGION

L. J. and Maylene Carter v. U.S., LR-C-95-407 (ED/AR)

FTCA action for reimbursement for subsistence fees charged while they were housed in a halfway house because the Judgment and Commitment Order, contained the form language that "the fine includes any costs of incarceration and/or supervision." On January 21, 1997, the court ruled that we acted within our authority in collecting the subsistence fees, and that our actions were not in violation of the J & C. The court also noted that plaintiffs did have a choice in the matter - if they did not want to pay subsistence, they could have been housed in a correctional institution, where no subsistence or costs of incarceration would have been assessed.

Spanjol v. USA

Family of deceased inmate claims BOP's negligence led to the inmates wrongful death. A trial was held in Sherman, Texas on March 12-13, 1997. The judge ordered both parties to submit their closing briefs within 10 days. The Deputy Civil Chief, feels very optimistic of our chances of prevailing.

LITIGATION - 1997 2ND QUARTER REPORT

LOC	NUM	HC	FTC	BIV	отн	ANS	PEN	CLD	н/т	AWD	SET	AWD/SET
MXR	61	34	6	17	4	57	353	33	1	0	7	\$97,767.00
NCR	70	38	4	14	14	UNK	342	71	2	0	1	
NER	53	21	12	14	5	22	573	50	9	1	2	\$18,757.87
SCR	99	73	5	18	3	75	211	22	6	0	1	\$6,000.00
SER	67	31	7	16	12	60	722	44	0	0	0	
WXR	56	31	7	14	4	29	335	65	4	0	2	\$222,000.00
СО	17	0	1	9	7	16	52	7	1	0	0	
TOT	423	228	42	102	49	259	2588	292	23	1	13	\$344,524.87

DEFINITIONS

LOC - Location

NUM - Total Number of Lawsuits Filed in Quarter

HC - Number of Habeas Corpus Actions Filed in Quarter

FTC - Number of FTCA Actions Filed in Quarter

BIV - Number of Bivens Actions Filed in Quarter

OTH - Other Actions Filed in Ouarter

ANS - Number of Litigation Reports Completed

PEN - Number of Actions Pending

CLD - Number of Actions Closed

H/T - Number of Hearings or Trials (Narrative Analysis Follows)

AWD - Number of Awards (Narrative Analysis Follows)

SET - Number of Settlements (Narrative Analysis Follows)

AWD/SET - Amount of Settlements and Awards

LITIGATION ANALYSIS

The total number of lawsuits filed increased by 77 from last quarter, as did the total in all categories except Bivens, with 423 filed in this quarter and 346 filed in the first quarter.

LITIGATION - 1997 2ND QUARTER REPORT

LOC	NUM	HC	FTC	BIV	ОТН	ANS	PEN	CLD	н/т	AWD	SET	AWD/SET
MXR	61	34	6	17	4	57 ·	353	33	1	0	7	\$97,767
NCR	70	38	4	14	14	UNK	342	71	2*	0	1**	\$
NER	53	21	12	14	5	22	573	50	9	1	2.	\$18,757.87
SCR	99	73	5	18	3	75	211	22	6	0	1	\$6,000.00
SER	67	31	7	16	12	60	722	44	0	0	0	\$
WXR	56	31	7	14	4	29	335	65	4	0	2	\$222,000.00
СО	17	0	1	9	7	16	52	7	1	0	0	\$
TOT	423	228	42	102	49	259	2588	292	23	1	13	\$344,524.87

DEFINITIONS

LOC - Location

NUM - Total Number of Lawsuits Filed in Quarter

HC - Number of Habeas Corpus Actions Filed in Quarter

FTC - Number of FTCA Actions Filed in Quarter

BIV - Number of Bivens Actions Filed in Quarter

OTH - Other Actions Filed in Quarter

ANS - Number of Litigation Reports Completed

PEN - Number of Actions Pending

CLD - Number of Actions Closed

H/T - Number of Hearings or Trials (Narrative Analysis Follows)

AWD - Number of Awards (Narrative Analysis Follows)

SET - Number of Settlements (Narrative Analysis Follows)

AWD/SET - Amount of Settlements and Awards

LITIGATION ANALYSIS

The total number of lawsuits filed decreased from last quarter as did the total in all categories except Bivens.

QUARTERLY REPORT - ADMINISTRATIVE REMEDIES

JANUARY THRU MARCH 1997

Administrative Remedy data is provided directly from the Key Indicator (KI/SSS) system. The first three of the attached reports show information on institution filings, regional appeals, and central office appeals aggregated for the Bureau as a whole (BOP - All Institutions). The remaining six reports display by region aggregate information in regional appeals filed by inmates in all institutions in that particular region.

Administrative Remedy data for Community Corrections is provided in Part II of this Quarterly Report.

Some observations about the data in the attached reports are as follows.

- o The total number of filings for this quarter showed a decrease at the institution and the regional levels, and an increase at the central office level. Institution filings went from 3,891 to 3,753, regional appeals from 2,246 to 2,182 and central office appeals from 882 to 899.
- o Grant rates for this quarter increased at the institution and regional levels, and decreased at the central office level. The grant rate at the institution level for this quarter was 14.6%, compared to 14.1% last quarter. The grant rate at the regional office level was 6.4%, compared to 5.8% the previous quarter. The grant rate at the central office level was .7%, compared to .9% the previous quarter.
- o Staff Complaints surpassed UDC Actions as the highest category at the institution level and increased from the previous quarter (13.9% or 540 of the 3,891 filed compared to 15.1% or 568 of the 3,753 filed this quarter).
- o UDC Actions was the second highest category at the institution level. UDC Actions made up 13.2%, or 496 of the 3,753 requests filed. Last quarter, UDC Actions ranked as the highest category at 14.8% or 574 of the 3,891 requests filed.

- o Other categories in the top ten at the institution level were: Medical (10.1%), Classification (7.7%), Institution Operations (6.3%), Jail Time (6.0%), Institution Programs (5.1%), Work Assignments (4.5%), Transfer (4.4%), and Community Programs (4.3%). The categories in the top ten remained fairly constant. Special Housing complaints, which had ranked in the top ten for most of 1996 did not make the top ten for the second consecutive quarter. Community Programs appeared in the top ten for the third consecutive quarter due to inmates being denied early release eligibility based on ineligibility for community programs.
- o The highest number of regional appeals (558) was filed in the North Central Region, which has the fifth lowest number of inmates (15,153). The lowest number of appeals (224) was filed in the South Central Region, which has the fourth lowest number of inmates (16,063). The Mid-Atlantic Region had the second highest number of appeals filed (487), with the third highest number of inmates (16,272).
- o The highest percentage of grants at the regional office level was in the Mid-Atlantic Region (9.8% or 41). Seventeen of the 41 grants were in the UDC Actions category. The second highest percentage of grants was in the Northeast Region (8.9% or 27). Fourteen of the 27 grants were in the DHO Appeals category. The lowest number of grants (5 or 2.2%) was in the Western Region, which also has the second lowest number of appeals.
- o At the central office level, filings for DHO appeals was the highest category (22.1% or 199). This is about the same (21.5% or 190) as last quarter.
- o For central office appeals, Jail Time was the second highest category (12.8%, or 115). The remaining categories in the top five were: Staff (8.3% or 75), Classification (8.1% or 73), and Medical (7.3% or 66).
- o At the central office level, the response time was 33.40 days, compared to 31.13 days the previous quarter. At the regional office level, the response time was 28.11 days. At the institution level, the response time was 16.28 days.

Date of request: 04/15/97:12.35 Summary Period: 23Dec96 thru

Number of Months Found: 3

ADMINISTRATIVE REMEDIES TRACKING DATA INSTITUTION FILINGS FOR: BOP ALL INSTITUTIONS

Institution Security Level: Region: BOP

Number of Inmates in Population: 96779.26 (average daily over time span)

* * * * * * * * * *

Filed During Period: Answered During Period: Rate Filed Per 100 Inmates: 3753 3.88 3642 Penaing (3354(92.1%) Overdue: Pending at End of Period: 1313 Answered On Time: 358

Average Time for Response: 16.28 days

,		Number & Number & * Number Percent Percent * Percen Submitted Rejected Filed * Answer									DLVED
SUBJECT BREAKDOWN	Pe	ercent	Pe	ercent	Pe	ercent	7	* N1	umber & ercent nswered	Pe	nmber & ercent canted
Classificatn Non-mail Com Comm Prgms Staff Control Unit DHO Appeals Educatn/Rec Food Operatn Program Legal Mail Srch/Restrnt Spec Housing Transfer UDC Actions Visiting Work Assign Dental Care Forced Med Medical	339 24 182 738 61 59 83 305 247 211 164 38 176 221 659 108 202 33 443	1.3% 1.8% 6.4% 6.4% 3.5% 3.7% 4.7% 4.3% 0.1% 0.1%	50 9 20 170 53 69 55 54 33 10 43 163 163 33 65	19902246306530455563 306 1.002246306530455563 306 1.006	289 15 162 568 8 53 70 236 192 157 131 28 133 167 496 92 169 30 378	0.498388888888888888888888888888888888888	****	268 11 154 564 7 50 66 219 182 154 139 31 126 494 90 167 31 4366	7.325888888888888888888888888888888888888	17 0 18 68 0 3 15 38 24 28 17 2 21 14 80 17 30 88	6.3% 0.0% 11.7% 12.1% 0.0% 6.0% 22.7% 17.4% 13.2% 18.2% 16.7% 16.7% 16.7% 18.9% 18.9% 10% 10% 10% 10% 10% 10% 10% 10
Disability Mental Hlth Jail Time Records Sentence Com	17 20 256 59 87	0.4% 0.4% 5.4% 1.2%	3 2 29 17 14	0.3% 0.2% 2.9% 1.7% 1.4%	14 18 227 42 73	0.4% 0.5% 6.0% 1.1% 1.9%	* * * * * *	12 16 218 42 68	0.3% 0.4% 6.0% 1.2% 1.9%	2 5 20 10 7	16.7% 31.3% 9.2% 23.8% 10.3%
TOTALS; % of Submitte % of Answered		100.0% 100.0%	986	100.0%	3753	100.0% 79.2%	* * *	3642	100.0%	533	N/A 14.6%
Reason for Re Untimely No informal Attachments SS 4/15	resol		124(346(0(COF-0	12.6%) 35.1%) 0.0%)	R€	cong leve-submit cher page	•	L of :	L		5.2%) 30.6%) 29.3%)

Date of request: 04/15/97:12.37 Summary Period: 23Dec96 thru 23Mar97

Number of Months Found: 3

ADMINISTRATIVE REMEDIES TRACKING DATA REGIONAL OFFICE APPEALS FOR: BOP ALL INSTITUTIONS

Institution Security Level: Region: BOP

Number of Inmates in Population: 96779.26 (average daily over time span)

Filed During Period: 2182 Rate Filed Per 100 Inmates: 2.25
Answered During Period: 2068 Pending at End of Period: 835
Answered On Time: 1982(95.8%) Overdue: 13

Average Time for Response: 28.11 days

•]	REMEDIE	ES RESOLVED							
SUBJECT BREAKDOWN	P	umber & ercent ubmitted	Pe	umber & ercent ejected	Pe	umber & ercent iled	•	* Pe	umber & ercent iswered	Р́е	mber & rcent anted
Classificatn Non-mail Com Comm Prgms Staff Control Unit DHO Appeals Educatn/Rec Food ' Operatn Program Legal Mail Srch/Restrnt Spec Housing Transfer UDC Actions Visiting Work Assign	216 9 104 349 0 1006 26 115 111 86 82 85 175 256 34 81	6.7888888888888888888888888888888888888	69 3 33 146 0 345 7 38 24 32 20 3 38 79 81 11	60.3.1788888888888888888888888888888888888	147 6 71 203 0 661 20 19 77 87 54 62 5 47 96 175 23	0.3% 3.3% 9.3% 0.0% 30.3%	*****	148 78 166 1630 19 13 68 77 59 59 49 92 159 23	7.2% 3.8% 8.0% 8.05% 0.5% 0.5% 0.379 9.38% 7.18 2.34% 7.18	9 0 2 8 0 54 1 3 6 1 0 0 1 4 32 0 1	6.1% 0.6% 2.6% 4.0% 8.3% 7.4% 7.0% 2.0% 2.0% 20.8%
Dental Care Forced Med Medical Disability Mental Hlth Jail Time Records Sentence Com	9 175 5 7 199 28 51	0.3% 0.0% 5.4% 0.2% 0.2% 6.1% 0.9%	0 0 52 1 3 40 6	0.0% 0.0% 4.9% 0.1% 0.3% 0.6%	9 123 4 4 159 22 45	0.4% 0.0% 5.6% 0.2% 7.3% 1.0% 2.1%	* * * * * * * * *	11 113 4 2 151 25 49	0.5% 0.0% 5.5% 0.2% 0.1% 7.3% 1.2% 2.4%	1 0 5 0 0 2 0 1	9.1% 0.0% 4.4% 0.0% 0.0% 1.3% 0.0% 2.0%
TOTALS: % of Submitte % of Answered	ed:	100.0% 100.0%	1062	100.0% 32.7%	2182	100.0%	*	2068	100.0%	132	N/A 6.4%
Reason for Re Untimely No informal Attachments F SS 4/15	reso		102(147(61(COF-0	9.6%) 13.8%) 5.7%)	Re	rong lev e-submit cher page	•	l of :	L	398 (14.2%) 37.5%) 22.2%)

Date of request: 04/15/97:12.37 Summary Period: 23Dec96 thru 23Mar97

Number of Months Found: 3

ADMINISTRATIVE REMEDIES TRACKING DATA CENTRAL OFFICE APPEALS FOR: BOP ALL INSTITUTIONS

Institution Security Level:

Region: BOP

Number of Inmates in Population: 96779.26 (average daily over time span)

Filed During Period: Answered During Period:

899

Rate Filed Per 100 Inmates: 0.93 Pending at End of Period: 304

Answered On Time:

977 Pending a 890(91.1%) Overdue:

25

Average Time for Response: 33.40 days

	*										OLVED
SUBJECT BREAKDOWN	Pe	umber & ercent ubmitted	Pe	umber & ercent ejected	Pe	umber & ercent iled	* * *	Pe	umber & ercent nswered	P	umber & ercent ranțed
Classificatn Non-mail Com Comm Prgms Staff Control Unit DHO Appeals Educatn/Rec Food : Operatn : Program Legal Mail Srch/Restrnt Spec Housing Transfer UDC Actions Visiting Work Assign	128 4 42 121 2 347 12 8 51 57 66 47 9 25 68 87 14 37	9.3%%%%%%%%%%%%%%%%%%%%%%%%%%%%%%%%%%%%	55 1 14 46 1 148 7 4 15 28 22 11 25 39 5 13	10.6% 0.7% 8.8% 0.2% 0.2% 0.2% 1.8% 2.1% 2.1% 2.1% 2.1% 7.5% 1.0%	73 3 28 75 1 199 5 4 36 29 44 36 7 14 43 48 9 24	3.1888888888888888888888888888888888888	*****	90 1 26 71 3 228 5 6 37 32 53 32 48 49 7 22	9027033553024502 20033553024502	0 0 0 0 0 1 0 0 0 0 0	0.0%%%%%%%%%%%%%%%%%%%%%%%%%%%%%%%%%%%
Dental Care Forced Med Medical Disability Mental Hlth Jail Time Records Sentence Com	6 1 91 1 2 141 13 39	0.48 0.18 6.48 0.18 9.98 0.98	3 0 25 1 26 3 14	0.6% 0.0% 4.8% 0.2% 0.2% 5.0% 0.6% 2.7%	3 1 66 0 1 115 10 25	0.1% 7.3% 0.0% 0.1% 12.8% 1.1% 2.8%	* * * * * * * * *	7 0 80 1 1 105 18 26	0.7% 0.0% 8.2% 0.1% 0.1% 10.7% 1.8% 2.7%	0 0 1 0 0 0 0 3	0,0% 0.0% 1.3% 0.0% 0.0% 0.0% 0.0%
TOTALS: % of Submitte % of Answered		100.0%	5-20	100.0% 36.6%	899	63.4%	* *	977	100.0%	7	N/A 0.7%
Reason for Re Untimely No informal Attachments 'SS 4/15	resol		171(2(90(COF-0	32.9%) 0.4%) 17.3%)	Re	rong lev e-submit ther page		of :	L	87 (233 (75 (

Date of request: 04/15/97:12.39 Summary Period: 23Dec96 thru 23Mar97

Number of Months Found: 3

ADMINISTRATIVE REMEDIES TRACKING DATA REGIONAL OFFICE APPEALS FOR: MID ATLANTIC REGION

Institution Security Level: Region: MXR

Number of Inmates in Population: 16271.622 (average daily over time span)

Filed During Period: 487 Rate Filed Per 100 Inmates: 2.99
Answered During Period: 417 Pending at End of Period: 229
Answered On Time: 397(95.2%) Overdue: 4

Average Time for Response: 32.43 days

		1	REMEDI	ES INITI	ATED	٠	*		REMEDIES	RESC	LVED
SUBJECT BREAKDOWN	Pe	umber & ercent ubmitted	Pe	umber & ercent ejected	Pe	umber & ercent iled	* * *	Nu Pe Ar	mber & ercent uswered	Pe	mber & rcent anted
Classificatn Non-mail Com Comm Prgms Staff Control Unit DHO Appeals Educatn/Rec Food Operatn Program Legal Mail Srch/Restrnt Spec Housing Transfer UDC Actions Visiting Work Assign	61 2 20 75 0 147 2 5 24 41 19 16 2 19 35 72 8 24	9.48 0.38 11.68 22.78 0.88 0.88 2.58 2.58 2.58 11.28 11.3	0 5 24 0 31	11.18 0.08 3.18 0.08 14.88 0.08 19.18 0.28 1.98 4.98 2.58 0.08 3.78 7.48 11.28	43 2 15 51 0 116 2 3 21 33 15 13 23 54 6 18	8.88 0.48 3.18 10.58 0.08 23.88 0.68 4.88 2.78 2.78 11.28 1.28	****	40 2 17 41 0 79 2 3 18 27 18 14 4 12 24 40 6 10	9.0.4.8.8.8.8.8.8.8.8.8.8.8.8.8.8.8.8.8.8	5 0 1 3 0 9 0 0 0 0 0 0 0 0 0 0 0 0 0 0 0	12.5% 0.9% 0.9% 7.0% 11.0% 0.0% 11.0% 0.0% 0.0% 0.0% 0.0%
Dental Care Forced Med Medical Disability Mental Hlth Jail Time Records Sentence Com	0 1 36 0 0 26 5	0.0% 0.2% 5.5% 0.0% 0.0% 4.0% 0.8%	0 0 11 0 0 8 1	0.0% 0.0% 6.8% 0.0% 4.9% 0.6%	0 1 25 0 0 18 4 9	0.0% 0.2% 5.1% 0.0% 0.0% 3.7% 0.8%	* * * * * * * * * *	1 27 0 0 17 3 11	0.2% 0.2% 6.5% 0.0% 0.0% 4.1% 0.7% 2.6%	0 0 0 0 0 0 0	0.0% 0.0% 0.0% 0.0% 0.0% 0.0% 9.1%
TOTALS: % of Submitte % of Answered		100.0% 100.0%	162	100.0% 25.0%	487	100.0% 75.0%	*	417	100.0%	41	N/A 9.8%
Reason for Re Untimely No informal Attachments I SS 4/15	resol		10 (3 (27 (COF-0	6.2%) 1.9%) 16.7%)	Re	cong leve-submit cher page	=	of 1	·		35.2%) 42.6%) 1.9%)

Date of request: 04/15/97:12.39 Summary Period: 23Dec96 thru 23Mar97

Number of Months Found: 3

ADMINISTRATIVE REMEDIES TRACKING DATA REGIONAL OFFICE APPEALS FOR: NORTHEAST REGION

Institution Security Level: Region: NER

Number of Inmates in Population: 19338.9 (average daily over time span)

Filed During Period: 339 Rate Filed Per 100 Inmates: 1.75
Answered During Period: 305 Pending at End of Period: 116
Answered On Time: 305(100.0%) Overdue: 0
Average Time for Response: 18.70 days

	REMEDIES INITIATED * REMEDIES F * Number & Number & * Number &									RESO	LVED
SUBJECT BREAKDOWN	UBJECT Percent REAKDOWN Submedia Submed		Pe	umber & ercent ejected	Pe	umber & ercent iled	* * *	. Pe	umber & ercent nswered	Pe	mber & rcent anted
	0 16 56 0 193 8 4 33 11 10 11 3 16	6.09% 0.9%% 10.05%% 10	14 0 7 31 0 70 4 2 19 4 4 3 2 8 9 10 2 2	6.03 6.03 14.68 14.03 14.03 14.03 14.03 14.03 14.03 14.78 14.78 14.78 14.78 14.78 14.78 14.98	20 0 9 25 0 123 -4 2 14 7 6 8 1 8 15 28 6	0.68 4.18 2.18 1.88 2.48 2.48 4.48 8.38	* * * * * * * * * * * * * *	16 2 11 18 0 109 5 1 14 8 7 8 2 7 8 25 2	5.28 0.68 3.98 5.07 5.07 5.38 4.68 2.36 2.36 2.36 2.38 0.78 0.78 2.38 2.38 2.38	0. 0. 0. 0. 14 1. 1. 1. 0. 0. 0. 0. 7. 0. 0.	0,0% 0.0% 0.0% 11.1% 12.8% 20.0% 7.1% 12.5% 0.0% 0.0% 0.0% 0.0% 0.0% 0.0%
Dental Care Forced Med Medical Disability Mental Hlth Jail Time Records Sentence Com	0 0 31 2 0 33 5 7	0.0% 0.0% 5.6% 0.0% 6.0% 0.9%	0 0 13 1 0 5 1	0.0% 0.0% 6.1% 0.5% 0.0% 2.4% 0.5%	0 0 18 1 0 28 4 6		* * * * * * * * * * * * * * * * * * *	0 0 16 1 0 25 6	0.0% 0.0% 5.2% 0.3% 0.0% 8.2% 2.0% 2.3%	0000000	0.0% 0.0% 0.0% 0.0% 0.0% 0.0%
TOTALS: % of Submitted % of Answered	i:	100.0%	212	100.0% 38.5%	339	100.0%		305	100.0%	27	N/A 8.9%
Reason for Regulation No informal retachments SS 4/15/	resol		12 (3 (15.1%) 5.7%) 1.4%)	Re	cong leve e-submit cher page		of 3	L ,		6.6%) 41.5%) 13.7%)

Summary Period: 23Dec96 thru 23Mar97 Number of Months Found: 3 Date of request: 04/15/97:12.39

ADMINISTRATIVE REMEDIES TRACKING DATA REGIONAL OFFICE APPEALS FOR: SOUTHEAST REGION

Institution Security Level: Region: SER

Number of Inmates in Population: 17564.1 (average daily over time span)

Filed During Period; Answered During Period: Answered On Time: Average Time for Response: 335 Rate Filed Per 100 Inmates: Pending at End of Period: 1.91 121 299 (91.2%) Overdue:

27.28 days

		R	EMEDII	es initi <i>a</i>	TED		*		REMEDIES	RES	OLVED
SUBJECT BREAKDOWN	Pe	mber & ercent ibmitted	Pe	umber & ercent ejected	Pe	mber & ercent iled	* * * *	Pe	umber & ercent nswered	Pe	umber & ercent ranted
Classificatn Non-mail Com Comm Prgms Staff Control Unit DHO Appeals Educatn/Rec Food Operatn Program Legal Mail Srch/Restrnt Spec Housing Transfer UDC Actions Visiting Work Assign	18 1 24 35 0 187 7 3 13 17 12 9 0 7 19 28 2	3.9% 92% 5.2% 5.5% 40.2% 40.5% 1.6% 2.6% 2.6% 1.9% 4.10% 4.1	7 0 2 7 0 61 1 0 4 2 2 1 0 6 14 6 1	5.48 0.588 1.548 5.098 0.158 0.1588 0.1588 0.688 1.5888 0.688 0.688 0.888	11 1 22 28 0 126 6 3 9 15 10 8 0 1 5 22 1	3.36 3.36 4.06 8.06 8.06 8.06 8.96 1.96 2.75 8.48 8.96 8.96 8.96 8.96 8.96 8.96 8.96 8.96 8.96 8.96 8.06		14 2 25 24 0 119 3 1 9 16 13 4 0 2 7 22 3 9	4.3% 0.6%% 7.3%% 0.3%% 0.3%% 0.3%% 4.0%% 4.0%% 1.2%% 0.6%% 0.6%% 0.6%% 0.6%% 0.6%% 0.6%% 0.6%% 0.6%% 0.6%% 0.6%% 0.3%% 0	2 0 1 0 9 0 1 0 0 0 0 0 0 0	14.38 0.08 0.08 0.08 0.08 0.08 0.08 0.08 0
Dental Care Forced Med Medical Disability Mental Hlth Jail Time Records Sentence Com	2 0 32 1 0 26 8 3	0.4% 0.0% 6.9% 0.2% 0.0% 5.6% 1.7% 0.6%	0 0 7 0 0 6 2	0.0% 0.0% 5.4% 0.0% 4.6% 1.5%	2 0 25 1 0 20 6 3	0.6% * * 0.0% * * 0.5% * * 0.0% * * 0.0% * 1.8% * * 0.9% * *		4 0 20 0 0 21 7 3	1.2% 0.0% 6.1% 0.0% 0.0% 6.4% 2.1% 0.9%	1 0 4 0 0 2 0	25.0% 0.0% 20.0% 0.0% 0.0% 9.5% 0.0%
TOTALS: % of Submitted % of Answered		100.0% 100.0%	130	100.0%	335	100.0% * 72.0% *		328	100.0%	22	N/A 6.7%
Reason for Regulation No informal national natio	resol		1(0(3(COF-0	0.8%) 0.0%) 2.3%)	Re	cong leve e-submit ther page:		of :	L	71(35.4%) 54.6%) 54.6%)

Date of request: 04/15/97:12.39 Summary Period: 23Dec96 thru 23Mar97

Number of Months Found: 3

ADMINISTRATIVE REMEDIES TRACKING DATA REGIONAL OFFICE APPEALS FOR: NORTH CENTRAL REGION

Institution Security Level: Region: NCR

Number of Inmates in Population: 15153.522 (average daily over time span)

Filed During Period: Answered During Period: Rate Filed Per 100 Inmates: Pending at End of Period: 558 3.68 583 195 555 (95.2%) Answered On Time; Overdue: 1

Average Time for Response: 33.03 days

		Number & Number & Number & * Number Percent Percent Percent * Percent Submitted Rejected Filed * Answer * 48 5.9% 17 6.6% 3T 5.6% * 43 7.								S RESO	LVED
SUBJECT BREAKDOWN	P	ercent	Pe	ercent	Pe	ercent	* *	Pe	umber & ercent nswered	Pe	mber & rcent anted
Classificatn Non-mail Com Comm Prgms Staff Control Unit DHO Appeals Educatn/Rec Food Operatn Program Legal Mail Srch/Restrnt Spec Housing Transfer UDC Actions Visiting Work Assign	48 6 19 103 0 241 7 6 26 22 25 31 23 51 66 9 20	5.9% 0.7% 2.6% 12.6% 29.6% 0.7% 29.6% 3.7% 3.1% 2.3% 8.1% 1.5	17 3 8 36 0 91 0 1 6 3 7 5 0 9 20 27 25	6.6% 1.2% 3.1% 3.0% 3.0% 35.4% 0.4% 0.4% 2.2% 1.7% 0.5% 7.5% 10.8% 10.8%	31 3 11 67 0 150 7 5 20 19 18 26 1 14 31 39 7	0.5% 2.0% 12.0% 12.0% 12.0% 26.9% 26.9% 3.6% 3.4% 4.7% 25.6% 7.0%	* * * * * * * * * * * * * * *	43 1 11 53 0 191 7 4 18 13 15 28 0 14 35 42 7 20	7.42888888888888888888888888888888888888	2 0 0 0 0 0 14 0 0 0 0 0 0 0 2 0 0	4.0.0% 0.0%%
Dental Care Forced Med Medical Disability Mental Hlth Jail Time Records Sentence Com	4 0 46 2 7 32 7	0.5% 0.0% 5.6% 0.2% 0.9% 3.9% 0.9%	0 0 7 0 3 4 1 2	0.0% 0.0% 2.7% 0.0% 1.2% 1.6% 0.4%	4 0 39 2 4 28 6 11	7.08 7 0.48 7 0,78 7 5.08 7 1.18 7	* * * *	3 0 28 2 2 28 6 12	0.5% 0.0% 4.8% 0.3% 4.8% 1.0% 2.1%	0 0 0 0 0	0.0% 0.0% 0.0% 0.0% 0.0% 0.0%
TOTALS: % of Submitte % of Answered	d:	100.0% 100.0%	257	100.0% 31.5%	558	100.0%		583	100.0%	20	N/A 3.4%
Reason for Re Untimely No informal Attachments SS 4/15	resol		27(106(18(COF-0	10.5%) 41.2%) 7.0%)	Re	cong leve e-submit ther page		of 1	L	9 (107 (10 (3.5%) 41.6%) 3.9%)

Date of request: 04/15/97:12.39 Summary Period: 23Dec96 thru 23Mar97

Number of Months Found: 3

ADMINISTRATIVE REMEDIES TRACKING DATA REGIONAL OFFICE APPEALS FOR: SOUTH CENTRAL REGION

Institution Security Level: Region: SCR

Number of Inmates in Population: 16063.256 (average daily over time span)

Filed During Period: Answered During Period: 224 Rate Filed Per 100 Inmates: Pending at End of Period: 1.39 207 102 204 (98.6%) 0 Overdue:

Answered On Time: Average Time for Response: 32.08 days

		1	REMEDI	ES INITI	ATED			* REMEDIES RESOLVE				
SUBJECT BREAKDOWN	Pe	umber & ercent ubmitted	Pe	umber & ercent ejected	Pe	umber & ercent iled	* * *	Nu Pe Ar	mber & ercent iswered	Pe	mber & rcent anted	
Classificatn Non-mail Com Comm Prgms Staff Control Unit DHO Appeals Educatn/Rec Food Operatn Program Legal Mail Srch/Restrnt Spec Housing Transfer UDC Actions Visiting Work Assign	26 0 12 52 0 100 2 5 8 13 5 1 9 27 25 0 9	7.0% % % % % % % % % % % % % % % % % % %	7 0 5 34 0 30 1 2 1 6 4 2 0 4 11 8 0	50.7008888888888888888888888888888888888	19 0 7 18 0 70 1 3 7 7 1 3 1 5 16 17 0 8	9.50	*****	15 0 5 16 0 63 1 2 4 7 1 4 1 5 13 14 1	7.28 0.08 2.48 7.78 0.48 0.48 1.98 1.98 1.98 1.98 1.98 1.58 1.58 1.58 1.58 1.58 1.58 1.58 1.5	0 0 0 0 0 0 8 0 0 2 1 0 0 0 0 0 0	00000000000000000000000000000000000000	
Dental Care Forced Med Medical Disability Mental Hlth Jail Time Records Sentence Com	3 0 24 0 0 22 2 10	0.8% 0.0% 6.7% 0.0% 6.1% 0.6%	0 0 12 0 0 5 1 2	0.0% 0.0% 8.8% 0.0% 0.0% 3.7% 0.7%	3 0 12 0 0 17 1	1.3% 0.0% 5.4% 0.0% 7.6% 3.6%	* * * * * * * *	3 0 16 0 0 21 1	1.4% 0.0% 7.7% 0.0% 0.0% 10.1% 0.5% 3.4%	0 0 1 0 0 0 0	0,0% 0.0% 6,3% 0.0% 0.0% 0.0%	
TOTALS: % of Submitte % of Answered	d:	100.0% 100.0%	136	100.0% 37.8%	224	100.0% 62.2%	* * *	297	100.0%	17	N/A 8.2%	
Reason for Re Untimely No informal A+tachments SS 4/15	reso		8 (10.3%) 17.6%) 5.9%)	Re	rong leve-submit cher page	t	of 1	_	11 (49 (39 (8.1%) 36.0%) 28.7%)	

Date of request: 04/15/97:12.39 Summary Period: 23Dec96 thru 23Mar97

Number of Months Found: 3

ADMINISTRATIVE REMEDIES TRACKING DATA REGIONAL OFFICE APPEALS FOR: WESTERN REGION

Institution Security Level: Region: WXR

Number of Inmates in Population: 12387.856 (average daily over time span)

Filed During Period: 239 Rate Filed Per 100 Inmates: 1.93
Answered During Period: 228 Pending at End of Period: 72
Answered On Time: 222(97.4%) Overdue: 1

Average Time for Response: 17.19 days

		I	REMEDI	ES INITI	NITIATED				REMEDIES	s RESC	LVED .
SUBJECT BREAKDOWN	P	umber & ercent ubmitted	Pe	umber & ercent ejected	Pe	umber & ercent iled	r r r	Ni Pe	umber & ercent nswered	Pe	mber & ercent canted
Classificatn Non-mail Com Comm Prgms Staff Control Unit DHO Appeals Educatn/Rec Food Operatn Program Legal Mail Srch/Restrnt Spec Housing Transfer UDC Actions Visiting Work Assign	29 0 13 28 0 138 0 3 11 7 -15 10 1 11 19 27 7	7.02% 0.2% 6.02% 0.2% 0.77% 2.77% 2.77% 6.77% 1.2%	6 0 6 14 0 62 0 5 1 11 6 13 12 4	3.68 0.68 0.68 0.68 0.68 0.08 0.08 0.08 0	23 07 14 076 03 66 4 06 15 35	2.9% 5.9% 0.0%	****	20 0 9 14 1 69 1 2 5 6 5 1 0 9 5 1 6 4 4	8.8% 0.9% 6.1% 0.4% 0.9% 0.9% 2.6% 0.9% 2.6% 0.9% 7.8% 1.8%	0 0 0 3 0 0 0 0 0 0	0.0% 0.0% 0.0% 21.4% 0.0% 0.0% 0.0% 0.0% 0.0% 0.0% 0.0% 0
Dental Care Forced Med Medical Disability Mental Hlth Jail Time Records Sentence Com	0 0 6 0 0 1 9	0.0% 0.0% 1.5% 0.0% 0.0% 14.9% 0.2% 2.2%	.0 0 2 0 0 12 0	0.0% 0.0% 1.2% 0.0% 0.0% 7.3% 0.0%	0 4 0 0 48 1 8	0.0% 1.7% 0.0% 0.0%	* * * * * * * * *	_0 0 6 1 0 39 2 9	0.0% 0.0% 2.6% 0.4% 0.0% 17.1% 0.9% 3.9%	0 0 0 0 0 0	0.0% 0.0% 0.0% 0.0% 0.0% 0.0%
TOTALS: % of Submitte % of Answered	d:	100.0% 100.0%	165	100.0% 40.8%	239		* * *	228	100.0%	5	N/A 2.2%
Reason for Re Untimely No informal "tachments SS 4/15	reso:		18 (2 (2 (COF-0	10.9%) 1.2%) 1.2%)	Re	rong lev e-submit ther page		of I	L	14 (14 (84 (8.5%) 8.5%) 50.9%)

PART II

QUARTERLY REPORT - ADMINISTRATIVE REMEDIES FOR COMMUNITY CORRECTIONS

No significant trends noted.

Date of request: 04/15/97:12.46

Summary Period: 23Dec96 thru 23Mar97

Number of Months Found: 3

COMMUNITY CORRECTIONS ADMINISTRATIVE REMEDIES TRACKING DATA CCM FILINGS FOR: All Community Corrections

Number of Inmates in Population: 7179.9322 (average daily over time span) Region:

Filed During Period: Answered During Period: Answered On Time:

33 29 25 (86.2) Rate Filed Per 100 Inmates: 0.46 Pending at End of Period: 61 Overdue: 58

Average Time for Response: 15.61 days

include land for hoppointe.											
*										RESC	DLVED
SUBJECT BREAKDOWN	Pe	nmber & ercent obmitted	Pe	umber & ercent ejected	Pe	mber & ercent lled	* * *	Pe	mber & ercent uswered	Pe	umber & ercent canted
Classificatn Non-mail Com Comm Prgms Staff Control Unit CCM/Major Educatn/Rec Food Operatn Program Legal Mail Srch/Restrnt Spec Housing Transfer CDC/Minor Visiting Work Assign	0 0 31 2 0 0 0 0 0 0 0 0 0 0 0 0	0.05688888888888888888888888888888888888	0 0 4 1 0 0 0 0 0 0 0 0 0 0 0	0.0% 0.0% 57.136% 0.0%%	0 0 27 1 0 0 0 0 0 0 0 0 0	0.0% * * * * * * * * * * * * * * * * * * *		0 0 21 2 0 0 0 0 2 1 0 0 0 0	0.0% 0.0% 72.4% 0.0% 0.0% 0.0% 0.0% 0.0% 0.0% 0.0% 0	0 0 5 1 0 0 0 0 0 0 0 0 0 0 0 0 0	0,0% 0.0% 23.8% 50.0% 0.0% 0.0% 50.0% 0.0% 0.0% 0.0% 0
Dental Care Forced Med Medical Disability Mental Hlth Jail Time Records Sentence Com	0 0 1 0 0 0 0 0 0	0.0% 0.0% 2.5% 0.0% 0.0% 0.0%	0 0 1 0 0 0 0	0.0% 0.0% 14.3% 0.0% 0.0% 0.0% 0.0%	0 0 0 0 0 0	0.08 * * 0.08 * * 0.08 * * 0.08 * * 0.08 * 0.08 * * 0.08 * * *		0 0 0 0 0 1 0	0.0% 0.0% 0.0% 0.0% 0.0% 3.4% 0.0%	0 0 0 0 0 0 0	0.0% 0.0% 0.0% 0.0% 0.0% 0.0%
TOTALS: % of Submitted % of Answered:	i:	100.0%	7	100.0% 17.5%	33	100.0% * 82.5% *		29	100.0%	8	N/A 27.6%
Reason for Rej Untimely No informal r 'tachments 'SS 4/15/	resol		0 (0 (0 (COF-0	0.0) 0.0) 0.0)	Re	cong leve e-submit ther page:		of 1		1 (0 (5 (14.3) 0.0) 71.4)

Date of request: 04/15/97:12.47 Summary Period: 23Dec96 thru 23Mar97

Number of Months Found: 3

COMMUNITY CORRECTIONS ADMINISTRATIVE REMEDIES TRACKING DATA REGIONAL OFFICE APPEALS FOR: All Community Corrections

Number of Inmates in Population: 7179.9322 (average daily over time span) Region:

Filed During Period: 32 Rate Filed Per 100 Inmates: 0.45
Answered During Period: 31 Pending at End of Period: 8
Answered On Time: 30(96.8) Overdue: 0

Average Time for Response: 26.10 days

		RE	MEDI	ES INITIA	* REMEDIES RESOLVED						
SUBJECT BREAKDOWN	Pe	umber & ercent ubmitted	P	umber & ercent ejected	Pe	umber & ercent iled	* * *	Number & Percent Answered	Pe	Number & Percent Granted	
Classificatn Non-mail Com Comm Prgms Staff Control Unit CCM/Major Educatn/Rec Food Ir-+ Operatn J Program L 1 Mail Srch/Restrnt Spec Housing Transfer CDC/Minor Visiting Work Assign	0 0 2 0 0 4 0 0 0 0 0 0 0 0 0 0 0 0 0 0	0.0% 0.0% 0.0% 0.0% 0.0% 0.0% 0.0% 0.0%	0 0 2 0 0 12 0 0 0 1 0 0 0 0 1 0 0 0 0 0	0.088888888888888888888888888888888888	0 0 0 0 0 28 0 0 0 0 1 0 0 0 0 0 0 0 0 0 0 0 0 0 0	0,0% * * * * * * * * * * * * * * * * * * *		0 0.0% 0 0.0% 1 3.2% 0 0.0% 0 0.0% 27 87.1% 0 0.0% 0 0.0% 0 0.0% 0 0.0% 0 0.0% 0 0.0% 0 0.0% 0 0.0% 0 0.0% 0 0.0% 0 0.0% 0 0.0% 0 0.0% 0 0.0% 0 0.0% 0 0.0%	000200000000000000000000000000000000000	0.0% 0.0% 0.0% 0.0% 0.0% 0.0% 0.0% 0.0%	
Dental Care Forced Med Medical Disability Mental Hlth Jail Time Records Sentence Com	0 0 0 0 0 1 0	0.0% 0.0% 0.0% 0.0% 2.0% 0.0%	00000000	0.0% 0.0% 0.0% 0.0% 0.0% 0.0%	0 0 0 0 0 1 0	0.0% * 0.0% * 0.0% * 0.0% * 0.0% * 0.0% *		0 0.0% 0 0.0% 0 0.0% 0 0.0% 0 0.0% 1 3.2% 0 0.0%	0 0 0 0 0 0	0.0% 0.0% 0.0% 0.0% 0.0% 0.0%	
TOTALS: % of Submitted % of Answered:		100.0% 100.0%	17	100.0% 34.7%	32	100.0% * 65.3% *		31 100.0%	2	N/A 6.5%	
Reason for Rejection: Untimely No informal resolution Attachments KT'SS 4/15/1997 12:47			2 (0 (17.6) 11.8) 0.0)	Re	cong leve e-submit ther page:		of 1	7 (11.8) 41.2) 17.6)	

Summary Period: 23Dec96 thru 23Mar97 Number of Months Found: 3 Date of request: 04/15/97:12.46

COMMUNITY CORRECTIONS ADMINISTRATIVE REMEDIES TRACKING DATA CENTRAL OFFICE APPEALS FOR: All Community Corrections

Number of Inmates in Population: 7179.9322 (average daily over time span) Region:

Rate Filed Per 100 Inmates: 0.06 Pending at End of Period: Filed During Period:
Answered During Period: 4

6 1 6(100.0) Answered On Time: Overdue: 0

Average Time for Response: 32.33 days

	REN	MEDIES INITIATI	SD . *	KENEDIEC KEDUEVED				
SUBJECT BREAKDOWN	Number & Percent Submitted	Number & Percent Rejected	Number & * Percent * Filed *	Number & Percent Answered	Number & Percent Granted			
Classificath Non-mail Com Comm Prgms Staff Control Unit CCM/Major Educatn/Rec Food Tot Operatn Program Al Mail Srch/Restrnt Spec Housing Transfer CDC/Minor Visiting Work Assign	0 0.0% 0 0.0% 2 28.6% 0 0.0% 0 0.0% 0 0.0% 0 0.0% 0 0.0% 0 0.0% 0 0.0% 0 0.0% 0 0.0% 0 0.0% 0 0.0% 0 0.0% 0 0.0% 0 0.0% 0 0.0% 0 0.0% 0 0.0% 0 0.0% 0 0.0%	0 0.0% 0 0.0%	0 0.0% * 0 0.0% * 2 50.0% * 0 0.0% * 0 0.0% * 0 0.0% * 0 0.0% * 0 0.0% * 0 0.0% * 0 0.0% * 0 0.0% * 0 0.0% * 0 0.0% * 0 0.0% * 0 0.0% * 0 0.0% * 0 0.0% * 0 0.0% * 0 0.0% *	0 0.0% 0 0.0% 0 0.0% 0 0.0% 0 0.0% 0 0.0% 0 0.0% 0 0.0% 0 0.0% 0 0.0% 0 0.0% 0 0.0% 0 0.0% 0 0.0% 0 0.0% 0 0.0%	0 0.0% 0 0.0% 0 0.0% 0 0.0% 0 0.0% 0 0.0% 0 0.0% 0 0.0% 0 0.0% 0 0.0% 0 0.0% 0 0.0% 0 0.0% 0 0.0% 0 0.0% 0 0.0% 0 0.0%			
Dental Care Forced Med Medical Disability Mental Hlth Jail Time Records Sentence Com	0 0.0% 0 0.0% 0 0.0% 0 0.0% 0 0.0% 0 0.0% 1 14.3% 0 0.0%	0 0.0% 0 0.0% 0 0.0% 0 0.0% 0 0.0% 0 0.0% 0 0.0%	0 0.0% * 0 0.0% * 0 0.0% * 0 0.0% * 0 0.0% * 0 0.0% * 1 25.0% * 0 0.0% *	0 0.0% 0 0.0% 0 0.0% 0 0.0% 0 0.0% 1 16.7% 1 16.7%	0 0.0% 0 0.0% 0 0.0% 0 0.0% 0 0.0% 0 0.0% 0 0.0%			
TOTALS: % of Submitted: % of Answered:	7 100.0%	3 100.0% 42.9%	* 4 100.0% * 57.1% *	6 100.0% 100.0%	0 N/A 0.0%			
Reason for Reject Untimely No informal res Attachments V-'SSS 4/15/19		2(66.7) 0(0.0) 0(0.0) F-0	Wrong level Re-submit Other page: 1	of 1	0(0.0) 1(33.3) 2(66.7)			

LLB QUARTERLY STATISTICS

APRIL 1, 1997 - JUNE 30, 1997

OTHER CASES

Туре	Total	Received	Affirmed/Dismissed	Reversed	Awaiting Decision	Settled
MSPB	4	0	1	-	3	· -
ARB	1	-	-	-	1	-
OSC	3	3	-	-	-	• •
AGP	0	-	-	-	-	-
COURT	1	-	-	_	1	•
TOTALS	9	3	1	0	5	0

LLB QUARTERLY STATISTICS

APRIL 1, 1997 - JUNE 30, 1997

EQUAL EMPLOYMENT OPPORTUNITY COMPLAINTS

Regions	Total	Rec'd.	Closed	Stl.	AJ Disc.	AJ N.Disc.	CAO Disc.	CAO N.Disc.	Awaiting Decision	Hrng. W/D by Compl.	Remand
NER	22	7	0	0	-	-	0	0	1	0	-
NCR	23	3	1	0	-	0	-	0	2	0	
MXR	18	0	0	0	-	-	-	0	2	0	-
SER	15	3	2	1	-	0	0	0	2	0	1
SCR	17	0	2	0		0		-	1	0	0
WRO	9	0	2	-	:-	-	-	0	1	-	-
СО	4	0	0	0	_	-	-	0	-	-	-
MSTC	0	0	0	-	-	-	-	-	· -		-
TOTALS	108	13	7	1	0	0	0	0	9	0	1

LLB QUARTERLY STATISTICS

APRIL 1, 1997 - JUNE 30, 1997

UNFAIR LABOR PRACTICES

FEDERAL LABOR RELATIONS BOARD

Regions	Total	Received	Dismissed Withdrawn	Settled	*ALJ V.	**ALJ N.V.	FLRA V.	FLRA N.V.	Awaiting Decision
NER	10	6	0	0	-	-		-	0
NCR	53	14	6	2	-	_	-	-	24
MXR	10	4	2	2	_	-	-	-	-
SER	1	3	3	0	-	•	-	-	-
SCR	28	21	5	0	-	-	-	-	5
WRO	11	4	1	2	-	-	-	-	-
СО	3	1	1	0	-	-	-	-	-
MSTC	0	0	2	0	-	_		-	-
TOTALS	116	53	20	6	0	0	0	0	29

^{*}V - Violation of Labor Statute

^{**} N.V. - No Violation of Labor Statute

⁺Includes Glynco

1997 QUARTERLY LITIGATION REPORT THIRD QUARTER

I. <u>SIGNIFICANT HEARINGS AND TRIALS</u>

NORTHEAST REGION

Colon v. Menifee, Appeal No. 96-7588 (3d Cir.) - Oral argument was heard on May 9, 1997 in our appeal from the grant of a habeas corpus petition. Petitioner Jimmy Colon, 19968-038, challenged the Bureau's decision that his conviction for felon in possession of a firearm under 18 U.S.C. § 922(g) was a crime of violence precluding him from early reduction consideration under 18 U.S.C. § 3621(e). The district court held that the Bureau was not entitled to conclude that the possession of a firearm by a felon is a crime of violence for purposes of 18 U.S.C. § 3621(e) eligibility. The Third Circuit focused on the nature of deference the court should accord the interpretation of the Bureau. No decision has been issued.

Roussos v. Menifee, No. 97-7011 (3d Cir.) - On July 8, 1997, oral argument was held in a 18 U.S.C. § 3621(e) case. Inmate Victor Roussos, Reg. No. 30950-054, filed a petition for writ of habeas corpus challenging his ineligibility for early release under 18 U.S.C. § 3621(e). Because of a two point enhancement for a firearm in connection with a drug offense. The district court denied the petition and upheld the BOP interpretation. No decision has been issued.

Pollard v. Secor, et. al, 95 Civ. 5599 (E.D.PA.), FCI Schuylkill. Jury trial was held on June 23 and 24, 1997 in this <u>Bivens</u> case. Inmate Rodney Pollard, Reg. No. 14640-050, alleged that he was improperly placed in administrative detention and then transferred as a result of the practice of his religion. At beginning of trial, Judge Ludwig granted a renewed motion to dismiss administrative detention claim on basis of <u>Sandin</u> and a recent Third Circuit case. After one hour deliberations, the jury returned a verdict in favor of all defendants.

Gibbons v. United States, CV-95-4654 (S.D.N.Y.), MCC N.Y. This FTCA case went to trial on April 8, 1997. Inmate Gary Gibbons, 34115-054, alleged that he injured his hand as a result of using defective and dangerous weight lifting equipment at MCC N.Y. and sought \$300,000 in damages. The court ruled in favor of the United States.

Palmer v. United States, CV-95-383 (M.D.PA.) - This Federal Tort Claims Act case was filed by Inmate Lovell Palmer, 23307-083, who alleged that he slipped and fell in January 1994 at USP Lewisburg. His administrative tort claim was for \$1000. In his complaint, he requested damages in excess of \$25,000. We moved

for partial summary judgment against the United States in the amount of \$1000. The judge granted our request for a bifurcated trial limited to the issue of whether the inmate can claim damages above that requested in his administrative claim. This part of the trial was held on January 15, 1997. No decision has yet been rendered.

II. SETTLEMENTS AND AWARDS

MID ATLANTIC REGION

<u>Venus Michels v. USA</u>, FMC Lexington - Plaintiff, who alleged she was coerced into sexual contact with ex-correctional officer Eddie Smith, accepted a final settlement of \$150,000. This is the final civil case arising out of the actions of Eddie Smith.

<u>Lydia K. Porter v. USA</u>, FMC Lexington - Plaintiff, who alleged negligent care by BOP staff after she had a tooth extraction and developed a serious infection, accepted a final settlement offer of \$30,000.

NORTH CENTRAL REGION

Perse v. United States, FCI Englewood - Plaintiff is the wife of a deceased Colorado Department of Corrections (CDOC) staff member who died in a rappelling accident. BOP staff members were present to assist the CDOC in conducting its training program and the plaintiff has alleged that their negligence was the cause of her husband's death. Plaintiff's rappelling expert has provided a very strong opinion pointing toward BOP staff negligence in the accident. The BOP concurred in the settlement of this case for \$750,000.

Lang v. United States, FMC Rochester - Hybrid <u>Bivens/FTCA</u> case alleging a failure to protect. Lang was assaulted by his cellmate within two hours of arriving at FMC. The plaintiff suffered significant personal injury. The case settled as a FTCA claim for \$300,000.

NORTHEAST REGION

<u>Hammed v. United States</u>, FCI Otisville - Federal Tort Claims Act property claim settled for \$120.00.

<u>Dennie v. Teague</u>, FCI Ray Brook - Inmate Akali Dennie, 11762-014, filed <u>Bivens</u> case alleging failure to protect him from assault by another inmate. Case converted into an FTCA and settled for \$5000.00.

<u>Mulligan v. United States</u>, FCI Schuylkill - Inmate Francis Mulligan, Reg. No. 31580-066, filed FTCA case alleging he slipped and fell due to staff negligence in maintaining a clear sidewalk, and that the fall caused one of his pacemaker wire leads to tear from his heart, requiring surgical repair. Our medical expert confirmed that the fall may have caused the wire to separate. The case settled for \$4,000.00.

<u>Curtis v. United States</u>, FCI Fairton - FTCA case regarding delay in medical treatment which occurred as a result of the institution transfer of the inmate Plaintiff, Glenn Curtis, Reg. No. 44293-066. The case settled for \$45,000.00.

WESTERN REGION

<u>Graham v. USA</u>, FCI Dublin - FTCA action in which an inmate was hit by a roll of roofing material that fell through the roof of food service at FCI Dublin. The matter settled for \$3,500.00.

Asberry v. BOP, MDC Los Angeles - EEO action in which an employee was discharged from MDC Los Angeles after episodes indicating he was unable to perform his duties. He asserted that he was the victim of retaliation for assisting female employees in reporting sexual harassment. The jury awarded him \$500,000.00 and the United States settled for a total of \$280,000.00, inclusive of attorneys fees.

<u>Moracco v. Reno</u>, FCI Safford - FTCA action in which a former inmate at FCI Safford complained that he was injured when he fell from a van while in leg irons and other restraints. The United States Attorneys Office in Tucson agreed to settle for \$12,363.00.

III. PENDING CASES OF INTEREST

CENTRAL OFFICE

Estate of Kenneth Michael Trentadue, et al. v. United States, et al.,

CIV-97-849L (WD/OK) - Action involves death of an inmate at FTC Oklahoma City in August 1995. Inmate's family believes staff murdered the inmate and that Bureau of Prisons' officials are now covering up the incident. Plaintiff asserts both <u>Bivens</u> and FTCA theories.

NORTH CENTRAL REGION

Garrett v. Hawk, Case No. 96-1429, 10th Cir. Court of Appeals, FCC Florence. The district court dismissed sua sponte a <u>Bivens</u> action for failure to exhaust administrative remedies. On appeal, the Court of Appeals requested a brief from the government as to whether the exhaustion requirement of the Prison Litigation Reform Act (PLRA) (42 USC § 1997e(a)) applies to <u>Bivens</u> actions.

FCI Greenville Disturbance Cases. Eleven similar <u>Bivens</u> cases containing allegations against staff at FCI Greenville alleging excessive use of force in the aftermath of the October, 1995 disturbance have been filed by inmates. The Department of Justice

has been closely examining these actions to determine whether representation should be granted to individual BOP employees.

LITIGATION - 1997 3F

3RD QUARTER REPORT

LOC	NUM	HC	FTC	BIV	ОТН	ANS	PEN	CLD	н/т	AWD	SET	AWD/SET
MXR	45	22	4	16	3	47	339	63	5	0	2	\$180,000
NCR	77	51	5	19	8	0	333	7	1	0	1	\$750,000
NER	63	22	11	19	10	27	600	36	15	0	4	0
SCR	66	40	6	17	3	60	171	40	10	0	0	0
SER	43	23	4	10	6	30	726	39	0	0	Ö .	0
WXR	57	44	2	8	3	26	352	40	1	1	2	\$296,863
СО	26	1	4	6	0	18	192	8	7	0	0	0
TOT	377	203	36	95	33	208	2,713	233	39	1	9	\$1,226,863

DEFINITIONS

LOC - Location

NUM - Total Number of Lawsuits Filed in Quarter

HC - Number of Habeas Corpus Actions Filed in Quarter

FTC - Number of FTCA Actions Filed in Quarter

BIV - Number of Bivens Actions Filed in Quarter

OTH - Other Actions Filed in Quarter

ANS - Number of Litigation Reports Completed

PEN - Number of Actions Pending

CLD - Number of Actions Closed

H/T - Number of Hearings or Trials (Narrative Analysis Follows)

AWD - Number of Awards (Narrative Analysis Follows)

SET - Number of Settlements (Narrative Analysis Follows)

AWD/SET - Amount of Settlements and Awards

LITIGATION ANALYSIS

The total number of lawsuits filed decreased by 46 from last quarter, the total dollar amount for cases settled increased due to one case in the NCRO.

QUARTERLY REPORT - ADMINISTRATIVE REMEDIES

APRIL THRU JUNE 1997

Administrative Remedy data is provided directly from the Key Indicator (KI/SSS) system. The first three of the attached reports show information on institution filings, regional appeals, and central office appeals aggregated for the Bureau as a whole (BOP - All Institutions). The remaining six reports display by region aggregate information in regional appeals filed by inmates in all institutions in that particular region.

Administrative Remedy data for Community Corrections is provided in Part II of this Quarterly Report.

Some observations about the data in the attached reports are as follows.

- o The total number of filings for this quarter showed an increase at all levels. Institution filings went from 3,753 to 3,873, regional appeals from 2,182 to 2,448 and central office appeals from 899 to 940.
- o Grant rates for this quarter increased at the regional and central office levels, and decreased at the institution level. The grant rate at the institution level for this quarter was 13.2%, compared to 14.6% last quarter. The grant rate at the regional office level was 7.9%, compared to 6.4% the previous quarter. The grant rate at the central office level was 1.4%, compared to .7% the previous quarter.
- o Staff Complaints again surpassed UDC Actions as the highest category at the institution level and increased from the previous quarter (15.1% or 568 of the 3,753 filed compared to 15.8% or 611 of the 3,873 filed this quarter).

- o UDC Actions was the second highest category at the institution level. UDC Actions made up 14.5%, or 562 of the 3,873 requests filed. Last quarter, UDC Actions also ranked as the second highest category at 13.2% or 496 of the 3,753 requests filed.
- o Other categories in the top ten at the institution level were: Medical (9.4%), Institution Operations (7.5%), Classification (6.8%), Institution Programs (5.0%), Work Assignments (4.9%), Special Housing (4.8%), Jail Time (4.6%), and Transfer (4.4%). The categories in the top ten remained fairly constant. However, Special Housing complaints, which had ranked in the top ten for most of 1996 and did not make the top ten for the two past quarters, was in the top ten this quarter. Community Programs, which had appeared in the top ten for the three past quarters due to inmates being denied early release eligibility based on ineligibility for community programs, did not make the top ten this quarter.
- o The highest number of regional appeals (572) was filed in the North Central Region, which has the fifth lowest number of inmates (15,232). The lowest number of appeals (252) was filed in the Western Region, which has the lowest number of inmates (12,719). The Northeast Region had the second highest number of appeals filed (487), with the highest number of inmates (19,218).
- o The highest percentage of grants at the regional office level was in the South Central Region (11.0% or 29). Thirteen of the 29 grants were in the UDC Actions category. The second highest percentage of grants was in the Mid-Atlantic Region (10.7% or 58). Twenty-two of the 58 grants were in the DHO Appeals category. The lowest number of grants (5 or 1.8%) was in the Western Region, which also has the lowest number of appeals.
- o At the central office level, filings for DHO appeals was the highest category (20.4% or 192). This is about the same (22.1% or 199) as last quarter.
- o For central office appeals, Jail Time was the second highest category (15.2%, or 143). The remaining categories in the top five were: Staff (9.3% or 87), Medical (8.7% or 82), and Classification (7.7% or 72).

o At the central office level, the response time was 32.95 days, compared to 33.40 days the previous quarter. This reflects the extended period of time ISM and Medical are taking to respond to their respective appeals. Also, cases referred to the LCI Branch for early release eligibility, compassionate release, and religious issues are taking an extended period of time to be returned for response due to the complexity of the issues. At the regional office level, the response time was 27.07 days. At the institution level, the response time was 19.79 days.

PART II

QUARTERLY REPORT - ADMINISTRATIVE REMEDIES FOR

COMMUNITY CORRECTIONS

No significant trends noted.

Date of request: 07/11/97:08.37 Summary Period: 24Mar97 thru 22Jun97

Number of Months Found: 3

ADMINISTRATIVE REMEDIES TRACKING DATA CENTRAL OFFICE APPEALS FOR: BOP ALL INSTITUTIONS

Institution Security Level: Region: BOP

Jumber of Inmates in Population: 98852.18 (average daily over time span)

Filed During Period: 940 Rate Filed Per 100 Inmates: 0.95
Answered During Period: 959 Pending at End of Period: 391
Answered On Time: 871(90.8%) Overdue: 38

verage Time for Response: 32.95 days

		RE	EMEDI	es initi <i>a</i>	*	KENEDIES KESCHVED						
SUBJECT BREAKDOWN	Number & Number & Percent Percent Submitted Rejected			ercent	Number & Percent Filed			Pe	umber & ercent nswered	Pe	Number & Percent Granted	
Classificath Non-mail Com Comm Prgms Ctaff Control Unit CHO Appeals Educatn/Rec Cood Ins perath Ins rogram Legal Cail Crch/Restrnt Cpec Housing Cransfer CDC Actions Cisiting Cork Assign	104 148 141 5 328 11 14 50 52 43 46 3 41 79 87 22 29	7.13 90.13 90.13 1.02 1.02 1.02 1.03 1.03 1.03 1.03 1.03 1.03 1.03 1.03	32 1 23 54 3 136 2 6 15 27 17 13 0 16 33 35 9	6.2888888888888888888888888888888888888	72 0 25 87 2 192 9 8 35 25 26 33 25 46 52 13 20	7.08*** 0.78*** 2.32**** 9.24*** 20.48*** 10.98**** 20.58** 21.58* 21.58* 21.58* 21.58		81 2 25 100 0 192 8 4 41 40 28 36 50 54 14 24	8020.8432988888888888888888888888888888888888	1 0 0 2 0 1 0 0 0 0 0 0 0 0 0	1.0% 0.0% 0.0% 0.0% 0.0% 0.0% 0.0% 0.0%	
Pental Care Forced Med Redical Pisability Rental Hlth Fail Time Records Rentence Com	7 114 2 5 185 10 29	0.5% 0.1% 7.8% 0.1% 0.3% 12.7% 0.7% 2.0%	3 1 32 0 1 42 1 6	0.6% 0.2% 6.2% 0.0% 0.2% 8.1% 0.2%	4 0 82 2 4 143 9 23	0.4% * 0.0% * 8.7% * 0.2% * 15.2% * 1.0% * 2.4% *		5 1 50 1 2 141 10 22	0.5% 0.1% 5.2% 0.1% 0.2% 14.7% 1.0% 2.3%	0 0 2 0 0 3 0 1	0.0% 0.0% 4.0% 0.0% 0.0% 2.1% 0.0% 4.5%	
'OTALS: of Submitted of Answered		100.0% 100.0%	517	100.0% 35.5%	940	100.0% * 64.5% *		959	100.0%	13	N/A 1.4%	
No informal resolution 10(1.9%) Re-submit 24								21.9%) 47.4%) 18.0%)				

Date of request: 07/11/97:08.37 Summary Period: 24Mar97 thru 22Jun97 Number of Months Found: 3

ADMINISTRATIVE REMEDIES TRACKING DATA REGIONAL OFFICE APPEALS FOR: BOP ALL INSTITUTIONS

Institution Security Level: Region: BOP

Number of Inmates in Population: 98852.18 (average daily over time span)

Filed During Period: Answered During Period: 2448 Rate Filed Per 100 Inmates: 2.48 2483[.] Pending at End of Period: 862 Answered On Time: 2399 (96.6%) Overdue: 15

\verage Time for Response: 27.07 days

		RE	MEDII	ES INITI	*	KEMEDIES KESOHVED					
SUBJECT BREAKDOWN	Number & Number & Percent Percent Submitted Rejected			ercent	Number & Percent Filed			* Number & * Percent * Answered			umber & ercent ranted
Classificath Jon-mail Com Comm Prgms Staff Control Unit DHO Appeals Educatn/Rec Food In perath In rogram Legal Mail Grch/Restrnt Spec Housing Cransfer DC Actions Jisiting Jork Assign	207 12 119 383 3 1080 27 37 129 105 99 73 13 110 140 284 52 76	6.1% 0.4% 3.5% 11.3% 0.7% 11.8	65 2 41 151 0 277 5 6 31 21 30 21 36 58 75 16 15	6.23888888888888888888888888888888888888	142 10 78 232 3 803 22 31 98 84 69 52 10 74 82 209 36 61	******** 0.42%********* 9.18%********* 1.04%*********** 1.04%************************************	:	154 85 259 803 19 27 101 84 53 7 57 84 221 37	6.344138814957 10.381431334957 10.30143220.3812	13 1 3 10 0 70 0 6 3 2 2 0 1 6 56 1 3	8.435%%%%%%%%%%%%%%%%%%%%%%%%%%%%%%%%%%%%
Dental Care Forced Med ledical Disability lental Hlth Jail Time Records Sentence Com	14 198 4 10 161 14 52	0.4% 0.0% 5.8% 0.1% 0.3% 4.7% 0.4% 1.5%	5 0 51 0 2 33 3 8	0.5% 0.0% 5.3% 0.2% 0.2% 0.3% 0.3%	9 1 147 4 8 128 11 44	0.48 * * 0.08 * * 0.28 * * 0.38 * * 5.28 * * 1.88 * *		9 1 149 4 8 131 14 41	0.4% 0.0% 6.0% 0.2% 0.3% 5.3% 0.6%	0 0 8 0 0 8 1 3	0.0% 0.0% 5.4% 0.0% 0.0% 6.1% 7.1% 7.3%
COTALS: of Submitte of Answered		100.0% 100.0%	955	100.0% 28.1%	2448	100.0% * 71.9% *	24	183	100.0% 100.0%	197	N/A 7.9%
Reason for Rejection: Untimely No informal resolution Attrahments II/ 7/11/1997 8:37 COM				9.5%) 9.1%) 6.8%)	Re	cong leve -submit her page:		Ē 1		104 (348 (257 (36.4%)

Date of request: 07/11/97:08.37 Summary Period: 24Mar97 thru 22Jun97

Number of Months Found: 3

ADMINISTRATIVE REMEDIES TRACKING DATA INSTITUTION FILINGS FOR: BOP ALL INSTITUTIONS

Institution Security Level: Region: BOP

Number of Inmates in Population: 98852.18 (average daily over time span)

Filed During Period: 3873 Rate Filed Per 100 Inmates: 3.92 Inswered During Period: 3916 Pending at End of Period: 1249 Inswered On Time: 3652(93.3%) Overdue: 301

Average Time for Response: 19.79 days

•		RE	MEDI	ES INITI		k k	REMEDIE	S RESC	DLVED		
SUBJECT BREAKDOWN	Number & Number & Percent Percent Submitted Rejected			Pe	Number & Percent Filed			umber & ercent nswered	Number & Percent Granted		
Classificatn Non-mail Com Comm Prgms Staff Control Unit DHO Appeals Educatn/Rec Food In: peratn In: rogram Legal Hail Srch/Restrnt Spec Housing Cransfer DC Actions Visiting Nork Assign	322 26 189 737 5 75 71 104 343 222 210 118 17 267 216 726 87 241	6.5.9.8.8.8.8.8.8.8.8.8.8.8.8.8.8.8.8.8.8	57 3 24 126 2 63 8 16 54 27 49 23 80 44 164 10 50	602130601535208488888888888888888888888888888888888	265 23 165 611 3 12 63 88 289 195 161 95 172 562 77 191	045001275420445 144.5	*********	285 27 166 604 3 9 66 80 285 214 161 102 17 186 179 548 82 187	7.3888888888888888888888888888888888888	33 2 16 84 1 2 4 18 29 24 20 8 0 23 20 71 9	11.6% 7.4% 9.6% 13.9% 33.3% 22.2% 6.1% 22.5% 10.2% 11.2% 12.4% 0.0% 12.4% 11.0% 11.0%
Dental Care Forced Med Medical Disability Mental Hlth Jail Time Records Sentence Com	34 0 426 9 18 194 45 83	0.7% 0.0% 8.9% 0.2% 0.4% 4.1% 0.9%	3 0 62 1 5 17 7 15	0.3% 0.0% 6.8% 0.1% 0.5% 1.9% 0.8%	31 0 364 8 13 177 38 68	0.0% 9.4% 0.2% 0.3% 4.6% 1.0%		32 0 372 11 13 169 41 77	0.8% 0.0% 9.5% 0.3% 4.3% 1.0%	11 0 82 3 4 17 10 4	34.4% 0.0% 22.0% 27.3% 30.8% 10.1% 24.4% 5.2%
FOTALS: of Submitted of Answered		100.0% 100.0%	912	100.0% 19.1%	3873	100.0% 80.9%	* * *	3916	100.0%	516	N/A 13.2%
							6.9%) 32.7%) 24.2%)				

Date of request: 07/11/97:08.40 Summary Period: 24Mar97 thru 22Jun97

Number of Months Found: 3

ADMINISTRATIVE REMEDIES TRACKING DATA REGIONAL OFFICE APPEALS FOR: MID ATLANTIC REGION

Institution Security Level: Region: MXR

Number of Inmates in Population: 16422.31 (average daily over time span)

Filed During Period: 446 Rate Filed Per 100 Inmates: 2.72
Answered During Period: 541 Pending at End of Period: 155
Answered On Time: 488(90.2%) Overdue: 1

Average Time for Response: 32.27 days

		RE	MEDII	ES INITIA	*	* REMEDIES RESOLVED *						
SUBJECT BREAKDOWN	Pe	mber & ercent ubmitted	Number & Percent Rejected		Pe	mber & ercent lled	* * *	Pe	umber & ercent nswered	P€	Number & Percent Granted	
Classificath Non-mail Com Comm Prgms Staff Control Unit OHO Appeals Educatn/Rec Cood In perath In rogram Legal Mail Crch/Restrnt Spec Housing Cransfer DDC Actions Visiting Nork Assign	48 4 30 67 1 136 8 11 26 31 15 10 21 29 77 8 17	7.88 0.78 4.98 10.28 1.88 2.38 4.18 5.148 0.28 1.68 1.68 1.68 1.68 1.38	15 1 9 34 0 21 2 1 11 4 3 4 1 5 12 17 3 4	9.08 0.68 5.48 20.08 12.68 1.68 1.68 2.88 2.68 3.08 1.28 1.28 2.88 2.88 3.28 1.28 2.88	33 321 33 1 115 6 10 15 27 12 6 0 16 17 60 5	18888888888888888888888888888888888888	*****	41 3 24 46 1 142 3 8 19 31 10 8 0 17 19 73 7 26	7.6%%%%%%%%%%%%%%%%%%%%%%%%%%%%%%%%%%%%	2 0 1 0 0 22 0 0 1 1 0 0 0 3 19 0 3	4.9% 0.0% 4.2% 0.0% 0.0% 15.5% 0.0% 5.3% 0.0% 0.0% 0.0% 15.8% 0.0% 15.8%	
Dental Care Forced Med Medical Disability Mental Hlth Mail Time Mecords Mental Care	2 0 37 0 3 17 2 12	0.3% 0.0% 6.0% 0.5% 2.8% 0.3%	1 0 9 0 1 4 1	0.6% 0.0% 5.4% 0.6% 2.4% 0.6%	1 0 28 0 2 13 1 8	6.3% 0.0% 0.4% 2.9% 0.2%	* * *	1 0 32 0 1 18 2 9	0.2% 0.0% 5.9% 0.0% 0.2% 3.3% 0.4%	0 0 3 0 0 1 0 2	0.0% 0.0% 9.4% 0.0% 0.0% 5.6% 0.0% 22.2%	
OTALS: of Submitted of Answered	d:	100.0% 100.0%	167	100.0% 27.2%	446	, 2 . 0 0		541	100.0%	58	N/A 10.7%	
Reason for Rejection: Untimely No informal resolution Attrohments II/ 7/11/1997 8:41 COF				3.6%) 1.8%) 13.8%)	Re	cong lev -submit her page:		of 1			17.4%) 35.9%) 7.2%)	

Date of request: 07/11/97:08.40 Summary Period: 24Mar97 thru 22Jun97

Number of Months Found: 3

ADMINISTRATIVE REMEDIES TRACKING DATA REGIONAL OFFICE APPEALS FOR: NORTHEAST REGION

Institution Security Level: Region: NER

Number of Inmates in Population: 19218.163 (average daily over time span)

Filed During Period: 487 Rate Filed Per 100 Inmates: 2.53
Answered During Period: 460 Pending at End of Period: 162
Answered On Time: 459(99.8%) Overdue: 0

Average Time for Response: 22.92 days

		RE	MEDI	ES INITIA	TED	•	*		REMEDIES	RESO	LVED
SUBJECT BREAKDOWN	Pe	mber & rcent bmitted	Pe	umber & ercent ejected	P€	nmber & ercent lled	* * * * *	Pe	umber & ercent nswered	Pe	mber & ercent anted
Classificath Non-mail Com Comm Prgms Staff Control Unit DHO Appeals Educatn/Rec Food In perath Ins Program Legal Mail Srch/Restrnt Spec Housing Fransfer JDC Actions Visiting Vork Assign	40 3 17 57 1 252 3 10 21 16 26 19 18 41 17	6.18 0.66228888888888888888888888888888888888	13 0 9 17 0 57 0 5 10 5 12 5 4	7.0590.1009988888888888888888888888888888888	27 3 8 40 1 195 3 10 16 11 16 14 4 14 10 29 12 13	5.5% * * * * * * * * * * * * * * * * * * *	3	30 81 82 39 11 7 10 14 2 15 31 11	60.7926888888888888888888888888888888888888	3 0 1 1 0 12 0 0 0 0 0 0 0 1 0	10.0% 0.0% 12.4% 0.6% 0.0% 0.0% 0.0% 0.0% 0.0% 0.0% 0.0
Dental Care Forced Med Aedical Disability Aental Hlth Jail Time Records Bentence Com	2 0 36 3 2 22 4 8	0.3% 0.0% 5.5% 0.5% 0.3% 3.3% 0.6%	0 0 10 0 0 5 1	0.0% 0.0% 5.0% 0.0% 0.9% 0.0%	2 0 26 3 2 17 3 8	0.48 * * 0.08 * * 0.68 * * 0.48 * * 0.68 * * 1.68 * *		2 0 24 2 2 2 2 2 7	0.4% 0.0% 5.2% 0.4% 4.8% 0.7% 1.5%	0 0 1 0 0 3 0	0.0% 0.0% 4.2% 0.0% 0.0% 13.6% 0.0%
TOTALS: of Submitted of Answered:	1:	100.0% 100.0%	172	100.0% 26.1%	487	100.0% * 73.9% *	4	60	100.0%	30	N/A 6.5%
Reason for Rej Untimely No informal r At haments II, 7/11/	resol		3 (14 (19.2%) 1.7%) 8.1%)	Re	ong level -submit her page: 1		1			1.7%) 40.7%) 26.2%)

ate of request: 07/11/97:08.40 Summary Period: 24Mar97 thru 22Jun97

Number of Months Found: 3

ADMINISTRATIVE REMEDIES TRACKING DATA REGIONAL OFFICE APPEALS FOR: SOUTHEAST REGION

nstitution Security Level: Region: SER

umber of Inmates in Population: 18198.735 (average daily over time span)

iled During Period: 410 Rate Filed Per 100 Inmates: 2.25 nswered During Period: 358 Pending at End of Period: 168 nswered On Time: 340(95.0%) Overdue: 11

verage Time for Response: 25.30 days

		RE	MEDI	ES INITIA	TED	·	*		REMEDIES	RES	OLVED
SUBJECT BREAKDOWN	P€	mber & ercent ubmitted	Pe	umber & ercent ejected	P	umber & ercent iled	* * *	P	umber & ercent nswered	Pe	umber & ercent ranted
lassificatn on-mail Com omm Prgms taff ontrol Unit HO Appeals ducatn/Rec ood ns veratn ns rogram egal ail rch/Restrnt pec Housing ransfer DC Actions isiting ork Assign	29 3 10 50 0 200 6 4 19 16 15 12 43 7 13	5.68 	9 0 2 9 0 50 2 0 3 4 4 1 0 10 1	7.0.7.5%%%%%%%%%%%%%%%%%%%%%%%%%%%%%%%%%	20 3 8 41 0 150 4 16 12 11 11 4 5 33 6 12	2.08 10.08 10.08 1.08 1.08 1.08 2.78 1.28 1.28 1.58	******	18 1 9 42 0 132 6 4 19 10 3 4 9 31 3 9	5.08 0.38 0.38 11.78 10.98 11.13 11.13 11.15 11.	2 0 0 2 0 10 0 0 2 0 0 1 0 0 7 0	11.18 0.08 0.88 0.68 0.68 0.05 0.05 0.05 0.00 10.08 0.08 0.08 0.08 0.08 0.08 0.0
ental Care orced Med edical isability ental Hlth ail Time ecords entence Com	3 0 27 0 2 23 2 7	0.6% 0.0% 5.1% 0.0% 0.4% 4.3% 0.4% 1.3%	1 0 4 0 1 2 0 1	0.8% 0.0% 3.3% 0.0% 0.8% 1.7% 0.0% 0.8%	2 0 23 0 1 21 2 6	5.6% 0.0% 0.2% 5.1% 0.5%	* * * * * * * * * *	1 0 17 1 1 16 1 2	0.3% 0.0% 4.7% 0.3% 0.3% 0.3% 0.6%	0 0 3 0 0 0 0 1	0.0% 0.0% 17.6% 0.0% 0.0% 0.0% 50.0%
of Submitted of Answered	i:	100.0%	120	22.6%	410	77.4%	^ * *	358	100.0%	28	N/A 7.8%
eason for Regulational in Att humants I/ 7/11,	resol		0(0(1(F-0	0.0%) 0.0%) 0.8%)	Re	cong leve e-submit ther page:		of 1		58 (38.3%) 48.3%) 61.7%)

Date of request: 07/11/97:08.40 Summary Period: 24Mar97 thru 22Jun97

Number of Months Found: 3

ADMINISTRATIVE REMEDIES TRACKING DATA REGIONAL OFFICE APPEALS FOR: NORTH CENTRAL REGION

Institution Security Level: Region: NCR

Number of Inmates in Population: 15232.42 (average daily over time span)

Filed During Period: 572 Rate Filed Per 100 Inmates: 3.76 Answered During Period: 588 Pending at End of Period: 200 Answered On Time: 583 (99.1%) Overdue: 1

Average Time for Response: 29.62 days

		RE	MEDII	ES INITI <i>a</i>	ATED		*		REMEDIE	S RESC	DLVED
SUBJECT BREAKDOWN	Pe	nmber & ercent ibmitted	Pe	umber & ercent ejected	Pé	ımber & ercent iled	. * * * *	Pe	mber & ercent iswered	Pe	nmber & ercent canted
Classificatn Non-mail Com Comm Prgms Staff Control Unit DHO Appeals Educatn/Rec Food In peratn Ins rogram Legal Mail Brch/Restrnt Spec Housing Cransfer JDC Actions Visiting Nork Assign	44 1 24 122 1 251 6 7 42 19 23 18 1 40 34 56 8 14	5.1% 0.1% 0.0% 15.0% 15.1% 0.7% 0.7% 0.3% 0.3% 0.3% 0.3% 0.3% 0.3% 0.4.9% 1.7% 1.7%	9 1 8 39 0 95 1 3 6 3 7 4 0 8 14 15 2 4	3.4%%%%%%%%%%%%%%%%%%%%%%%%%%%%%%%%%%%%	35 0 16 83 1 156 5 4 36 16 16 14 1 32 20 41 6	6.18*** 0.88**** 14.58*** 0.38*** 14.52** 0.39*** 1.38** 1.38*** 1.38**		32 2 19 99 1 148 4 3 35 19 17 14 20 21 40 8 9	5.48 0.328 16.2758 25.7588888888888888888888888888888888888	2 1 0 5 0 19 0 0 1 1 1 0 0 1 2 11 0	6.3% 50.0% 0.0% 5.0% 5.0% 12.8% 0.0% 2.3% 0.0% 5.0% 0.0% 5.0% 0.0% 5.0% 0.0% 5.0% 0.0% 0
Dental Care Forced Med Medical Disability Mental Hlth Jail Time Records Sentence Com	3 1 57 0 2 22 5 10	0.4% 0.1% 7.0% 0.0% 0.2% 2.7% 0.6%	1 0 11 0 0 6 1	0.4% 0.0% 4.6% 0.0% 0.0% 2.4%	2 1 46 0 2 16 4 9	0.3% * * 0.2% * * 0.0% * * 0.3% * * 0.3% * * 0.7% * 1.6% * *		3 1 56 0 4 16 7 8	0.5% 0.2% 9.5% 0.0% 0.7% 2.7% 1.2%	0 0 1 0 0 1 1	0.0% 0.0% 1.8% 0.0% 0.0% 6.3% 14.3% 0.0%
TOTALS: of Submitted of Answered	d:	100.0% 100.0%	239	100.0% 29.5%	572	100.0% * 70.5% *		588	100.0%	47	N/A 8.0%
Reason for Regulation No. informal and Att Thments (I) 7/11/	resol		78 (17 (11.7%) 32.6%) 7.1%)	Re	rong leve e-submit ther page:		of 1		11(108(15(4.6%) 45.2%) 6.3%)

Date of request: 07/11/97:08.40 Summary Period: 24Mar97 thru 22Jun97

Number of Months Found: 3

ADMINISTRATIVE REMEDIES TRACKING DATA REGIONAL OFFICE APPEALS FOR: SOUTH CENTRAL REGION

Institution Security Level: Region: SCR

Jumber of Inmates in Population: 17061.815 (average daily over time span)

Rate Filed Per 100 Inmates: Pending at End of Period: Filed During Period:
Answered During Period: 281 1.65 263 inswered On Time: 261(99.2%) Overdue: 1

werage Time for Response: 33.92 days

		RE	MEDI	ES INITI <i>i</i>	ATED		*		REMEDIES	S RES	DLVED
SUBJECT BREAKDOWN	P€	nmber & ercent ubmitted	Pe	umber & ercent ejected	₽e	nmber & ercent lled	~ * * *	Pe	umber & ercent nswered	Pe	umber & ercent canted
llassificath Jon-mail Com Jonmm Prgms Staff Jontrol Unit DHO Appeals Educatn/Rec Jood Ins perath Ins rogram Legal Mail Grch/Restrnt Spec Housing Transfer DDC Actions Jisiting Jork Assign	34 0 10 53 0 101 4 0 15 15 10 6 2 6 19 32 3	8.0%%%%%%%%%%%%%%%%%%%%%%%%%%%%%%%%%%%%	16 0 5 28 0 25 0 3 4 4 1 1 1 1 1 9 0 2	11.9% 0.0% 3.7% 20.7% 0.0% 18.5% 0.0% 2.2% 3.0% 0.7% 0.7% 0.7% 0.7% 0.5%	18 0 5 25 0 76 4 0 12 11 6 5 1 5 8 23 9	6.0.88888888888888888888888888888888888		21 06 22 078 31 12 11 4 05 10 24 18	8.0% 0.3% 0.3% 0.7% 1.4% 1.5% 1.5% 1.5% 1.5% 1.6% 1.5% 1.6%	4 0 0 0 1 0 6 0 0 1 1 1 1 0 0 0 0 0	19.0% 0.0% 0.0% 4.5% 0.0% 7.7% 0.0% 8.3% 9.1% 25.0% 0.0% 0.0% 0.0% 0.0% 0.0%
Dental Care Forced Med ledical Disability lental Hlth Jail Time Records Sentence Com	2 0 31 0 1 50 1	0.5% 0.0% 7.5% 0.0% 0.2% 12.0% 0.2% 2.4%	1 0 13 0 0 10 0	0.7% 0.0% 9.6% 0.0% 7.4% 0.7%	1 0 18 0 1 40 1 9	0.4% * 0.0% * 6.4% * 0.0% * 0.4% * 14.2% * 0.4% * 3.2% *		1 0 15 0 0 27 1 9	0.4% 0.0% 5.7% 0.0% 0.0% 10.3% 0.4% 3.4%	0 0 0 0 0 1 0	0.0% 0.0% 0.0% 0.0% 0.0% 3.7% 0.0%
COTALS: of Submitted of Answered:	1 :	100.0% 100.0%	135	100.0% 32.5%	281	100.0% * 67.5% *		263	100.0%	29	N/A 11.0%
leason for Rej Untimely No informal r At* hments II/ 7/11/	esol		13(3(6(F-0	9.6%) 2.2%) 4.4%)	Re	ong leve -submit her page:		f 1			5.9%) 34.8%) 45.2%)

Date of request: 07/11/97:08.40 Summary Period: 24Mar97 thru 22Jun97

Number of Months Found: 3

ADMINISTRATIVE REMEDIES TRACKING DATA REGIONAL OFFICE APPEALS FOR: WESTERN REGION

Institution Security Level: Region: WXR

Number of Inmates in Population: 12718.735 (average daily over time span)

Filed During Period: 252 Rate Filed Per 100 Inmates: 1.98 Answered During Period: 273 Pending at End of Period: 41 Answered On Time: 268(98.2%) Overdue: 1

\verage Time for Response: 13.51 days

		RE	MEDII	es initi <i>i</i>	ATED		*		REMEDIE	S RESC	LVED
SUBJECT BREAKDOWN	Pe	mber & ercent ubmitted	Pe	umber & ercent ejected	Pe	mber & ercent led	^ * * * *	P	umber & ercent nswered	Pe	mber & rcent anted
Classificatn Non-mail Com Comm Prgms Staff Control Unit OHO Appeals Educatn/Rec Food In: peratn Ins rogram Legal Mail Grch/Restrnt Spec Housing Transfer DDC Actions Visiting Nork Assign	12 1 28 34 0 140 0 5 6 8 10 9 20 35 9	3.38 0.58 0.58 0.48 0.38 0.38 0.38 0.18 0.38 0.48 0.48 0.48 0.48 0.48 0.48 0.18 0.18 0.18 0.18 0.18 0.18 0.18 0.1	3 0 8 24 0 29 0 2 3 1 2 6 0 7 8 12 5 0	2.06888888888888888888888888888888888888	9 1 20 10 0 111 0 3 3 7 8 2 0 2 12 23 4	3.488 * * * * * * * * * * * * * * * * * *		12 1 19 9 0 121 0 2 5 6 8 3 0 1 10 23 4	4.4% 0.4% 7.0% 3.3% 0.0% 44.3% 0.7% 2.9% 0.4% 2.9% 0.4% 1.5%	0 0 1 1 0 0 0 0 0 0 0 0 0 0 0 0 0 0 0 0	0.0% 0.0% 5.3% 11.1% 0.0% 0.0% 0.0% 0.0% 0.0% 0.0% 0.
Dental Care Forced Med Ledical Disability Lental Hlth Fail Time Lecords Centence Com	2 0 10 1 0 27 0 5	0.5% 0.0% 2.7% 0.3% 0.0% 7.2% 0.0%	1 0 4 0 0 6 0	0.8% 0.3% 0.0% 0.0% 4.0% 0.8	1 0 6 1 0 21 0 4	0.48 * 0.08 * 2.48 * 0.48 * 8.38 * 8.38 * 1.68 * *		1 0 5 1 0 32 0 6	0.4% 0.0% 1.8% 0.4% 0.0% 11.7% 0.0% 2.2%	0 0 0 0 0 2 0	0.0% 0.0% 0.0% 0.0% 0.0% 6.3% 0.0%
COTALS: of Submitted of Answered:	1 :	100.0% 100.0%	122	100.0% 32.6%	252	100.0% * 67.4% *		273	100.0%	5	N/A 1.8%
eason for Rej Untimely No informal r Attrahments II/ 7/11/	cesol		11(0(4(F-0	9.0%) 0.0%) 3.3%)	Re	ong leve. -submit her page:		of 1		7 (5 (50 (5.7%) 4.1%) 41.0%)

Date of request: 07/11/97:08.43 Summary Period: 24Mar97 thru 22Jun97

Number of Months Found: 3

COMMUNITY CORRECTIONS ADMINISTRATIVE REMEDIES TRACKING DATA CENTRAL OFFICE APPEALS FOR: All Community Corrections

Number of Inmates in Population: 11194.851 (average daily over time span) Region:

Filed During Period: 9 Rate Filed Per 100 Inmates: 0.08 Inswered During Period: 8 Pending at End of Period: 2 Inswered On Time: 8 (100.0) Overdue: 0

Average Time for Response: 28.92 days

		REI	MEDI	ES INITIAT	ED	. * *		REMEDIES	RESO:	LVED
SUBJECT BREAKDOWN	Pe	umber & ercent ubmitted	P	umber & ercent ejected	P	umber & * ercent * iled *	P	umber & ercent nswered	Pe:	mber & rcent anted
Classificath Jon-mail Com Jomm Prgms Staff Jontrol Unit JCM/Major Educatn/Rec Food Inst Operath In: rogram Jeg Mail Grch/Restrnt Spec Housing Transfer JDC/Minor Visiting Jork Assign	1 0 3 0 0 7 0 0 0 0 0 0 0 0 0 0 0	7.1888888888888888888888888888888888888	0 0 0 0 0 0 0 0 0 0 0 0 0 0	0.00 0.00 0.00 0.00 0.00 0.00 0.00 0.0	1 0 3 0 0 0 0 0 0 0 0 0 0 0 0 0 0 0 0 0	11.18 * * * * * * * * * * * * * * * * * * *	1 0 2 0 0 0 0 0 0 0 0 0 0 0 0 0 0 0 0 0	12.5000000000000000000000000000000000000	000000000000000000000000000000000000000	0.000000000000000000000000000000000000
Dental Care Forced Med Medical Disability Mental Hlth Fail Time Records Sentence Com	0 0 0 0 0 0 0	0.0% 0.0% 0.0% 0.0% 0.0% 0.0% 0.0%	0 0 0 0 0 0	0.0% 0.0% 0.0% 0.0% 0.0% 0.0%	0 0 0 0 0 0	0.0% * 0.0% * 0.0% * 0.0% * 0.0% * 0.0% *	000000	0.0% 0.0% 0.0% 0.0% 0.0% 0.0%	0 0 0 0 0 0 0	0.0% 0.0% 0.0% 0.0% 0.0% 0.0%
OTALS: of Submitted: of Answered:		100.0% 100.0%	5	100.0% 35.7%	9	100.0% * 64.3% * *	8	100.0%	0	N/A 0.0%
Reason for Rejective No informal results Attachments 7/11/1	esol		0(0(1(F-0	0.0) 0.0) 20.0)	Re	cong level e-submit cher page: 1 o	f 1			0.0) 50.0) 10.0)

Date of request: 07/11/97:08.43 Summary Period: 24Mar97 thru 22Jun97

Number of Months Found: 3

COMMUNITY CORRECTIONS ADMINISTRATIVE REMEDIES TRACKING DATA

REGIONAL OFFICE APPEALS FOR:

All Community Corrections

Number of Inmates in Population: 11194.851 (average daily over time span) Region:

Filed During Period: 30 Rate Filed Per 100 Inmates: 0.27
Answered During Period: 27 Pending at End of Period: 11
Answered On Time: 26(96.3) Overdue: 0

Average Time for Response: 28.07 days

		REI	/EDI	ES INITIA	red		*	R	EME DIES	RESO	LVED
SUBJECT BREAKDOWN	P	umber & ercent ubmitted	P	umber & ercent ejected	Pe	umber & ercent iled	· * * * *	Per	ber & cent wered	Pe	mber & rcent anted
Classificatn Non-mail Com Comm Prgms Staff Control Unit CCM/Major Educatn/Rec Food Inst Operatn In 'rogram Les Mail Srch/Restrnt Spec Housing Fransfer CDC/Minor Misiting Nork Assign	0 0 5 4 0 32 0 0 1 0 0 0 0 0 0 0 0 0 0 0 0 0 0 0 0	0.0% 0.0% 0.6% 0.6% 9.0% 0.0% 0.0% 0.0% 0.0% 0.0% 0.0% 0.0	00220700100000100	0.0% 0.0% 15.4% 15.4% 0.0% 0.0% 0.0% 0.0% 0.0% 0.0% 0.0% 0	0 0 3 2 0 25 0 0 0 0 0 0 0 0 0	0.0% * * * * * * * * * * * * * * * * * * *	-	2 0	0.0% 0.1% 117.4% 80.0% 0.0% 0.0% 0.0% 0.0% 0.0% 0.0% 0.	0 0 0 0 0 0 0 0 0 0 0 0 0 0 0 0 0 0 0 0	0.08 0.00 0.00 0.00 0.00 0.00 0.00 0.00
Dental Care Forced Med Medical Disability Mental Hlth Jail Time Records Sentence Com	0 0 0 0 0 0	0.0% 0.0% 0.0% 0.0% 0.0% 0.0%	000000	0.0% 0.0% 0.0% 0.0% 0.0% 0.0% 0.0%	0 0 0 0 0 0 0	0.08 * 0.08 * 0.08 * 0.08 * 0.08 * 0.08 *		0 0 0 0 0 0	0.0% 0.0% 0.0% 0.0% 0.0% 0.0% 0.0%	0 0 0 0 0 0	0.0% 0.0% 0.0% 0.0% 0.0% 0.0% 0.0%
COTALS: of Submitted of Answered:	43 :	100.0% 100.0%	13	100.0% 30.2%	30	100.0% * 69.8% *			00.0% 00.0%	2	N/A 7.4%
Reason for Rejective No informal relations 7/11/2	esol		0 (2 (0 (0.0) 15.4) 0.0)	Re	ong level -submit her page: 1		: 1			7.7) 30.8) 53.8)

•:

Date of request: 07/11/97:08.43 Summary Period: 24Mar97 thru 22Jun97

Number of Months Found: 3

COMMUNITY CORRECTIONS ADMINISTRATIVE REMEDIES TRACKING DATA CCM FILINGS FOR: All Community Corrections

Number of Inmates in Population: 11194.851 (average daily over time span) Region:

Filed During Deried. 24 Pate Filed Der 100 Inmates. 0.3

Filed During Period: 34 Rate Filed Per 100 Inmates: 0.3
Answered During Period: 32 Pending at End of Period: 69
Answered On Time: 32(100.0) Overdue: 62

Average Time for Response: 11.84 days

		REI	MEDI	ES INIT	IATED		*		REMEDIES	RESC	LVED
SUBJECT BREAKDOWN	Pe	umber & ercent ubmitted	Pe	umber & ercent ejected	Pe	mber & ercent iled	* * *	Pe	umber & ercent nswered	Pe	nmber & ercent canted
Classificath Non-mail Com Comm Prgms Staff Control Unit CCM/Major Educatn/Rec Food Ins perath Ins rogram Legal Mail Srch/Restrnt Spec Housing Transfer CDC/Minor Jisiting Work Assign	2 0 28 3 0 0 0 1 0 0 0 1 5 0 0	4.4% 0.0% 62.7% 0.0% 0.0% 0.0% 0.0% 0.0% 0.0% 0.0% 11.1% 0.0%	0 0 4 2 0 0 0 0 0 0 0 0 0 0 0 0 0 0	0.0% 0.04% 368.20% 0.00%	2 0 24 1 0 0 0 0 0 0 0 1 0 0 0 4 0 0	0.0% 0.0% 0.0% 0.0% 0.0% 0.0%	******	23 1 0 0 0 0 0 0 0 0 0 0 0 0 0 0 0 0 0 0	6.2% 0.0% 71.9% 3.1% 0.0% 0.0% 0.0% 0.0% 0.0% 0.0% 0.0%	1 0 3 0 0 0 0 0 0 0 0	50.0% 0.0% 13.0% 0.0% 0.0% 0.0% 0.0% 0.0% 0.0% 0.0%
Dental Care Forced Med Medical Disability Mental Hlth Jail Time Records Sentence Com FOTALS: G of Submitted	0 0 2 0 0 0 0 2 45	0.0% 0.0% 4.4% 0.0% 0.0% 0.0% 4.4% 100.0%	0 0 2 0 0 0 0 0	0.0% 0.0% 18.2% 0.0% 0.0% 0.0% 0.0% 0.0%	0 0 0 0 0 0 0 2	0.0% 0.0% 0.0% 0.0% 0.0% 0.0% 5.9%	* * * * * * * * * * * * * * * * * * *	0 0 0 0 0 0 0 1	0.0% 0.0% 0.0% 0.0% 0.0% 0.0% 3.1%	0 0 0 0 0 0 0 6	0.0% 0.0% 0.0% 0.0% 0.0% 0.0% 0.0%
Reason for Rejountimely No informal reaches Att hments	ecti esol	lon:	0 (0 (0 (F-0	0.0)	R€		* el	f 1	100.0%	1 (0 (4 (9.1) 0.0) 36.4)

Date of request: 07/11/97:08.49 Summary Period: 24Mar97 thru 22Jun97

Number of Months Found: 3

DEMEDIES DESCRIPTION

COMMUNITY CORRECTIONS ADMINISTRATIVE REMEDIES TRACKING DATA REGIONAL OFFICE APPEALS FOR:

CC: Mid-Atlantic Region

DEMONTRO THEMTAMED

Number of Inmates in Population: 1553.9934 (average daily over time span)

Region: MXR

Filed During Period: 1 Rate Filed Per 100 Inmates: 0.06
Answered During Period: 2 Pending at End of Period: 0
Answered On Time: 2(100.0) Overdue: 0

Average Time for Response: * days

•		REN	MEDIE	S INITIATI		k k	REMEDIES	RESO	LVED
SUBJECT BREAKDOWN	P	umber & ercent ubmitted	Pe	mber & rcent jected	Number & Percent Filed	k k	Number & Percent Answered	Pe:	mber & rcent anted
Classificatn Jon-mail Com Comm Prgms Staff Control Unit CCM/Major Educatn/Rec Food Inst Operatn In: rogram Leg Mail Grch/Restrnt Spec Housing Transfer LDC/Minor Tisiting Jork Assign	000000000000000000000000000000000000000	0.0% 0.0% 0.0% 0.0% 0.0% 0.0% 0.0% 0.0%	0 0 0 0 0 0 0 0 0 0 0 0 0 0 0 0 0 0 0 0	0.088888888888888888888888888888888888	0 0 0 0 0 0 0 0 0 0 0 0 0 0 0 0 0 0 0		0 0.0% 0 0.0%	000000000000000000000000000000000000000	0.000000000000000000000000000000000000
Dental Care Forced Med Redical Disability Rental Hlth Fail Time Records Rentence Com	0000000	0.0% 0.0% 0.0% 0.0% 0.0% 0.0% 0.0%	0 0 0 0 0 0	0.08 0.08 0.08 0.08 0.08 0.08 0.08	0 0.0% * 0 0.0% * 0 0.0% * 0 0.0% * 0 0.0% * 0 0.0% * 0 0.0% * 1 100.0% *		0 0.0% 0 0.0% 0 0.0% 0 0.0% 0 0.0% 0 0.0% 0 0.0%	0 0 0 0 0 0	0.0% 0.0% 0.0% 0.0% 0.0% 0.0% 0.0%
of Submitted: of Answered:	1	100.0%	U	0.0%	100.0% *		100.0%	U	N/A 0.0%
leason for Rejective Untimely No informal researchments II/SCC 7/11/15	so.		0 (0 (0 (7 - 0	0.0) 0.0) 0.0)	Wrong level Re-submit Other page: 1	of	1	0 (0 (0 (0.0) 0.0) 0.0)

Date of request: 07/11/97:08.49 Summary Period: 24Mar97 thru 22Jun97

Number of Months Found: 3

COMMUNITY CORRECTIONS ADMINISTRATIVE REMEDIES TRACKING DATA REGIONAL OFFICE APPEALS FOR:

CC: Southeast Region

Jumber of Inmates in Population: 1108.4488 (average daily over time span)

?egion: SER

· * * *

Filed During Period: 15 Rate Filed Per 100 Inmates: 1.35 inswered During Period: 12 Pending at End of Period: 6 11(91.7) Answered On Time: Overdue: 0

verage Time for Response: 29.39 days

		RE	MEDI	ES INITIA	TED		*		REMEDIES	RESO	LVED
SUBJECT BREAKDOWN	Pe	umber & ercent ubmitted	P	umber & ercent ejected	Pe	mber & rcent led	^ * * * *	Pe	umber & ercent nswered	Pe	mber & rcent anted
llassificatn Ion-mail Com Iomm Prgms Staff Iontrol Unit ICM/Major Educatn/Rec Tood Inst Operatn Inst rogram Inst rogram Inst Restrnt Ipec Housing Transfer IDC/Minor Tisiting Iork Assign Dental Care	0 0 0 2 0 15 0 0 0 0 0 0 0 0 0	0.088888888888888888888888888888888888	000000000000000000000000000000000000000	00000000000000000000000000000000000000	0 0 0 2 0 13 0 0 0 0 0 0 0	0.088888888888888888888888888888888888		0 0 0 2 0 10 0 0 0 0 0 0 0 0 0 0	00000000000000000000000000000000000000	000000000000000000000000000000000000000	00000000000000000000000000000000000000
Porced Med Pedical Pisability Pental Hlth Pail Time Pecords Pentence Com Potals:	0 0 0 0 0 0	0.0% 0.0% 0.0% 0.0% 0.0% 0.0%	0 0 0 0 0 0	0.0% 0.0% 0.0% 0.0% 0.0% 0.0%	0 0 0 0 0 0	0.08 * 0.08 * 0.08 * 0.08 * 0.08 * 100.08 *		0 0 0 0 0	0.0% 0.0% 0.0% 0.0% 0.0% 0.0%	0 0 0 0 0 0	0.0% 0.0% 0.0% 0.0% 0.0% 0.0%
of Submitted of Answered:		100.0%	3	16.7%	15	83.3% *	,	12	100.0%	1	N/A 8.3%
eason for Rejudition R	esol		0 (0 (0 (?-0	0.0) 0.0) 0.0)	Re	ong leve -submit her page:		f 1		0 (33.3) 0.0) 00.0)

Summary Period: 24Mar97 thru 22Jun97 Number of Months Found: 3 Date of request: 07/11/97:08.49

REMEDIES RESOLVED

COMMUNITY CORRECTIONS ADMINISTRATIVE REMEDIES TRACKING DATA REGIONAL OFFICE APPEALS FOR:

CC: North Central Region

REMEDIES INITIATED

Number of Inmates in Population: 1019.923 (average daily over time span)

Region: NCR

Filed During Period:
Answered During Period: Rate Filed Per 100 Inmates: 0.39 Pending at End of Period: 4 1 4 1(100.0) Answered On Time: Overdue: 0 Average Time for Response: * days

		ונואו	ر با حادثان	DO INITIALI	حدد	*		KEMEDIES	KILD!	
SUBJECT BREAKDOWN	Pe	umber & ercent ubmitted	Pe	umber & ercent ejected	P	umber & * ercent * iled *	P	umber & ercent nswered	Pe	umber & ercent ranted
Classificath Jon-mail Com Jomm Prgms Staff Control Unit CCM/Major Educatn/Rec Food Inst Operath Inst rogram Jec Jail Frch/Restrnt Spec Housing Transfer DC/Minor Jisiting Jork Assign	0 0 0 2 0 7 0 0 0 0 0 0 0 0 0 0 0	0.088888888888888888888888888888888888	0 0 0 2 0 3 0 0 0 0 0 0 0 0	00000000000000000000000000000000000000	0 0 0 0 0 0 0 0 0 0 0 0 0 0 0 0 0 0 0	0.08 * 0.08 * 0.08 * 0.08 * 0.08 * 0.08 * 0.08 * 0.08 * 0.08 * 0.08 * 0.08 * 0.08 * 0.08 * 0.08 *	000000000000000000000000000000000000000	0.0% 0.0% 0.0% 0.0% 0.0% 0.0% 0.0% 0.0%	000000000000000000000000000000000000000	0.00% 0.00% 0.00% 0.00% 0.00% 0.00% 0.00% 0.00% 0.00% 0.00%
Dental Care Forced Med Medical Disability Mental Hlth Tail Time Mecords Mentence Com	0 0 0 0 0 0 0	0.0% 0.0% 0.0% 0.0% 0.0% 0.0% 0.0%	0 0 0 0 0 0	0.0% 0.0% 0.0% 0.0% 0.0% 0.0%	0 0 0 0 0 0 0	0.08 * 0.08 * 0.08 * 0.08 * 0.08 * 0.08 * 0.08 *	0000000	0.0% 0.0% 0.0% 0.0% 0.0% 0.0%	0 0 0 0 0 0	0.0% 0.0% 0.0% 0.0% 0.0% 0.0%
COTALS: of Submitted: of Answered:	9	100.0%	5	100.0% 55.6%	4	100.0% * 44.4% * *	1	100.0%	0	N/A 0.0%
leason for Rejective Untimely No informal researchments II/SCS 7/11/15	sol		0 (0.0) 40.0) 0.0)	R	rong level e-submit ther page: 1 of	1		0 (3 (0 (0.0) 60.0) 0.0)

Pate of request: 07/11/97:08.49 Summary Period: 24Mar97 thru 22Jun97

Number of Months Found: 3

COMMUNITY CORRECTIONS ADMINISTRATIVE REMEDIES TRACKING DATA REGIONAL OFFICE APPEALS FOR:

CC: South Central Region

lumber of Inmates in Population: 4698.3058 (average daily over time span)

legion: SCR * * *

'iled During Period: nswered During Period: nswered On Time: .verage Time for Response: Rate Filed Per 100 Inmates: 0.09
Pending at End of Period: 0
Overdue: 0 4 1 4 4(100.0) 0

* days

	RI	EMEDIES INITIAT	ED *	REMEDIES	RESOLVED
SUBJECT BREAKDOWN	Number & Percent Submitted	Number & Percent Rejected	Number & * Percent * Filed *	Number & Percent Answered	Number & Percent Granted
lassificatn on-mail Com omm Prgms taff ontrol Unit CM/Major ducatn/Rec ood ns+ Operatn n rogram es lail rch/Restrnt pec Housing ransfer DC/Minor isiting ork Assign	0 0.0% 등 등 등 등 등 등 등 등 등 등 등 등 등 등 등 등 등 등 등	0 0.0% 0 0.0% 1 100.0% 0 0.0% 0 0.0% 0 0.0% 0 0.0% 0 0.0% 0 0.0% 0 0.0% 0 0.0% 0 0.0% 0 0.0% 0 0.0% 0 0.0% 0 0.0% 0 0.0% 0 0.0% 0 0.0%	0 0.08 * 0 0.08 * 0 0.08 * 0 0.08 * 0 0.08 * 0 0.08 * 0 0.08 * 0 0.08 * 0 0.08 * 0 0.08 * 0 0.08 * 0 0.08 * 0 0.08 *	0 0.0 %	0 0.0% 0
rental Care rorced Med redical risability rental Hlth rail Time records rentence Com	0 0.0% 0 0.0% 0 0.0% 0 0.0% 0 0.0% 0 0.0%	0 0.0% 0 0.0% 0 0.0% 0 0.0% 0 0.0% 0 0.0%	0 0.0% * 0 0.0% * 0 0.0% * 0 0.0% * 0 0.0% * 0 0.0% * 0 0.0% *	0 0.0% 0 0.0% 0 0.0% 0 0.0% 0 0.0% 0 0.0% 0 0.0%	0 0.0% 0 0.0% 0 0.0% 0 0.0% 0 0.0% 0 0.0%
OTALS: of Submitted: of Answered:	5 100.0% 100.0%	1 100.0% 20.0%	4 100.0% * 80.0% * *	4 100.0% 100.0%	0 N/A 0.0%
eason for Reje Untimely No informal re Attachments I/°CS 7/11/1		0(0.0) 0(0.0) 0(0.0) 0F-0	Wrong level Re-submit Other page: 1 or	f 1	0(0.0) 1(100.0) 1(100.0)

Summary Period: 24Mar97 thru Date of request: 07/11/97:08.49 22Jun97

Number of Months Found: 3

Overdue:

0

COMMUNITY CORRECTIONS ADMINISTRATIVE REMEDIES TRACKING DATA REGIONAL OFFICE APPEALS FOR:

CC: Western Region

Number of Inmates in Population: 2023.4323 (average daily over time span)

Region: WXR

Filed During Period:
Answered During Period: Rate Filed Per 100 Inmates: 0.3 Pending at End of Period: 6 8 0

Answered On Time: 8(100.0) * days Average Time for Response:

		REI	MEDI	ES INITIAT	ED		*		REMEDIES	RESO	LVED
SUBJECT BREAKDOWN	Per	mber & rcent bmitted	P	umber & ercent ejected	P	umber & ercent iled	^ * * * *	Pe	umber & ercent nswered	Pe	mber & rcent anted
Classificatn Jon-mail Com Jomm Prgms Staff Jontrol Unit JCM/Major Educatn/Rec Food Inst Operatn In rogram Jec Mail Brch/Restrnt Spec Housing Transfer DC/Minor Jisiting Jork Assign	002007000000000000000000000000000000000	0.0% 0.0% 20.0% 0.0% 0.0% 0.0% 0.0% 0.0%	001002000000000000000000000000000000000	이	001005000000000000000000000000000000000	* * * * * * * * * * * * * * * * * * *		001007700000000000000000000000000000000	00500500000000000000000000000000000000	000000000000000000000000000000000000000	0.000000000000000000000000000000000000
Dental Care Forced Med Redical Disability Rental Hlth Fail Time Records Rentence Com	0 0 0 0 0 0 0	0.0% 0.0% 0.0% 0.0% 0.0% 0.0% 0.0%	000000	0.0% 0.0% 0.0% 0.0% 0.0% 0.0%	0 0 0 0 0 0	0.08 * * 0.08 * * 0.08 * * 0.08 * * 0.08 * * 0.08 * * * 0.08 * *		0 0 0 0 0 0 0	0.0% 0.0% 0.0% 0.0% 0.0% 0.0% 0.0%	0 0 0 0 0 0	0.0% 0.0% 0.0% 0.0% 0.0% 0.0% 0.0%
COTALS: of Submitted: of Answered:		.00.0% .00.0%	4	100.0% 40.0%	6	100.0% * 60.0% *		8	100.0%	1	N/A 12.5%
leason for Reje Untimely No informal re Attachments I/SGS 7/11/1	solu		0 (0 (0 (0.0)	Re	rong level e-submit her page: 1		1		0(0.0) 0.0) 75.0)

1997 QUARTERLY LITIGATION REPORT THIRD QUARTER

I. SIGNIFICANT HEARINGS AND TRIALS

NORTHEAST REGION

Colon v. Menifee, Appeal No. 96-7588 (3d Cir.) - Oral argument was heard on May 9, 1997 in our appeal from the grant of a habeas corpus petition. Petitioner Jimmy Colon, 19968-038, challenged the Bureau's decision that his conviction for felon in possession of a firearm under 18 U.S.C. § 922(g) was a crime of violence precluding him from early reduction consideration under 18 U.S.C. § 3621(e). The district court held that the Bureau was not entitled to conclude that the possession of a firearm by a felon is a crime of violence for purposes of 18 U.S.C. § 3621(e) eligibility. The Third Circuit focused on the nature of

deference the court should accord the interpretation of the Bureau. No decision has been issued.

Roussos v. Menifee, No. 97-7011 (3d Cir.) - On July 8, 1997, oral argument was held in a 18 U.S.C. § 3621(e) case. Inmate Victor Roussos, Reg. No. 30950-054, filed a petition for writ of habeas corpus challenging his ineligibility for early release under 18 U.S.C. § 3621(e). Because of a two point enhancement for a firearm in connection with a drug offense. The district court denied the petition and upheld the BOP interpretation. No decision has been issued.

<u>Pollard v. Secor. et. al</u>, 95 Civ. 5599 (E.D.PA.), FCI Schuylkill. Jury trial was held on June 23 and 24, 1997 in this <u>Bivens</u> case. Inmate Rodney Pollard, Reg. No. 14640-050, alleged that he was improperly placed in administrative detention and then transferred as a result of the practice of his religion. At beginning of trial, Judge Ludwig granted a renewed motion to dismiss administrative detention claim on basis of <u>Sandin</u> and a recent Third Circuit case. After one hour deliberations, the jury returned a verdict in favor of all defendants.

Gibbons v. United States, CV-95-4654 (S.D.N.Y.), MCC N.Y. This FTCA case went to trial on April 8, 1997. Inmate Gary Gibbons, 34115-054, alleged that he injured his hand as a result of using defective and dangerous weight lifting equipment at MCC N.Y. and sought \$300,000 in damages. The court ruled in favor of the United States.

Palmer v. United States, CV-95-383 (M.D.PA.) - This Federal Tort Claims Act case was filed by Inmate Lovell Palmer, 23307-083, who alleged that he slipped and fell in January 1994 at USP Lewisburg. His administrative tort claim was for \$1000. In his complaint, he requested damages in excess of \$25,000. We moved

and fell due to staff negligence in maintaining a clear sidewalk, and that the fall caused one of his pacemaker wire leads to tear from his heart, requiring surgical repair. Our medical expert confirmed that the fall may have caused the wire to separate. The case settled for \$4,000.00.

<u>Curtis v. United States</u>, FCI Fairton - FTCA case regarding delay in medical treatment which occurred as a result of the institution transfer of the inmate Plaintiff, Glenn Curtis, Reg. No. 44293-066. The case settled for \$45,000.00.

WESTERN REGION

<u>Graham v. USA</u>, FCI Dublin - FTCA action in which an inmate was hit by a roll of roofing material that fell through the roof of food service at FCI Dublin. The matter settled for \$3,500.00.

Asberry v. BOP, MDC Los Angeles - EEO action in which an employee was discharged from MDC Los Angeles after episodes indicating he was unable to perform his duties. He asserted that he was the victim of retaliation for assisting female employees in reporting sexual harassment. The jury awarded him \$500,000.00 and the United States settled for a total of \$280,000.00, inclusive of attorneys fees.

<u>Moracco v. Reno</u>, FCI Safford - FTCA action in which a former inmate at FCI Safford complained that he was injured when he fell from a van while in leg irons and other restraints. The United States Attorneys Office in Tucson agreed to settle for \$12,363.00.

III. PENDING CASES OF INTEREST

CENTRAL OFFICE

Estate of Kenneth Michael Trentadue, et al. v. United States, et al.,

CIV-97-849L (WD/OK) - Action involves death of an inmate at FTC Oklahoma City in August 1995. Inmate's family believes staff murdered the inmate and that Bureau of Prisons' officials are now covering up the incident. Plaintiff asserts both <u>Bivens</u> and FTCA theories.

NORTH CENTRAL REGION

<u>Garrett v. Hawk</u>, Case No. 96-1429, 10th Cir. Court of Appeals, FCC Florence. The district court dismissed sua sponte a <u>Bivens</u> action for failure to exhaust administrative remedies. On appeal, the Court of Appeals requested a brief from the government as to whether the exhaustion requirement of the Prison Litigation Reform Act (PLRA) (42 USC § 1997e(a)) applies to <u>Bivens</u> actions.

FCI Greenville Disturbance Cases. Eleven similar <u>Bivens</u> cases containing allegations against staff at FCI Greenville alleging excessive use of force in the aftermath of the October, 1995 disturbance have been filed by inmates. The Department of Justice

has been closely examining these actions to determine whether representation should be granted to individual BOP employees.

LITIGATION - 1997 THIRD QUARTER REPORT APRIL 1, 1997 THROUGH JUNE 30, 1997

FOC	NUM	нс	TC	BIV	OT	ANS	PEN	CLD	H/T	AWD	SET	AWD
MXR	45	22	4	16	3	47	339	63	5	0	2	\$180000.
NER	63	22	11	19	10	27	600	36	15	0	4	\$0.
SER	43	23	4	10	6	30	726	39	0	0	0	\$0.
NCR	77	51	5	19	8	0	333	7	1	0	1	\$750000.
SCR	66	40	6	17	3	60	171	40	10	0	0	\$0.
WXR	57	44	2	8	. 3	26	352	40	1	1	2	\$296863.
со	26	1	4	6	0	18	192	8	7	0	0	\$0.
TOT	377	203	36	95	33	208	2713	233	39	1	9	\$1,226863.

DEFINITIONS:

LOC - Location

NUM - Number of Total Lawsuits Filed in Quarter

HC - Number of Habeas Corpus Actions Filed

TC - Number of FTCA Actions Filed

BIV - Number of Bivens Actions Filed

OT - Other Actions Filed

ANS - Number of Litigation Reports Completed

PEN - Pending

CLD - Number of Actions Closed

H/T - Number of Hearings or Trials (Narrative analysis follows)

SET - Number of Settlements (Narrative analysis follows)

Hi Crystal - I know it's been a while since I asked you about Nancy Clark's 15 year pin. When can she get this please? Thanks.AWD - Amount of Awards/Settlements

LITIGATION - 1997 SECOND QUARTER REPORT JANUARY 1, 1997 THROUGH MARCH 31, 1997

LOC	NUM	HC	TC	BIV	ОТ	ANS	PEN	CLD	H/T	AWD	SET	AWD
MXR	61	34	6	17	4	57	353	33	1	0	7	\$97767.
NER	53	21	12	14	5	22	573	50	9	1	2	\$18757.87
SER	67	31	7	16	12	60	722	44	0	0	0	\$
NCR	70	38	4	14	14	UNK	342	71	2*	0	1**	\$
SCR	99	73	5	18	3	75	211	22	6	0	1	\$6000.
WXR	56	31	7	14	4	29	335	65	4	0	2	\$222000.
СО	17	0	1	9	7	16	52	7	1	0	0	\$
TOT	423	228	42	102	49	259	2588	292	23	1	13	\$344525.

LITIGATION - 1997	3RD QUARTER REPORT
-------------------	--------------------

LOC	NUM	НC	FTC	BIV	ОТН	ANS	PEN	CLD	H/T	AWD	SET	AWD/SET
MXR	45	22	4	16	3	47	339	63	5	0	2	\$180,000
NCR	77	51	5	19	8	0	333	7	1	0	1	\$750 , 000
NER	63	22	11	19	10	27	600	36	15	0	4	0
SCR	66	40	6	17	3	60	171	40	10	0	0	0
SER	43	23	4	10	6	30	726	39	0	0	0	0
WXR	57	44	2	8	3	26	352	40	1	1	2	\$296,863
СО	26	1	4	6	0	18	192	8	7	0	0	0
TOT	377	203	36	95	33	208	2,713	233	39	1	9	\$1,226,863

DEFINITIONS

LOC - Location

NUM - Total Number of Lawsuits Filed in Quarter

HC - Number of Habeas Corpus Actions Filed in Quarter

FTC - Number of FTCA Actions Filed in Quarter

BIV - Number of Bivens Actions Filed in Ouarter

OTH - Other Actions Filed in Quarter

ANS - Number of Litigation Reports Completed

PEN - Number of Actions Pending

CLD - Number of Actions Closed

H/T - Number of Hearings or Trials (Narrative Analysis Follows)

AWD - Number of Awards (Narrative Analysis Follows)

SET - Number of Settlements (Narrative Analysis Follows)

AWD/SET - Amount of Settlements and Awards

LITIGATION ANALYSIS

The total number of lawsuits filed decreased by 46 from last quarter, the total dollar amount for cases settled increased due to one case in the NCRO.

TORT CLAIMS - APRIL 1, 1997 THRU JUNE 30, 1997 - 3RD QUARTER

LOC	NUM	PROP	PI	APPR	AMOUNT	DEN	PEND	ОТН	OD	A/O	A/P
MXR	167	123	44	14	3707	97	199	37	16	28	49
NER	183	135	46	9	675	99	225	65	20	0	61
SER	120	94	26	21	2903	81	73	41	7	0	20
NCR	191	157	34	29	5029	87	764	7	462	48	114
SCR	190	160	29	21	3126	61	188	53	17	185	61
WXR	131	94	37	11	928	61	111	33	4	38	18
со	68	44	24	4	76009	0	25	71	17	155	20
TOT	1050	807	240	109	92377	486	1585	307	543	454	343

NARRATIVE ANALYSIS

DEFINITIONS

LOC - LOCATION

NUM - NUMBER FILED IN QUARTER

PROP - PROPERTY CLAIM

PI - PERSONAL INJURY CLAIM

APPR - APPROVED (SETTLED)

AMT - AMOUNT APPROVED

DEN - DENIED

OTH - OTHER DECISIONS

PEND - NUMBER PENDING

OD - NUMBER OVERDUE

A/O - AVERAGE NUMBER OF DAYS OVERDUE

A/P- AVERAGE LENGTH OF TIME TO PROCESS

N/A - DATA NOT COLLECTED

ADMINISTRATIVE CLAIMS - 1997 THIRD QUARTER REPORT APRIL 1, 1997 THROUGH JUNE 30, 1997

FOC	NUM	PROP	PI	APPR	AMT	DEN	ОТН	PEND	OD	A/0	A/P
MXR	167	123	44	14	3707	97	37	199	16	28	49
NER	183	135	46	9	675	99	65	225	20	0	61
SER	120	94	26	21	2903	81	41	73	7	0	20
NCR	191	157	34	29	5029	87	7	764	462	48	114
SCR	190	160	29	21	3126	61	53	188	17	185	61
WXR	131	94	37	11	928	61	33	111	4	38	18
СО	68	44	24	4	76009	0	71	25	17	155	20
TOT	1050	807	240	109	92377	486	307	1585	543	454	343

DEFINITIONS

LOC - LOCATION

NUM - NUMBER FILED IN QUARTER

PROP - PROPERTY CLAIM

PI - PERSONAL INJURY CLAIM

APPR - APPROVED (settled)

AMT - AMOUNT APPROVED

DEN - DENIED

OTH - OTHER DECISIONS

PEND - PENDING

OD - NUMBER OVERDUE

A/O - AVERAGE NUMBER OF DAYS OVERDUE

A/P - AVERAGE LENGTH OF TIME TO PROCESS

N/A - DATA NOT AVAILABLE

ADMINISTRATIVE CLAIMS - 1997 SECOND QUARTER REPORT JANUARY 1, 1997 THROUGH MARCH 31, 1997

LOC	NUM	PROP	PI	APPR	AMT	DEN	отн	PEND	OD	A/ 0	A/P
MXR	150	124	26	17	1272	122	44	199	16	15	29
NER	174	132	42	28	8279	112	63	225	20	0	75
SER	115	100	14	34	3870	121	37	73	7	104	44
NCR	252	184	68	15	2605	38	13	764	462	59	36
SCR	122	80	42	12	728	62	33	188	17	0	24
WXR	132	103	9	20	2385	121	43	111	4	46	41
СО	46	25	21	2	5024	.0	33	25	17	198	23
TOT	991	748	222	128	24163	576	266	1585	543	60	39

TORT CLAIMS - JAN 1, 1997 THRU MAR. 30, 1997 - 2ND QUARTER

LOC	NUM	PROP	PI	APPR	AMOUNT	DEN	PEND	ОТН	OD	A/O	A/P
MXR	150	124	26	17	1272	122	199	44	16	- 15	29
NER	174	132	42	28	8279	112	225	63	20	0	75
SER	115	100	14	34	3870	121	73	37	7	104	44
NCR	252	184	68	15	2605	38	764	13	462	59	36
SCR	122	80	42	12	728	62	188	33	17	0	24
WXR	132	103	9	20	2385	121	111	43	4	46	41
со	46	25	21	2	5024	0	25	33	17	198	23
TOT	991	748	222	128	24163	576	1585	266	543	60	39

NARRATIVE ANALYSIS

NCR has a significant number of pending claims. Their 764 makes up almost 50% of the total number of pending claims.

DEFINITIONS

LOC - LOCATION

NUM - NUMBER FILED IN QUARTER

PROP - PROPERTY CLAIM

PI - PERSONAL INJURY CLAIM

APPR - APPROVED (SETTLED)

AMT - AMOUNT APPROVED

DEN - DENIED

OTH - OTHER DECISIONS

PEND - NUMBER PENDING

OD - NUMBER OVERDUE

A/O - AVERAGE NUMBER OF DAYS OVERDUE

A/P- AVERAGE LENGTH OF TIME TO PROCESS

N/A - DATA NOT COLLECTED

ADMINISTRATIVE CLAIMS - 1997 SECOND QUARTER REPORT JANUARY 1, 1997 THROUGH MARCH 31, 1997

LOC	NUM	PROP	PI	APPR	AMT	DEN	отн	PEND	OD	A/0	A/P
MXR	150	124	26	17	1272	122	44	199	16	15	29
NER	174	132	42	28	8279	112	63	225	20	0	75
SER	115	100	14	34	3870	121	37	73	7	104	44
NCR	252	184	68	15	2605	38	13	764	462	59	36
SCR	122	80	42	12	728	62	33	188	17	0	24
WXR	132	103	9	20	2385	121	43	111	4	46	41
СО	46	25	21	2	5024	0	33	25	17	198	23
TOT	991	748	222	128	24163	576	266	1585	543	60	39

DEFINITIONS

LOC - LOCATION

NUM - NUMBER FILED IN QUARTER

PROP - PROPERTY CLAIM

PI - PERSONAL INJURY CLAIM

APPR - APPROVED (settled)

AMT - AMOUNT APPROVED

DEN - DENIED

OTH - OTHER DECISIONS

PEND - PENDING

OD - NUMBER OVERDUE

A/O - AVERAGE NUMBER OF DAYS OVERDUE

A/P - AVERAGE LENGTH OF TIME TO PROCESS

N/A - DATA NOT AVAILABLE

ADMINISTRATIVE CLAIMS - 1997 FIRST QUARTER REPORT OCTOBER 1, 1996 THROUGH DECEMBER 31, 1996

LOC	NUM	PROP	PI	APPR	AMT	DEN	отн	PEND	OD	A/0	A/P
MXR	177	153	24	13	1191	67	27	213	31	13	37
NER	220	187	33	32	5112	75	38	238	1	0	125
SER	142	128	19	46	6584	73	33	178	37	246	26
NCR	254	182	72	21	3843	100	32	351	129	32	53
SCR	167	126	41	17	2392	64	23	151	12	15	45
WXR	184	123	61	31	7676	106	27	141	13	123	45
со	43	29	14	3	11740	1	42	21	13	0	40
TOT	1187	928	264	163	38538	486	222	1293	33	61	53

QUARTERLY REPORT - ADMINISTRATIVE REMEDIES JULY THRU SEPTEMBER 1997

Administrative Remedy data is provided directly from the Key Indicator (KI/SSS) system. The first three of the attached reports show information on institution filings, regional appeals, and central office appeals aggregated for the Bureau as a whole (BOP - All Institutions). The remaining six reports display by region aggregate information in regional appeals filed by inmates in all institutions in that particular region.

Administrative Remedy data for Community Corrections is provided in Part II of this Quarterly Report.

Some observations about the data in the attached reports are as follows.

- o The total number of filings for this quarter showed a slight decrease at the institution level, a decrease at the regional level, and an increase at the central office level. Institution filings went from 3,873 to 3,854, regional appeals from 2,448 to 2,228 and central office appeals from 940 to 962.
- o Grant rates for this quarter increased at the institution regional and regional office levels, and decreased at the central office level. The grant rate at the institution level for this quarter was 14.9%, compared to 13.2% last quarter. The grant rate at the regional office level was 9.7%, compared to 7.9% the previous quarter. The grant rate at the central office level was 1.1%, compared to 1.4% the previous quarter.
- o Staff Complaints again surpassed UDC Actions as the highest category at the institution level and increased from the previous quarter (15.8% or 611 of the 3,873 filed compared to 16.2% or 623 of the 3,854 filed this guarter).
- o UDC Actions was the second highest category at the institution level. UDC Actions made up 14.6%, or 563 of the 3,854 requests filed. Last quarter, UDC Actions also ranked as the second highest category at 14.5% or 562 of the 3,873 requests filed.

- o Other categories in the top ten at the institution level were: Medical (10.7%), Classification (7.0%), Institution Operations (6.6%), Institution Programs (5.3%), Transfer (5.3%), Jail Time (4.9%), Work Assignments (4.5%), and Legal (4.0%). The categories in the top ten remained fairly constant. However, Special Housing complaints, which had ranked in the top ten for most of 1996, and was in the top ten last quarter, did not appear in the top ten ranking this quarter. Community Programs, which had appeared in the top ten for the last quarter of 1996 and the first two quarters of 1997, due to inmates being denied early release eligibility based on ineligibility for community programs, did not make the top ten for the second consecutive quarter.
- o The highest number of regional appeals (505) was filed in the Mid Atlantic Region, which has the forth lowest number of inmates (16,546). The lowest number of appeals (267) was filed in the Western Region, which has the lowest number of inmates (12,724). The North Central Region had the second highest number of appeals filed (428), with the fifth lowest number of inmates (15,114). This is significant as the North Central Region has had the highest number of appeals since January 1995.
- o The highest percentage of grants at the regional office level was in the Northeast Region (14.6% or 59). Twentynine of the 59 grants were in the DHO Appeals and UDC Actions categories. The second highest percentage of grants was in the Western Region (11.6% or 30). Seventeen of the 30 grants were in the DHO Appeals category. The lowest number of grants (29 or 7.1%) was in the Southeast Region, which also has the fourth highest number of appeals.
- o At the central office level, filings for DHO appeals was the highest category (22.5% or 216). This is an increase from last quarter (20.4% or 192).
- o For central office appeals, Jail Time was the second highest category (10.2%, or 98). The remaining categories in the top five were: Staff (8.6% or 83), Medical (8.0% or 77), and Classification (7.5% or 72).
- o At the central office level, the response time was 31.05 days, compared to 32.95 days the previous quarter. This reflects the extended period of time ISM and Medical are taking to respond to their respective appeals. Also, cases referred to the LCI Branch for early release eligibility, compassionate release, and religious issues are taking an extended period of time to be returned for response due to the complexity of the issues. At the regional office level, the response time was 27.81 days. At the institution level, the response time was 15.83 days.

Date of request: 10/17/97:08.39 Summary Period: 23Jun97 thru 21Sep97

Number of Months Found: 3

ADMINISTRATIVE REMEDIES TRACKING DATA CENTRAL OFFICE APPEALS FOR: BOP ALL INSTITUTIONS

Institution Security Level: Region: BOP

Number of Inmates in Population: 100377.84 (average daily over time span)

Filed During Period: 962 Rate Filed Per 100 Inmates: 0.96
Answered During Period: 1135 Pending at End of Period: 356
Answered On Time: 1005(88.5%) Overdue: 16

Average Time for Response: 31.05 days

		REMEDI	ES INITIA	ATED		*		REMEDIE	S RESO	LVED
SUBJECT BREAKDOWN	Numbe: Perce: Submi	nt P	umber & ercent ejected	P€	mber & ercent lled	* * *	· Pe	umber & ercent nswered	Pe	mber & rcent anted
Classificatn Non-mail Com Comm Prgms Staff Control Unit DHO Appeals Educatn/Rec F Operatn Legal Mail Srch/Restrnt Spec Housing Transfer UDC Actions Visiting Work Assign Dental Care	4 0 55 3 142 9 3 0 354 23 13 0 19 1 74 4 54 3 78 5 25 1 5 0 36 2 71 4 110 7 17- 1 42 2	.5% 22 .6% 22 .3% 59 .2% 138 .8% 26 .8% 26 .1% 34 .6% 34 .6% 18 .4% 28 .1% 40 .1% 18	0.48 3.48 10.48 10.48 24.39 24.39 4.39 4.39 4.00 3.48 7.48 7.48	72 233 83 1 216 8 15 48 35 44 17 4 18 43 70 9 25	8.18 0.15 22.88 1.06 1.06 1.58 1.06 1.58 1.09 1.58 1.09 1.58 1.09 1.09 1.09 1.09 1.09 1.09 1.09 1.09	*****	82 2 35 90 2 248 11 12 47 38 40 26 5 23 47 81 16 23	2.0%	1 0 0 0 0 1 0 0 0 1 0 0 0 0 1	1.00 0.00 0.00 0.00 0.00 0.00 0.00 0.00
Dental Care Forced Med Medical Disability Mental Hlth Jail Time Records Sentence Com	1 0 109 7 7 0 4 0 131 8 15 1	.3% 1 .1% 0 .1% 32 .5% 4 .3% 1 .6% 33 .0% 10 .8% 14	0.2% 0.0% 5.6% 0.7% 0.2% 5.8% 1.8% 2.5%	3 1 77 3 3 98 5 29	0.3% % 0.1% % 0.3% % 0.3% % 0.2% % 0.5% % 3.0% % 3.	t t t t t	3 1 111 2 6 145 6 33	0.3% 0.1% 9.8% 0.2% 0.5% 12.8% 0.5% 2.9%	0 0 3 0 0 3 0 2	0.0% 0.0% 2.7% 0.0% 0.0% 2.1% 0.0%
TOTALS: % of Submitted % of Answered			100.0% 37.2%	962	100.0% * 62.8% *	1	.135	100.0%	13	N/A 1.1%
Reason for Regulation Vintimely No informal response results in the second results represented the second results resu	resolutio		24.8%) 0.4%) 20.4%)	Re	ong leve -submit her page:		of 1		311(!	L4.8%) 54.7%) L2.7%)

Date of request: 10/17/97:08.39 Summary Period: 23Jun97 thru 21Sep97

Number of Months Found: 3

ADMINISTRATIVE REMEDIES TRACKING DATA REGIONAL OFFICE APPEALS FOR: BOP ALL INSTITUTIONS

Institution Security Level: Region: BOP

Number of Inmates in Population: 100377.84 (average daily over time span)

Filed During Period: 2228 Rate Filed Per 100 Inmates: 2.22
Answered During Period: 2347 Pending at End of Period: 740
Answered On Time: 2246(95.7%) Overdue: 4

Average Time for Response: 27.81 days

		R	EMEDI	es initi		* REMEDIES RESOLVED						
SUBJECT BREAKDOWN	P	umber & ercent ubmitted	Pe	Number & Num Percent Per Rejected Fil				* N1 * P	umber & ercent nswered	Pe	Number & Percent Granted	
Classificatn Non-mail Com Comm Prgms Staff Control Unit DHO Appeals Educatn/Rec Operatn Operatn Legal Mail Srch/Restrnt Spec Housing Transfer UDC Actions Visiting Work Assign	193 12 94 380 958 33 23 123 119 107 51 55 64 159 252 20 84	6.1% 0.4% 3.0% 12.1% 30.4% 1.0% 3.9% 3.4% 0.2% 3.4% 0.2% 5.0% 0.6%	48 2 23 169 0 278 4 26 24 37 20 2 17 70 69 17	502.544.8888888888888888888888888888888888	145 10 71 211 680 29 19 97 95 70 31 47 89 183 11	0.48 3.28 9.58 0.08	*****	145 127 67 226 741 32 29 98 97 71 36 69 90 185 17	6.2% 0.5%% 9.6%% 1.4%% 1.22%% 4.1%% 1.5%% 7.0% 2.8%% 70.3	7 16 14 0 89 3 3 9 4 4 4 1 4 5 45 0 4	4.88 8.388 9.288 0.088 10.28 10.28 10.388 11.788 11	
Dental Care Forced Med Medical Disability Mental H1th Jail Time Records Sentence Com	12 0 200 7 6 151 50 45	0.4% 0.0% 6.4% 0.2% 0.2% 4.8% 1.6%	3 0 49 2 2 30 4 11	0.3% 0.0% 5.3% 0.2% 0.2% 3.3% 0.4% 1.2%	9 0 151 5 4 121 46 34	0.2%	* * * * * * * *	6 0 162 2 6 125 17 37	0.3% 0.0% 6.9% 0.1% 0.3% 5.3% 0.7%	2 0 14 0 0 5 1 2	33.3% 0.0% 8.6% 0.0% 0.0% 4.0% 5.9% 5.4%	
TOTALS: % of Submitte % of Answered	d: -	100.0% 100.0%	920	100.0% 29.2%	2228	100.0% 70.8%	* * *	2347	100.0%	227	N/A 9.7%	
Reason for Re Untimely No informal achments SS 10/1	resol		92(81(87(COF-0	10.0%) 8.8%) 9.5%)	Re	ong lev submit her page	•	1 of 1			6.4%) 42.5%) 30.3%)	

Date of request: 10/17/97:08.38 Summary Period: 23Jun97 thru 21Sep97

Number of Months Found: 3

ADMINISTRATIVE REMEDIES TRACKING DATA INSTITUTION FILINGS FOR: BOP ALL INSTITUTIONS

Institution Security Level: Region: BOP

Number of Inmates in Population: 100377.84 (average daily over time span)

Filed During Period: 3854 Rate Filed Per 100 Inmates: 3.84
Answered During Period: 3838 Pending at End of Period: 1245
Answered On Time: 3601(93.8%) Overdue: 319

Average Time for Response: 15.83 days

		REMEDI	ES INITI		* REMEDIES RESOLVED						
SUBJECT BREAKDOWN	Number Percent Submitt	P	umber & ercent ejected	P	Number & Percent Filed			umber & ercent nswered	Number & Percent Granted		
Classificatn Non-mail Com Comm Prgms Staff Control Unit DHO Appeals Educatn/Rec F Operatn Insc Program Legal Mail Srch/Restrnt Spec Housing Transfer UDC Actions Visiting Work Assign	324 6.7 22 0.5 171 3.5 810 16.7 3 0.1 65 1.3 97 2.0 71 1.5 327 6.7 244 5.0 206 4.2 113 2.3 19 0.4 183 3.8 262 5.4 729 15.0 63 1.3 214 4.4	0 29 187 0 56 18 11 72 38 52 22 3 56 56 56 56 56 56 56 56 56 56 56 56 56		269 222 142 623 3 9 79 60 255 206 154 91 16 130 206 563 54 173	0.68%%%%%%%%%%%%%%%%%%%%%%%%%%%%%%%%%%%%	****	260 21 152 604 3 13 73 59 266 205 148 90 16 138 203 576 49 184	4.8%	21 14 74 1 5 16 9 50 27 28 10 0 21 23 103 3	8.1% 4.8% 9.2% 12.3% 13.5% 15.3% 15.3% 18.2% 11.0% 15.3% 11.0% 15.3% 14.1%	
Dental Care Forced Med Medical Disability Mental Hlth Jail Time Records Sentence Com	36 0.75 0 0.05 476 9.85 25 0.55 16 0.35 219 4.55 81 1.75 72 1.55	6 0 63 63 6 3 3 3 1 5 15	0.4% 0.0% 6.3% 0.0% 0.3% 3.1% 1.5%	32 0 413 25 13 188 66	10.7% 0.6% 0.3%	* * * * * * * *	29 0 405 20 14 189 63 58	0.8% 0.0% 10.6% 0.5% 0.4% 4.9% 1.6%	9 0 92 7 1 15 7 9	31.0% 0.0% 22.7% 35.0% 7.1% 7.9% 11.1% 15.5%	
TOTALS: % of Submitte % of Answered			100.0% 20.5%	3854	100.0% 79.5%		3838	100.0%	572	N/A 14.9%	
Reason for Re Untimely No informal achments k ;S 10/1	-	111(413(0(COF-0	11.2%) 41.5%) 0.0%)	Re	ong lev -submit her page	•	of 1			6.5%) 36.3%) 23.2%)	

Summary Period: 23Jun97 thru 21Sep97 Date of request: 10/17/97:08.40

Number of Months Found: 3

ADMINISTRATIVE REMEDIES TRACKING DATA REGIONAL OFFICE APPEALS FOR: MID ATLANTIC REGION

Institution Security Level: Region: MXR

Number of Inmates in Population: 16546.145 (average daily over time span)

Rate Filed Per 100 Inmates: Pending at End of Period: 3.05 Filed During Period: Answered During Period: 505 508 136 497(97.8%) Overdue: 3

Answered On Time: Average Time for Response: 23.87 days

Average rime		KCBP0115	c. ₂	3.07 day	U	•					
			REMEDI			* REMEDIES RESOLVED					
SUBJECT BREAKDOWN	P	umber & ercent ubmitte	P	umber & ercent ejected	P	umber & ercent iled	* * *	Nı Pe Aı	umber & ercent aswered	Pe	mber & ercent canted
Classificatn Non-mail Com Comm Prgms Staff Control Unit DHO Appeals Educatn/Rec T d Operatn Legal Mail Srch/Restrnt Spec Housing Transfer UDC Actions Visiting Work Assign	65 50 71 0 118 6 8 27 17 46 5 1 17 27 81 5	9.5% 0.7% 10.3% 10.2% 17.2% 1.2% 1.2% 2.5% 0.7% 2.5% 11.8% 11.8%	1 5 31 0 21	10.5% 0.6% 2.8% 17.1% 0.0% 11.6% 0.6% 2.2% 11.6% 1.1% 7.2% 12.6% 12.8%	46 4 15 40 97 6 7 23 14 25 3 14 15 4 21	701114250022110	*	48 3 15 40 0 121 9 10 23 16 22 4 1 17 18 57 3	9.4% 0.6% 3.9% 7.9% 23.8% 2.5% 4.5% 4.3% 0.2% 3.5% 3.5% 11.6%	1 0 4 1 0 11 1 0 1 2 0 0 1 3 15 0	2.1% 0.0% 26.7% 2.5% 9.1% 11.0% 9.1% 0.0% 9.0% 5.7% 0.0% 5.7% 0.0%
Dental Care Forced Med Medical Disability Mental Hlth Jail Time Records Sentence Com	2 0 65 1 2 24 30 17	0.3% 0.0% 9.5% 0.1% 0.3% 3.5% 4.4% 2.5%	1 0 18 0 0 2 3 5	0.6% 0.0% 9.9% 0.0% 1.1% 1.7% 2.8%	1 0 47 1 2 22 27 12	0.0% 9.3% 0.2% 0.4% 4.4% 5.3%	* *	1 0 44 0 3 19 3	0.2% 0.0% 8.7% 0.0% 0.6% 3.7% 0.6% 2.2%	0 0 4 0 0 0	0.0% 0.0% 9.1% 0.0% 0.0% 0.0%
TOTALS: % of Submitted % of Answered	i:	100.0% 100.0%	181	100.0% 26.4%	505	100.0% 73.6%	*	508	100.0%	46	N/A 9.1%
Reason for Re- Untimely No informal nachments I 3S 10/17	cesol		8 (12 (28 (COF-0	4.4%) 6.6%) 15.5%)	Re	cong leve e-submit her page		of 1			2.8%) 43.6%) 38.7%)

Date of request: 10/17/97:08.40 Summary Period: 23Jun97 thru 21Sep97

Number of Months Found: 3

ADMINISTRATIVE REMEDIES TRACKING DATA REGIONAL OFFICE APPEALS FOR: NORTHEAST REGION

Institution Security Level: Region: NER

Number of Inmates in Population: 19319.739 (average daily over time span)

Filed During Period: 389 Rate Filed Per 100 Inmates: 2.01
Answered During Period: 405 Pending at End of Period: 144
Answered On Time: 405(100.0%) Overdue: 0

Average Time for Response: 27.59 days

		RI	EMEDIE	ES INITIA	*	KENDDID KDOODVDD							
SUBJECT BREAKDOWN	Pe	mber & rcent bmitted	Pe	umber & ercent ejected	Percent			Pe	umber & ercent nswered	Pe	Number & Percent Granted		
Classificatn Non-mail Com Comm Prgms Staff Control Unit DHO Appeals Educatn/Rec F Operatn Legal Mail Srch/Restrnt Spec Housing Transfer UDC Actions Visiting Work Assign	21 2 17 60 0 212 2 4 23 27 13 19 2 18 20 45 7	2.6%	7 0 6 18 0 82 0 2 6 7 3 8 1 6 8 11 4	303904 4013314034620	14 2 11 42 0 130 2 2 17 20 10 11 12 12 34 3	30210.4.5.5.4.8.8.8.8.8.8.8.8.8.8.8.8.8.8.8.8		19 5 10 41 0 133 20 17 14 11 3 14 9 33 2 15	3.7%	3 1 2 8 0 16 1 0 3 1 1 2 1 2 1 3 0 1	15.8% 20.0% 20.0% 19.5% 0.0% 12.0% 50.0% 15.0% 7.1% 18.2% 33.3% 14.3% 14.3% 10.0% 6.7%		
Dental Care Forced Med Medical Disability Mental Hlth Jail Time Records Sentence Com	3 0 32 0 1 20 4 5	0.5% 0.0% 5.6% 0.2% 3.5% 0.7%	1 0 7 0 0 4 0 1	0.5% 0.0% 3.8% 0.0% 0.0% 2.2% 0.5%	2 0 25 0 1 16 4 4	0.5% * 0.0% * 0.0% * 0.3% * 4.1% * 1.0% *		1 0 26 1 1 16 4 5	0.2% 0.0% 6.4% 0.2% 4.0% 1.0%	0 0 1 0 0 1 1	0.0% 0.0% 3.8% 0.0% 0.0% 6.3% 25.0% 0.0%		
TOTALS: % of Submitted % of Answered:	1: :	100.0% 100.0%	183	100.0% 32.0%	389	100.0% * 68.0% * *		405	100.0%	59	N/A 14.6%		
Reason for Rej Untimely No informal r achments K S 10/17	esol		0(14(13.7%) 0.0%) 7.7%)	Re	ong leve -submit her page:		of 1	-		1.1%) 50.3%) 23.5%)		

Date of request: 10/17/97:08.40 Summary Period: 23Jun97 thru 21Sep97

Number of Months Found: 3

ADMINISTRATIVE REMEDIES TRACKING DATA REGIONAL OFFICE APPEALS FOR: SOUTHEAST REGION

Institution Security Level: Region: SER

Number of Inmates in Population: 18567.557 (average daily over time span)

Filed During Period: 323 Rate Filed Per 100 Inmates: 1.74
Answered During Period: 406 Pending at End of Period: 104
Answered On Time: 351(86.5%) Overdue: 0

Average Time for Response: 30.92 days

REMEDIES INITIATED * REMEDIES RESOLVED											
		F	REMEDI	ES INITI		*		REMEDIE	S RESC	DLVED	
SUBJECT BREAKDOWN	P	umber & ercent ubmitted	P	umber & ercent ejected	Pe	Number & Percent Filed			umber & ercent nswered	Pė	umber & ercent canted
Classificatn Non-mail Com Comm Prgms Staff Control Unit DHO Appeals Educatn/Rec F i Operatn Program Legal Mail Srch/Restrnt Spec Housing Transfer UDC Actions Visiting Work Assign	18 1 7 40 0 179 8 0 9 17 11 3 0 7 23 26 6	4.3888888888888888888888888888888888888	4 0 0 18 0 43 2 0 2 2 4 1 0 1 9 3 0	4.1% 0.0% 0.0% 18.6% 0.0% 44.3% 0.1% 2.1% 1.0% 0.0% 1.0% 1.0%	14 1 7 22 0 136 0 7 15 7 2 0 6 14 23 1 5	26019024 1024 1024 1024 1031 1031 1031 1031 1031 1031 1031 103	*	13 3 9 30 0 167 3 2 4 19 8 6 1 18 28 4 8	3.2% 0.2% 2.2% 7.4% 0.1% 0.5% 41.7% 1.0% 2.5% 4.9% 4.9% 1.0%	0 0 0 1 0 12 0 0 0 2 0 0 0 0 0 0 0 0	0.0% 0.0% 0.0% 3.3% 0.0% 7.2% 0.0% 0.0% 0.0% 0.0% 0.0% 0.0% 0.0% 0
Dental Care Forced Med Medical Disability Mental Hlth Jail Time Records Sentence Com	3 0 29 1 0 22 3 6	0.7% 0.0% 6.9% 0.2% 0.0% 5.2% 0.7%	0 0 3 0 0 4 0	0.0% 0.0% 3.1% 0.0% 0.0% 4.1% 0.0%	3 0 26 1 0 18 3 6	0.0% 8.0% 0.3% 0.0% 5.6% 0.9%	* * *	3 0 40 0 0 22 4 8	0.7% 0.0% 9.9% 0.0% 0.0% 5.4% 1.0%	1 0 8 0 0 1	33.3% 0.0% 20.0% 0.0% 0.0% 4.5% 0.0%
TOTALS: % of Submitted % of Answered:	i: -	100.0% 100.0%	97	100.0%	323	100.0%	*	406	100.0%	29	N/A 7.1%
Reason for Regulation Residence Reason for Regulation Residence Reason for Regulation Residence Reason for Regulation Reg	resol		0 (0 (4 (COF-0	0.0%) 0.0%) 4.1%)	Re	ong leve -submit her page		of 1		57 (30.9%) 58.8%) 55.7%)

Date of request: 10/17/97:08.40 Summary Period: 23Jun97 thru 21Sep97

Number of Months Found: 3

ADMINISTRATIVE REMEDIES TRACKING DATA REGIONAL OFFICE APPEALS FOR: NORTH CENTRAL REGION

Institution Security Level: Region: NCR

Number of Inmates in Population: 15114.343 (average daily over time span)

Filed During Period: 428 Rate Filed Per 100 Inmates: 2.83 Answered During Period: Pending at End of Period: 159 470 Answered On Time: Average Time for Response: 442 (94.0%) Overdue: 1

34.20 days

		REME	EDIE	S INITIA		* REMEDIES RESOLVED						
SUBJECT BREAKDOWN	Numbe Perce Submi	ent	Pe	mber & rcent jected	Number & Percent Filed			Nı Pe	umber & ercent nswered	Number & Percent Granted		
Classificatn Non-mail Com Comm Prgms Staff Control Unit DHO Appeals Educatn/Rec F Operatn Inco Program Legal Mail Srch/Restrnt Spec Housing Transfer UDC Actions Visiting Work Assign	2 0 16 2 84 14 0 0 178 29 14 2 3 0 26 4 30 5 20 3 11 1 15 2 38 6 48 8	0 0 0 0 0 0 0 0 0 0 0 0 0 0 0 0 0 0 0	6 1 3 31 0 62 2 0 5 6 7 3 0 3 13 12 0 2	3.6% 0.6% 1.83% 18.3% 36.7% 1.0% 3.6% 3.6% 4.1% 0.0% 4.1% 0.0% 1.8% 7.1% 0.0%	28 13 53 0 116 12 3 21 24 13 8 1 25 36 19	0.1888888888888888888888888888888888888	*****	27 0 7 59 0 134 15 6 24 21 14 6 0 28 36 3	5.78 0.088 12.688 12.688 3.288 1.388 1.388 1.388 1.388 1.388 1.088	2 0 0 0 0 17 0 0 0 0 0 1 9 0	7.4% 0.0% 0.0% 0.0% 0.0% 0.0% 0.0% 0.0% 0	
Dental Care Forced Med Medical Disability Mental Hlth Jail Time Records Sentence Com	0 0 31 5 1 0 2 0 16 2 8 1).0%).0% j.2%).3%).3% !.3%	0 0 5 1 1 4 0 2	0.0% 0.0% 3.0% 0.6% 0.6% 2.4% 0.0%	0 0 26 0 1 12 8 5	0.0% 6.1% 0.0% 0.2% 2.8% 1.9%	* * * * * * * *	0 0 27 0 1 15 4 8	0.0% 0.0% 5.7% 0.0% 0.2% 3.2% 0.9% 1.7%	0 0 0 0 0 0	0.0% 0.0% 0.0% 0.0% 0.0% 0.0%	
TOTALS: % of Submitted % of Answered:	1: 100).0% 1).0%	.69 :	100.0% 28.3%	428	100.0ዩ 71.7ዩ	*	470	100.0%	30	N/A 6.4%	
Reason for Reg Untimely No informal nachments A 3S 10/17		on 4 2	8(:	16.6%) 28.4%) 14.8%)	Re	ong lev -submit her page	•	of 1	L	10 (75 (8 (5.9%) 44.4%) 4.7%)	

Date of request: 10/17/97:08.40 Summary Period: 23Jun97 thru 21Sep97

Number of Months Found: 3

ADMINISTRATIVE REMEDIES TRACKING DATA REGIONAL OFFICE APPEALS FOR: SOUTH CENTRAL REGION

Institution Security Level: Region: SCR

Number of Inmates in Population: 18106.232 (average daily over time span)

Filed During Period: 316 Rate Filed Per 100 Inmates: 1.75
Answered During Period: 300 Pending at End of Period: 147
Answered On Time: 295(98.3%) Overdue: 0

Average Time for Response: 31.47 days

		R	EMEDII	ES INITIA	*	RECEDIED RESCEVED						
SUBJECT BREAKDOWN	P	umber & ercent ubmitted	Pe	umber & ercent ejected	Number & Percent Filed			Pe	imber & ercent iswered	Number & Percent Granted		
Classificath Non-mail Com Comm Prgms Staff Control Unit DHO Appeals Educatn/Rec Operatn Loc Program Legal Mail Srch/Restrnt Spec Housing Transfer UDC Actions Visiting Work Assign	30 2 15 61 0 130 2 4 22 20 5 9 1 5 29 29 20	6.3 3.4 3.2 3.8 3.2 3.8 3.2 3.4 3.6 3.4 3.6 3.6 3.6 3.6 3.6 3.6 3.6 3.6 3.6 3.6	7 0 5 37 0 28 0 1 5 6 0 5 1 3 14 11 2 8	4.08 0.18 0.18 0.58 0.68 17.08 0.18 0.18 0.18 0.18 0.18 0.18 0.18 0	23 2 10 24 0 102 2 3 17 14 5 4 0 2 15 18 1	0.68 3 7.68 3 7.68 3 0.08 3 0.98 3 0.98 3 1.68 3	t t t	20 1 11 27 0 85 3 3 17 14 5 6 1 2 8 19 3	6.7% 0.3% 9.0% 9.0% 1.0% 1.0% 1.7% 1.7% 2.3% 1.0% 1.3% 4.3%	1 0 0 1 0 16 1 0 2 0 0 0 2 0 0 0 5 0 0	5.0% 0.0% 0.0% 3.7% 0.0% 18.8% 0.0% 11.8% 0.0% 0.0% 0.0% 0.0% 0.0%	
Dental Care Forced Med Medical Disability Mental Hlth Jail Time Records Sentence Com	1 0 30 1 0 48 4 5	0.2% 0.0% 6.3% 0.2% 0.0% 10.1% 0.8%	0 0 13 0 0 11 1 2	0.0% 0.0% 8.1% 0.0% 0.0% 6.9% 0.6%	1 0 17 1 0 37 3	0.3% * 0.0% * 5.4% * 0.3% * 0.0% * 11.7% * 0.9% *	* * * * * * * * * * * * * * * * * * *	0 0 16 1 1 40 2 2	0.0% 0.0% 5.3% 0.3% 0.3% 13.3% 0.7%	0 0 1 0 0 3 0	0.0% 0.0% 6.3% 0.0% 0.0% 7.5% 0.0%	
TOTALS: % of Submitted % of Answered:	: :	100.0%	160	100.0% 33.6%	316	100.0% * 66.4% *			100.0%	33	N/A 11.0%	
Reason for Reg Untimely No informal nachments 1 3S 10/17	resol		20 (8 (12.5%) 12.5%) 5.0%)	Re	ong leve -submit her page:		of 1			6.9%) 37.5%) 37.5%)	

Summary Period: 23Jun97 thru 21Sep97 Date of request: 10/17/97:08.40

Number of Months Found: 3

ADMINISTRATIVE REMEDIES TRACKING DATA REGIONAL OFFICE APPEALS FOR: WESTERN REGION

Institution Security Level: Region: WXR

Number of Inmates in Population: 12723.822 (average daily over time span)

267 Rate Filed Per 100 Inmates: 258 Pending at End of Period: 256(99.2%) Overdue: Filed During Period: Answered During Period: 50

Answered On Time: 256(99.2 Average Time for Response: 16.03 days

		J	REMEDI	ES INITIA		* REMEDIES RESOLVED						
SUBJECT BREAKDOWN	P	umber & ercent ubmitted	P	umber & ercent ejected	Number Perce File	ent	* N	umber & ercent nswered	P	Number & Percent Granted		
Classificatn Non-mail Com Comm Prgms Staff Control Unit DHO Appeals Educatn/Rec loperatn Operatn Legal Mail Srch/Restrnt Spec Housing Transfer UDC Actions Visiting Work Assign	25 0 19 64 0 141 1 4 16 8 12 2 22 23 3 6	6.3% 0.8% 16.05 16.05 1.00% 1.	5 0 4 34 0 42 0 .0 4 0 2 1 0 1 13 10 2	3.88 0.08 3.18 26.28 0.08 0.08 0.08 0.08 0.58 0.08 0.08 0.0	0 (15 5 5 5 5 5 5 5 5 5 5 5 5 5 5 5 5 5 5	************** **********************	18 0 15 29 0 101 0 5 10 10 8 3 0 2 11 12 2 6	0.0% 5.8% 11.2% 0.0% 39.1% 39% 39% 32% 08% 4.3%	0 0 0 3 0 17 0 2 2 1 1 0 0 0 1	0.0% 0.0% 0.0% 10.3% 16.8% 0.0% 40.0% 20.0% 10.0% 10.0% 0.0% 0.0% 0.0% 0.0% 0.0% 0.0%		
Dental Care Forced Med Medical Disability Mental Hlth Jail Time Records Sentence Com	3 0 13 3 1 21 1 5	0.8% 0.0% 3.3% 0.8% 0.3% 5.3% 1.3%	1 0 3 1 1 5 0	0.8% 0.0% 2.3% 0.8% 0.8% 0.0% 0.8%	0 0 10 3 2 0 0 0 16 6	* * * * * * * * * * * * * * * * * * *	1 0 9 0 0 13 0 3	0.4% 0.0% 3.5% 0.0% 0.0% 5.0% 0.0%	1 0 0 0 0 0 0	100.0% 0.0% 0.0% 0.0% 0.0% 0.0% 33.3%		
TOTALS: % of Submitted % of Answered:		100.0%	130	100.0% 32.7%	267 100 67	* .0% * .3% *	258	100.0%	30	N/A 11.6%		
Reason for Rej Untimely No informal r achments SS 10/17	resol	ution	11(1(8(COF-0	8.5%) 0.8%) 6.2%)	Re-su Other		l of :	1	1(28(44(0.8%) 21.5%) 33.8%)		

PART II

QUARTERLY REPORT - ADMINISTRATIVE REMEDIES FOR COMMUNITY CORRECTIONS

No significant trends noted.

Summary Period: 23Jun97 thru 21Sep97 Date of request: 10/17/97:08.43

Number of Months Found: 3

COMMUNITY CORRECTIONS ADMINISTRATIVE REMEDIES TRACKING DATA CCM FILINGS FOR: All Community Corrections

Number of Inmates in Population: 11199.294 (average daily over time span) Region:

Filed During Period: Answered During Period: Rate Filed Per 100 Inmates: Pending at End of Period: .52 43 76 Answered On Time: Average Time for Response: 37(86.0) Overdue: 74

13.60 days

	or neppon	JC. 4.	J. J. Gay S				
		TED	* REMEDIES RESOLVED				
SUBJECT BREAKDOWN	Number a Percent Submitte	Pe	umber & ercent ejected	Number & Percent Filed		Number & Percent Answered	Number & Percent Granted
Classificath Non-mail Com Comm Prgms Staff Control Unit CCM/Major Educatn/Rec	0 0.09 0 0.09 38 70.49 0 0.09 1 1.99 0 0.09 1 1.99 1 1.99 1 1.99 1 1.99 1 1.99 1 1.99 1 1.99 0 0.09 0 0.09 0 0.09 0 0.09 0 0.09 0 0.09 0 0.09		00000000000000000000000000000000000000	0 0.08 * * 0 0.08 * * 0 0.08 * * * 0 0.08 * * * 0 0.08 * * * 0 0.08 * * * * 0 0.08 * * * * 0 0.08 * * * * 0 0.08 * * * * 0 0.08 * * * * 0 0.08 * * * * 0 0.08 * * * * * 0 0.08 * * * * * * 0 0.08 * * * * * * 0 0.08 * * * * * * * 0 0.08 * * * * * * * 0 0.08 * * * * * * * 0 0.08 * * * * * * * 0 0.08 * * * * * * * * 0 0.08 * * * * * * * 0 0.08 * * * * * * * * 0 0.08 * * * * * * * * 0 0.08 * * * * * * * * * * * * * * * * * * *	3	0 0.0% 0.0% 0.0% 0.0% 0.0% 0.0% 0.0% 0.	0 0.0% 0 0.0% 0 0.0% 0 0.0% 0 0.0% 0 0.0% 0 0.0% 0 0.0% 1 100.0% 1 100.0% 0 0.0% 0 0.0% 0 0.0% 0 0.0% 0 0.0% 0 0.0% 0 0.0%
Dental Care Forced Med Medical Disability Mental Hlth Jail Time Records Sentence Com	0 0.0% 0 0.0% 1 1.9% 0 0.0% 0 0.0% 2 3.7% 1 1.9% 2 3.7%	5 0 5 0 5 0 5 0 5 0	0.0% 0.0% 0.0% 0.0% 0.0% 0.0%	0 0.0% * 0 0.0% * 1 1.9% * 0 0.0% * 0 0.0% * 2 3.8% * 1 1.9% * 2 3.8% *		0 0.0% 0 0.0% 1 2.3% 0 0.0% 0 0.0% 1 2.3% 1 2.3% 1 2.3%	0 0.0% 0 0.0% 0 0.0% 0 0.0% 0 0.0% 1 100.0% 1 100.0%
TOTALS: % of Submitted % of Answered:			100.0% 3.7%	52 100.0% * 96.3% *	4	3 100.0% 100.0%	6 N/A 14.0%
Reason for Rej Untimely No informal r achments SS 10/17		0 (1 (0 (COF-0	0.0) 50.0) 0.0)	Wrong leve Re-submit Other page:		1 ·	0(0.0) 0(0.0) 0(0.0)

Date of request: 10/17/97:08.44 Summary Period: 23Jun97 thru 21Sep97

Number of Months Found: 3

COMMUNITY CORRECTIONS ADMINISTRATIVE REMEDIES TRACKING DATA REGIONAL OFFICE APPEALS FOR: All Community Corrections

Number of Inmates in Population: 11199.294 (average daily over time span) Region:

Filed During Period: 33 Answered During Period: 35 34(97.1) Answered On Time:

Rate Filed Per 100 Inmates: Pending at End of Period: 11 Overdue: 0

Average Time for Response: 26.94 days

Average Time I	OL I	response	:: 20	5.94 day	5						
	F	*	KENEDIED KEGGEVED								
SUBJECT BREAKDOWN	Pe	mber & ercent ubmitted	Pe	umber & ercent ejected	Pe	mber & ercent led	* * * *	Pe	mber & ercent iswered	Pe	mber & rcent anted
Classificatn Non-mail Com Comm Prgms Staff Control Unit CCM/Major Educatn/Rec Food J Operatn Program Lal Mail Srch/Restrnt Spec Housing Transfer CDC/Minor Visiting Work Assign	0 0 7 1 0 37 0 0 1 0 0 1 0 0 2 2 0	0.08 0.028 13.988 0.088 0.988 0.988 0.988 0.088 0.088 0.088	0 0 4 1 0 10 0 0 1 0 0 0 0 2 0	0.08 0.08 0.008 5.008 5.008 0.008 5.008 0.008 0.008 0.008 0.008	0 0 3 0 0 27 0 0 0 0 0 0 0	0.0% 0.0% 0.0% 0.0%	*****	0 0 3 0 0 32 0 0 0 0 0 0 0	0.08 0.068 0.068 0.088 0.088 0.088 0.08888888888	0 0 1 0 0 9 0 0 0 0 0 0	0.0% 0.0% 33.3% 0.0% 0.0% 0.0% 0.0% 0.0%
Dental Care Forced Med Medical Disability Mental Hlth Jail Time Records Sentence Com	0 0 0 0 0 1	0.0% 0.0% 0.0% 0.0% 0.3% 1.9% 0.0%	0 0 0 0 0 1 0	0.0% 0.0% 0.0% 0.0% 5.0% 0.0%	0 0 0 0 0	0.0% 0.0% 0.0% 0.0% 0.0% 0.0% 3.0%	* * * * * * * * * *	0 0 0 0 0 0	0.0% 0.0% 0.0% 0.0% 0.0% 0.0%	0 0 0 0 0 0 0	0.0% 0.0% 0.0% 0.0% 0.0% 0.0%
TOTALS: % of Submitted % of Answered:	:	100.0%	20	100.0% 37.7%	33	100.0% 62.3%			100.0%	10	N/A 28.6%
Reason for Rej Untimely No informal r Attachments K SS 10/17	esol		0 (1 (0 (COF-0	0.0) 5.0) 0.0)	Re Ot	ong lev -submit her page		of 1		11(10.0) 55.0) 25.0)

Date of request: 10/17/97:08.44 Summary Period: 23Jun97 thru 21Sep97

Number of Months Found: 3

COMMUNITY CORRECTIONS ADMINISTRATIVE REMEDIES TRACKING DATA CENTRAL OFFICE APPEALS FOR: All Community Corrections

Number of Inmates in Population: 11199.294 (average daily over time span)

Region:

Filed During Period: 2 Rate Filed Per 100 Inmates: 0.02
Answered During Period: 2 Pending at End of Period: 2
Answered On Time: 1(50.0) Overdue: 0
Average Time for Response: * days

		R	EMEDI	ES INITIA	TED		*		REMEDIES	RESO	LVED
SUBJECT BREAKDOWN	Pe	imber & ercent ibmitted	P	umber & ercent ejected	P	umber & ercent iled		P	umber & ercent nswered	Pe:	mber & rcent anted
Classificatn Non-mail Com Comm Prgms Staff Control Unit CCM/Major Educatn/Rec Food J Operatn Program L Jl Mail Srch/Restrnt Spec Housing Transfer CDC/Minor Visiting Work Assign Dental Care Forced Med Medical Disability Mental Hlth Jail Time Records	0001000000001300 000000	0.070000000000000000000000000000000000	000000000000000000000000000000000000000	00000000000000000000000000000000000000	00010000000001000 0000000	00000000000000000000000000000000000000	* * * * * * * * * * * * * * *	001000100000000000000000000000000000000	00000000000000000000000000000000000000	000000000000000000000000000000000000000	00000000000000000000000000000000000000
Sentence Com TOTALS:	1	16.7%	1	25.0% 100.0%	0	0.0%	* * *	0 2	0.0%	0	0.0% N/A
% of Submitted: % of Answered:	-	100.0%		66.7%	2	33.3%	* *	-	100.0%	J	0.0%
Reason for Reject Untimely No informal res Attachments K SS 10/17/1	sol		1 (0 (0 (COF-0	25.0) 0.0) 0.0)	Re	cong level e-submit ther page	-	of :	1		25.0) 60.0) 0.0)

Number of Months Found: 3

COMMUNITY CORRECTIONS ADMINISTRATIVE REMEDIES TRACKING DATA REGIONAL OFFICE APPEALS FOR:

CC: Mid-Atlantic Region

Number of Inmates in Population: 1584.6254 (average daily over time span)

Region: MXR

Filed During Period: Answered During Period: Rate Filed Per 100 Inmates: 0.06 1

Pending at End of Period: 0 1 Answered On Time: Average Time for Response: 0(0.0) 0 Overdue:

* days

	R	REMEDIES INITIA	ATED *	REMEDIES	RESOLVED
SUBJECT BREAKDOWN	Number & Percent Submitted	Number & Percent Rejected	Number & * Percent * Filed *	Percent	Number & Percent Granted
Classificatn Non-mail Com Comm Prgms Staff Control Unit CCM/Major Educatn/Rec Food J Operatn Program L 1 Mail Srch/Restrnt Spec Housing Transfer CDC/Minor Visiting Work Assign Dental Care Forced Med Medical Disability	0.0% 0.0%	0 0.0% 0	0 0.0% * 0 0.0% *	0 0.0% 0	0 0.0% 0 0.0%
Mental Hlth Jail Time Records Sentence Com	0 0.0% 1 16.7% 0 0.0% 0 0.0%	0 0.0% 1 20.0% 0 0.0% 0 0.0%	0 0.0% * 0 0.0% * 0 0.0% * 0 0.0% *	0 0.0% 0 0.0% 0 0.0% 0 0.0%	0 0.0% 0 0.0% 0 0.0% 0 0.0%
TOTALS: % of Submitted: % of Answered:	6 100.0%	5 100.0% 83.3%	1 100.0% * 16.7% *	0 0.0% 0.0%	0 N/A 0.0%
Reason for Reject Untimely No informal res Attachments K SS 10/17/1		0(0.0) 0(0.0) 0(0.0) COF-0	Wrong level Re-submit Other page: 1	of 1	0(0.0) 3(60.0) 1(20.0)

Number of Months Found: 1

COMMUNITY CORRECTIONS ADMINISTRATIVE REMEDIES TRACKING DATA

CC: Northeast Region

(average daily over time span) Number of Inmates in Population: 2444.4625

REGIONAL OFFICE APPEALS FOR:

Region: NER

Filed During Period: Answered During Period: Answered On Time: Average Time for Response: Rate Filed Per 100 Inmates: Pending at End of Period: 0(0.0) Overdue:

* days

Average Time 10		aponae	•	days							
		R	EMEDIE	S INITIA	red		*	I	REMEDIES	RESO	LVED
SUBJECT BREAKDOWN	Per	ber & cent mitted	Pe	mber & rcent jected		mber & ccent led	* * *	Per	mber & ccent swered	Pe:	mber & rcent anted
Classificatn Non-mail Com Comm Prgms Staff Control Unit CCM/Major Educatn/Rec Food Operatn Program Legal Mail Srch/Restrnt Spec Housing Transfer CDC/Minor Visiting	0 0 0 0 0 0 0 0 0 0 0 0 0 0 0 0 0 0 0 0	00000000000000000000000000000000000000	0 0 0 0 0 0 0 0 0 0 0 0 0 0 0 0 0 0 0 0	00000000000000000000000000000000000000	000000000000000000000000000000000000000	**************************************	_	000000000000000000000000000000000000000	00000000000000000000000000000000000000	000000000000000000000000000000000000000	0.000000000000000000000000000000000000
Work Assign	0	0.0%	Ö	0.0%	ŏ	0.0% *		0 -	0.0%	ŏ	0.0%
Dental Care Forced Med Medical Disability Mental Hlth Jail Time Records Sentence Com	0 0 0 0 0 0 0	0.0% 0.0% 0.0% 0.0% 0.0% 0.0%	0 0 0 0 0 0	0.0% 0.0% 0.0% 0.0% 0.0% 0.0%	0 0 0 0 0	0.08 * 0.08 * 0.08 * 0.08 * 0.08 * 0.08 * 0.08 *	·	0 0 0 0 0 0 0	0.0% 0.0% 0.0% 0.0% 0.0% 0.0%	0 0 0 0 0 0	0.0% 0.0% 0.0% 0.0% 0.0% 0.0% 0.0%
TOTALS: % of Submitted: % of Answered:	0	0.0% 0.0%	0	0.0% .%	0	0.08 * .% * *		0	0.0%	0	N/A 0.0%
Reason for Reject Untimely No informal res Attachments Y 'SS 10/17/2	solu	tion	0 (0 (0 (COF-0	0.0) 0.0) 0.0)		ong level submit er page:		f 1		0 (0 (0 (0.0) 0.0) 0.0)

Number of Months Found: 3

COMMUNITY CORRECTIONS

ADMINISTRATIVE REMEDIES TRACKING DATA REGIONAL OFFICE APPEALS FOR:

CC: Southeast Region

Number of Inmates in Population: 1081.7481 (average daily over time span)

Region: SER * * *

Filed During Period: Answered During Period: Rate Filed Per 100 Inmates: 13

Pending at End of Period: 16 16(100.0) Answered On Time: 0 Overdue:

Average Time for Response: 25.73 days

		.copons.	-	J. 75 day	J			
		1	REMEDI	ES INITI	ATED	*	REMEDIES	RESOLVED
SUBJECT BREAKDOWN	Pe	umber & ercent ubmitted	P	umber & ercent ejected	Number & Percent Filed	* * *	Number & Percent Answered	Number & Percent Granted
Classificatn Non-mail Com Comm Prgms Staff Control Unit CCM/Major Educatn/Rec Food J Operatn Program Legal Mail Srch/Restrnt Spec Housing Transfer CDC/Minor Visiting Work Assign	0 0 1 0 0 15 0 0 0 0 0 0 0 0 0 0 0 0 0 0	00000000000000000000000000000000000000	0 0 0 1 0 0 3 0 0 0 0 0 0 0 0 0 0 0 0 0	00000000000000000000000000000000000000	0 0.0% % 0 0.0% % 0 0.0% % % 0 0.		0 0.0% 0	0 0.0% 0 0.0%
Dental Care Forced Med Medical Disability Mental Hlth Jail Time Records Sentence Com	0 0 0 0 0 0	0.0% 0.0% 0.0% 0.0% 0.0% 0.0%	0 0 0 0 0	0.0% 0.0% 0.0% 0.0% 0.0% 0.0% 0.0%	0 0.0% * 0 0.0% * 0 0.0% * 0 0.0% * 0 0.0% * 0 0.0% * 1 7.7% *		0 0.0% 0 0.0% 0 0.0% 0 0.0% 0 0.0% 0 0.0% 0 0.0%	0 0.0% 0 0.0% 0 0.0% 0 0.0% 0 0.0% 0 0.0% 0 0.0%
TOTALS: % of Submitted % of Answered:	: 17	100.0%	4	100.0% 23.5%	13 100.0% * 76.5% *		16 100.0% 100.0%	4 N/A 25.0%
Reason for Rej Untimely No informal r Attachments K 3S 10/17	esol		0 (0 (0 (COF-0	0.0) 0.0) 0.0)	Wrong leve Re-submit Other page:		of 1	1(25.0) 3(75.0) 1(25.0)

Number of Months Found: 3

COMMUNITY CORRECTIONS ADMINISTRATIVE REMEDIES TRACKING DATA REGIONAL OFFICE APPEALS FOR:

CC: North Central Region

Number of Inmates in Population: 1007.6547 (average daily over time span)

Region: NCR

Filed During Period: Answered During Period: 5 Rate Filed Per 100 Inmates: 0.5 Pending at End of Period: 6

3 Answered On Time: 5 (83.3 Average Time for Response: 44.75 days 5 (83.3) 0 Overdue:

	REMI	EDIES INITIATE	* *	REMEDIES	RESOLVED
SUBJECT BREAKDOWN	Number & Percent Submitted	Number & Percent Rejected	Number & * Percent * Filed *	Number & Percent Answered	Number & Percent Granted
Classificatn Non-mail Com Comm Prgms Staff Control Unit CCM/Major Educatn/Rec Food	0 0.0% 0 0.0% 0 0.0% 0 0.0% 0 0.0% 0 0.0% 0 0.0% 0 0.0% 0 0.0% 0 0.0% 0 0.0% 0 0.0% 0 0.0% 0 0.0% 0 0.0% 0 0.0%	0 0.0% 0 0.0% 1 20.0% 0 0.0%	0 0.0% * 0 0.0% * 1 20.0% * 0 0.0% * 0 0.0% * 0 0.0% * 0 0.0% * 0 0.0% * 0 0.0% * 0 0.0% * 0 0.0% * 0 0.0% * 0 0.0% * 0 0.0% * 0 0.0% * 0 0.0% *	0 0.0% 0 0.0% 1 16.7% 0 0.0% 0 0.0% 0 0.0% 0 0.0% 0 0.0% 0 0.0% 0 0.0% 0 0.0% 0 0.0% 0 0.0% 0 0.0% 0 0.0% 0 0.0%	0 0.0% 0 0.0% 0 0.0% 0 0.0% 0 0.0% 0 0.0% 0 0.0% 0 0.0% 0 0.0% 0 0.0% 0 0.0% 0 0.0% 0 0.0% 0 0.0% 0 0.0% 0 0.0% 0 0.0% 0 0.0% 0 0.0% 0 0.0%
Dental Care Forced Med Medical Disability Mental Hlth Jail Time Records Sentence Com	0 0.0% 0 0.0% 0 0.0% 0 0.0% 0 0.0% 0 0.0% 0 0.0%	0 0.0% 0 0.0% 0 0.0% 0 0.0% 0 0.0% 0 0.0% 0 0.0%	0 0.0% * 0 0.0% * 0 0.0% * 0 0.0% * 0 0.0% * 0 0.0% * 0 0.0% *	0 0.0% 0 0.0% 0 0.0% 0 0.0% 0 0.0% 0 0.0% 0 0.0%	0 0.0% 0 0.0% 0 0.0% 0 0.0% 0 0.0% 0 0.0% 0 0.0%
TOTALS: % of Submitted: % of Answered:	10 100.0% 100.0%	5 100.0% 50.0%	5 100.0% * 50.0% *	6 100.0% 100.0%	0 N/A 0.0%
Reason for Rejective Untimely No informal researchments TOTAL SECTION 10/17/1		0(0.0) 1(20.0) 0(0.0)	Wrong level Re-submit Other page: 1	of 1	0 (0.0) 4 (80.0) 0 (0.0)

Number of Months Found: 3

COMMUNITY CORRECTIONS

ADMINISTRATIVE REMEDIES TRACKING DATA REGIONAL OFFICE APPEALS FOR:

CC: South Central Region

Number of Inmates in Population: 4720.228 (average daily over time span)

Region: SCR

Filed During Period: 4
Answered During Period: 4
Answered On Time: 4(100.0
Average Time for Response: 48.67 days Rate Filed Per 100 Inmates: Pending at End of Period: 4(100.0) 0 Overdue:

		F	REMEDI	ES INITI	ATED		*	REMEDIES	RESO	LVED
SUBJECT BREAKDOWN	Pe	umber & ercent ubmitted	Pe	umber & ercent ejected]	Number & Percent Filed	* * * *	Number & Percent Answered	Pe	mber & rcent anted
Classificatn Non-mail Com Comm Prgms Staff Control Unit CCM/Major Educatn/Rec Food I Operatn Program Legal Mail Srch/Restrnt Spec Housing Transfer CDC/Minor Visiting Work Assign	0 0 0 0 0 0 0 0 0 0 0 0 0 0 0 0	0.0% 0.0% 0.0% 0.0% 0.0% 0.0% 0.0% 0.0%	0 0 0 0 0 0 0 0 0 0 0 0	0.0%%%%%%%%%%%%%%%%%%%%%%%%%%%%%%%%%%%		0.08 * * 0.08 * * 75.08 * * * * * * * * * * * * * * * * * * *		0 0.0% 0	0 0 0 0 0 0 0 0 0 0 0	0.0% 0.0% 0.0% 0.0% 0.0% 0.0% 0.0% 0.0%
Dental Care Forced Med Medical Disability Mental Hlth Jail Time Records Sentence Com	0 0 0 0 0 0	0.0% 0.0% 0.0% 0.0% 0.0% 0.0% 0.0%	000000000000000000000000000000000000000	0.0% 0.0% 0.0% 0.0% 0.0% 0.0%		0.08 * 0.08 * 0.08 * 0.08 * 0.08 * 0.08 *		0 0.0% 0 0.0% 0 0.0% 0 0.0% 0 0.0% 0 0.0%	0 0 0 0 0 0	0.0% 0.0% 0.0% 0.0% 0.0% 0.0%
TOTALS: % of Submitted: % of Answered:	5	100.0% 100.0%		100.0%	4			4 100.0% 100.0%	1	N/A 25.0%
Reason for Rejective Untimely No informal researchments K 3S 10/17/2	sol		0 (0 (0 (COF-0	0.0) 0.0) 0.0)	F	rong leve le-submit ther page:		f 1		0.0) 00.0) 00.0)

Number of Months Found: 3

COMMUNITY CORRECTIONS ADMINISTRATIVE REMEDIES TRACKING DATA REGIONAL OFFICE APPEALS FOR:

CC: Western Region

10

Number of Inmates in Population: 1990.2172 (average daily over time span)

Region: WXR

Filed During Period: Answered During Period:

9

Rate Filed Per 100 Inmates:

Answered On Time:

9(100.0)

Pending at End of Period: Overdue:

Average Time for Response: 12.67 days

	F	REMEDIES INITI	ATED	* REMEDIES	RESOLVED
SUBJECT BREAKDOWN	Number & Percent Submitted	Number & Percent Rejected	Number & Percent Filed	* Number & * Percent * Answered *	Number & Percent Granted
Classificatn Non-mail Com Comm Prgms Staff Control Unit CCM/Major Educatn/Rec Food t Operatn Program Jal Mail Srch/Restrnt Spec Housing Transfer CDC/Minor Visiting Work Assign	0 0.0% 0 0.0% 4 26.7% 0 0.0% 8 53.3% 0 0.0% 0 0.0% 0 0.0% 0 0.0% 0 0.0% 0 0.0% 0 0.0% 0 0.0% 0 0.0% 0 0.0%	0 0.0% 0 0.0% 2 40.0% 0 0.0% 0 0.0%	0 0.0% * 0 0.0% * 2 20.0% * 0 0.0% * <td>0 0.0% 0 0.0% 2 22.2% 0 0.0% 7 77.8% 0 0.0% 0 0.0% 0 0.0% 0 0.0% 0 0.0% 0 0.0% 0 0.0% 0 0.0% 0 0.0% 0 0.0% 0 0.0%</td> <td>0 0.0% 0.0% 0.0% 0.0% 0.0% 0.0% 0.0% 0.</td>	0 0.0% 0 0.0% 2 22.2% 0 0.0% 7 77.8% 0 0.0% 0 0.0% 0 0.0% 0 0.0% 0 0.0% 0 0.0% 0 0.0% 0 0.0% 0 0.0% 0 0.0% 0 0.0%	0 0.0% 0.0% 0.0% 0.0% 0.0% 0.0% 0.0% 0.
Dental Care Forced Med Medical Disability Mental Hlth Jail Time Records Sentence Com	0 0.0% 0 0.0% 0 0.0% 0 0.0% 0 0.0% 0 0.0% 0 0.0%	0 0.0% 0 0.0% 0 0.0% 0 0.0% 0 0.0% 0 0.0% 0 0.0%	0 0.08 * 0 0.08 * 0 0.08 * 0 0.08 * 0 0.08 * 0 0.08 * 0 0.08 *	0 0.0% 0 0.0% 0 0.0% 0 0.0% 0 0.0% 0 0.0% 0 0.0%	0 0.0% 0 0.0% 0 0.0% 0 0.0% 0 0.0% 0 0.0%
TOTALS: % of Submitted: % of Answered:	15 100.0%	5 100.0% 33.3%	10 100.0% * 66.7% *	9 100.0% 100.0%	5 N/A 55.6%
Reason for Reje Untimely No informal re Attachments 'SS 10/17/		0(0.0) 0(0.0) 0(0.0) COF-0	Wrong level Re-submit Other page:	1 of 1	1 (20.0) 0 (0.0) 2 (40.0)

1997 QUARTERLY LITIGATION REPORT

FOURTH QUARTER

I. TRIALS AND HEARINGS

MID-ATLANTIC REGION

Mildred Thompson v. Hemingway, - FPC Alderson - On July 22, 1997, hearing was held to determine why the Bureau of Prisons had not yet published a new policy to replace the "Crimes of Violence" Program Statement which was declared void in Wiggins v. Wise. At the conclusion of the hearing, the Magistrate called both sides into her chambers and suggested that the Bureau should seriously consider "settling these cases," as she indicated the current Bureau position is causing a "public relations problem" for the Bureau with the Court.

NORTHEAST REGION

McCarthy v. United States, No. 96-7701 (3d Cir.).

On July 21, 1997, the Court of Appeals heard oral argument in this appeal of a habeas corpus denial. Inmate Arthur McCarthy, 49352-080, filed the petition challenging the recalculation of his federal sentence days before his "parole eligibility" date, his calculation changed the inmate's parole eligibility date. The Court of Appeals affirmed the District Court's order that denied the petition stating that the sentence computation was a proper exercise of BOP's discretion.

Michael Lloyd v. Ronald Levine, et. al., No. 96-, (3d Cir.) On July 21, 1997, the Court of Appeals heard oral argument concerning the dismissal of a <u>Bivens</u> complaint relating to the denial of CCC placement. The district court granted Defendants' Motion for Summary Judgment stating that the "decision to deny plaintiff CCC placement is not judicially reviewable absent a constitutional violation" and no reasonable fact finder would find one in this case.

Moore v. Agusto, 93 Civ. 4835 (MGC) (S.D.N.Y.) On July 21, 1997, a trial commenced in this <u>Bivens</u> case in which the plaintiff, inmate Christopher Moore, 39228-053, alleged excessive use of force was used when removing him from the roof top recreation area at MCC NY. After two hours of deliberations, the jury returned a verdict in favor of each defendant.

<u>Drino v. Wigen, et al.</u>, Civil No. 96-7308 (E.D.Pa.) - On August 12, 1997, a trial was held in this <u>Bivens</u> case filed by FCI Schuylkill inmate Gary Drino, 02906-015. The Plaintiff alleged that the DHO's finding that he committed a prohibited act ("Assaulting any Person" (Code 224)) was racially motivated. The

bench trial lasted one day. The Court ruled in favor of the defendants.

Stiver v. Meko, 96-3400 (3d Cir). On September 23, 1997, this habeas case was argued before the Court of Appeals. The appellee, FCI McKean inmate Robert C. Stiver, alleged that he was unlawfully denied 3621(e) early release eligibility because of prior convictions for aggravated assault and armed robbery. Through his appointed attorney, he argued that the decision to include prior violent offenses when determining early release eligibility for completion of the Drug Abuse Program violates the Double Jeopardy and Ex Post Facto Clauses of the United States Constitution. The focus of the argument was whether the Bureau of Prisons use of a prior conviction for robbery and aggravated assault to exclude an inmate from early release eligibility was a reasonable interpretation of 18 USC § 3621(e).

II. SETTLEMENTS AND AWARDS

MID-ATLANTIC REGION

<u>Funderburk v. USA</u>, - LSCI Butner - FTCA property settlement for \$183.35.

SOUTH CENTRAL REGION

<u>Daas v. Henman</u>, W.D. La. - FDC Oakdale - Case was settled for \$2,500 and converted from a <u>Bivens</u> to an FTCA case. The case involved allegations of improper placement of the inmate in Administrative Detention when inmate threatened to file lawsuits and sent threatening correspondence to the Warden.

<u>Caldwell v. United States</u>, W.D. Okl. - FCI El Reno - Inmate alleged that BOP personnel failed to provide him with adequate winter clothing which resulted in his suffering a minor illness. This 1989 FTCA case was settled for \$1,000.00.

<u>Wright v. Miller</u>, W.D. Tex. - FCI BASTROP - The case involved alleged excessive use of restraints during a bus trip. The plaintiff agreed to convert this <u>Bivens</u> action into an FTCA action and settled for \$2500.

NORTH CENTRAL REGION

<u>Suarez v. Scott, et al.</u>, D. Kansas CV-95-3407-KHV - USP <u>Leavenworth</u> - A <u>Bivens/FTCA</u> case. Inmate alleged he was denied food, water, and opportunity to use a lavatory when he was placed in four point restraints. The complaint was amended to add a claim under the FTCA. An agreement has been reached to settle the same for \$250.00.

NORTHEAST REGION

Oriahki v. U.S., (M.D.Pa.) - FTCA property settlement for \$176.50.

Administrator of Estate of Harris v. U.S., 96-6549 (E.D.Pa) - FTCA case involved allegations of medical malpractice; delay in receiving appropriate eye care for former inmate William Harris. The death of the inmate was unrelated to the issues in the case. Settlement for \$1,500.00.

Tulloch et. al. v. U.S., 92-4866 (SDNY) - MCC New York - FTCA case filed in June 1992 by six inmates who alleged that while on the elevator at MCC New York the elevator suddenly plunged to the basement. A settlement was reached. The amounts varied by inmate with a total of approximately \$90,000.00.

III. PENDING CASES OF INTEREST

NORTH CENTRAL REGION

Tighe v. Booker, 97-1046, (10th Cir. D.Ct.) - FCI FLORENCE - The Tenth Circuit affirmed a district court decision awarding credit for time spent in federal custody on writ. The inmate was in state custody when he was writted into federal custody for federal prosecution. Tighe's state sentence continued to run during entire period (31 months) in federal custody on writ. federal sentence was ordered to run concurrently with state term and was started on date of sentencing. He sought credit toward his federal term for 31 months on writ, which was already credited toward state term. The district court ordered BOP to give that credit, citing Brown decision from the Tenth Circuit, finding that the length of time on federal writ exceeded the 19 months in Brown, thus, the custody "transmuted" to federal custody and the inmate should get the credit toward the federal sentence. The Tenth Circuit upheld the district court, holding that due to the length of time in federal custody on writ, the inmate was "in custody in connection with" the federal charges, and thus was entitled to credit, relying on the previous decision in Brown, despite the fact that the inmate already received credit for that time toward his state sentence.

<u>Saleem v. Helman</u>, 7th Cir. Case No. 96-2502, (FCI PEK). The offender challenged the denial of conjugal visits as a violation of First Amendment and RFRA. After the district court dismissed the claim, inmate appealed. In an unreported opinion, the court held RFRA had been declared unconstitutional, citing <u>City of Beorne v. Flores</u>, 117 S.Ct. 2157 (1997) and no longer was enforceable. The court followed long line of cases holding an inmate has no constitutional right to contact visitation or conjugal visits.

NORTHEAST REGION

Roussos v. Menifee, No. 97-7011, 1997 WESTLAW 401319 (3d Cir.). The Third Circuit, following the 9th Circuit decision in Downey, held that the BOP could not use the two point firearm enhancement to find a "crime of violence" for purposes of denying 3621(e) eligibility. The Court of Appeals did agree with our position that the appropriate remedy was to remand the case for the Bureau to reconsider Inmate Victor Roussos, 30950-054, eligibility consistent with the court decision (not to order immediate release).

M.B. v. Reish, No. 96-2347 (2d Cir. July 30, 1997). The Court of Appeals affirmed the decision of the district court in favor of the Bivens defendant. WITSEC inmate M.B. appealed the grant of summary judgement to nine MCC NY staff members in a Bivens action in which he alleges that adjudication of disciplinary charges violated his constitutional rights.

Ansar el Muhammad a/k/a/ Tracy L. Munnerlyn v. George C. Wigen, et.al., Civil Action No. 95-3668 (E.D.Pa). - This case, which has been construed as a RFRA case, involves allegations that staff at FCI Schuylkill illegally intercepted the Plaintiff's religious mail sent from his wife. In addition, the Plaintiff, former inmate Tracy Munnerlyn, Req. No. 06006-097, also alleges he was placed in segregation, given an incident report and disciplinary sanctions and transferred in retaliation for his religious beliefs. The case was stayed pending resolution of the Flores case by the Supreme Court. Subsequent to the Flores decision, the Department of Justice granted authorization for private counsel for each of the named defendants (although private counsel WILL NOT be reimbursed for any direct challenges to the constitutionality of RFRA). The defendants have recently agreed on a private attorney and the case is scheduled to proceed in the near future.

NORTH CENTRAL REGION

Rahman v. Keohane and Kane, 97-3270-CV-S-RGC, (W.D. MO.)
- USMC SPRINGFIELD - Inmate alleges various conditions of confinement violate his constitutional rights and RFRA. Plaintiff is represented by former U.S. Attorney General Ramsey Clark.

LITIGATION - 1997 FOURTH QUARTER REPORT JULY 1, 1997 THROUGH SEPTEMBER 30, 1997

LOC	NUM	нс	TC	BIV	от	ANS	PEN	CLD	H/T	AWD	SET	AWD
MXR	42	23	8	7	4	48	331	50	2	0	1	\$183.
NER	90	53	8	20	6	33	626	47	16	0	3	\$0.
SER	46	29	5	8	4	43	726	39	0	0	1	\$2500.
NCR	62	30	4	11	170	19	549	46	10	0	0	\$0.
SCR	67	45	6	12	4	39	135	36	6	0	5	\$0.
WXR	61	_	-	_	-	-	323	_	-	-	-	\$0.
СО	28	6	0	4	2	15	172	11	8	0	0	\$9.
TOT	396	186	31	62	190	197	2862	229	42	0	11	\$2692.

DEFINITIONS:

LOC - Location

NUM - Number of Total Lawsuits Filed in Quarter

HC - Number of Habeas Corpus Actions Filed

TC - Number of FTCA Actions Filed

BIV - Number of Bivens Actions Filed

OT - Other Actions Filed

ANS - Number of Litigation Reports Completed

PEN - Pending

CLD - Number of Actions Closed

H/T - Number of Hearings or Trials (Narrative analysis follows)

SET - Number of Settlements (Narrative analysis follows)

AWD - Amount of Awards/Settlements

LITIGATION - 1997 THIRD QUARTER REPORT APRIL 1, 1997 THROUGH JUNE 30, 1997

FOC	NUM	нс	TC	BIV	от	ANS	PEN	CLD	н/т	AWD	SET	AWD
MXR	45	22	4	16	3	47	339	63	5	0	2	\$180000.
NER	63	22	11	19	10	27	600	36	15	0	4	\$0.
SER	43	23	4	10	6	30	726	39	0	0	0	\$0.
NCR	77	51	5	19	8	0	333	7	1	0	1	\$750000.
SCR	66	40	6	17	3	60	171	40	10	0	0	\$0.
WXR	57	44	2	8	3	26	352	40	1	1	2	\$296863.
СО	26	1	4	6	0	18	192	8	7	0	0	\$0.
TOT	377	203	36	95	33	208	2713	233	39	1	9	\$1,226,863.

LLB QUARTERLY STATISTICS

JULY 1, 1997 - SEPTEMBER 30, 1997

EQUAL EMPLOYMENT OPPORTUNITY COMPLAINTS

Regions	Total	Rec'd.	Closed	Stl.	AJ Disc.	AJ N.Disc.	CAO Disc.	CAO N.Disc.	Awaiting Decision	Hrng. W/D by Compl.	Remand
NER	17	3	1	0	-	2	0	1	0	1	2
NCR	26	13	2	2	2	2	1	1	0	1	-
MXR	18	6	0	0	-	1	-	0	0	1	-
SER	12	3	0	1	-	0	0	1	1	0	1
SCR	16	1	1	0	-	1	-	_	1	0	0
WRO	12	2	0	-	-	1	_	0	2	-	-
CO	5	1	0	0	-	-	_	0	-	<u>-</u>	-
MSTC	0	0	0	-	-	-	-	· -	-	-	-
TOTALS	106	29	4	3	2	7	1	3	4	3	3

LLB QUARTERLY STATISTICS

JULY 1, 1997 - SEPTEMBER 30, 1997

UNFAIR LABOR PRACTICES

FEDERAL LABOR RELATIONS BOARD

Regions	Total	Received	Dismissed Withdrawn	Settled	*ALJ V.	**ALJ N.V.	FLRA V.	FLRA N.V.	Awaiting Decision
NER	14	1	7	0	-	-	-	-	0
NCR	53	7	9	2	-	-	-	-	13
MXR	4	2	3	-	-	-	-	-	-
SER	5	3	2 .	0	-	-	-	-	-
SCR	30	6	0	0	-	_	-	-	-
WRO	8	6	4	2	-	_	-	-	-
ÇO	2	1	1	. 0	-	-	-	-	-
MSTC	0	0	0	0	-	_		-	-
TOTALS	116	26	26	4	0	0	0	0 -	13

^{*}V - Violation of Labor Statute

^{**} N.V. - No Violation of Labor Statute

[•] Includes Glynco

LLB QUARTERLY STATISTICS

JULY 1, 1997 - SEPTEMBER 30, 1997

OTHER CASES

Туре	Total	Received	Affirmed/Dismissed	Reversed	Awaiting Decision	Settled
MSPB	3	0	1	-	· te	-
ARB	1	-	-	-	-	-
OSC	1	-	-	-	<u>-</u>	2
AGP	0	-	-	-	-	-
COURT	5	-	-	-	2	-
OlA	7	-		-	· -	-
TOTALS	17	0	1	0	2	2

LITIGATION - 1997 4th QUARTER REPORT

LOC	NUM	нс	FTC	BIV	ОТН	ANS.	PEN	CLD	н/т	AWD	SET	AWD/SET
MXR	42	23	8	7	4	48	331	50	2	0	1	\$ 183
NCR	62	30	4	11	170	19	549	46	10	0	0	0
NER	90	53	8	20	6	33	626	47	16	0	3	0
SCR	67	45	6	12	4	39	135	36	6	0	5	0
SER	46	29	5	8	4	43	726	39	0	0	1 .	\$2,500
WXR	61						323					0
СО	28	6	0	4	2	15	172	11	8	0	0	9
TOT	396	186	31	62	190	197	2,862	229	42	0	11	\$2,692

DEFINITIONS

LOC - Location

NUM - Total Number of Lawsuits Filed in Quarter

HC - Number of Habeas Corpus Actions Filed in Quarter

FTC - Number of FTCA Actions Filed in Quarter

BIV - Number of Bivens Actions Filed in Quarter

OTH - Other Actions Filed in Quarter

ANS - Number of Litigation Reports Completed

PEN - Number of Actions Pending

CLD - Number of Actions Closed

H/T - Number of Hearings or Trials (Narrative Analysis for Significant Cases Follows)

AWD - Number of Awards (Narrative Analysis Follows)

SET - Number of Settlements (Narrative Analysis Follows)

AWD/SET - Amount of Settlements and Awards

LITIGATION ANALYSIS

The total number of lawsuits filed increased by 19 from last quarter.

TORT CLAIMS - July 1, 1997 THRU September 30, 1997 - 4th QUARTER

LOC	NUM	PROP	PI	APPR	AMOUNT	DEN	PEND	⊍ТН	ŌĿ	A/	A i
MXR	220	143	77	21	5019	146	226	3 rs	3	58	
NER	148	110	38	42	4650	98	175	54	0	C	54
SER	122	102	20	13	2855	48	100	41	6	0	23
NCR	202	153	49	38	3113	194	523	43	259	55	61
SCR	155	122	33	53	10616	69	190	63	26	1	30
WXR	163	127	36	5	3322	67	124	38	5	90	32
СО	67	27	40	1	666	0	30	62	20	35	21
TOT	1077	784	293	173	30241	622	1368	337	319	74	35

NARRATIVE ANALYSIS

NCR continues to have a very high pending count.

DEFINITIONS

LOC - LOCATION

PROP - PROPERTY CLAIM

APPR - APPROVED (SETTLED)

DEN - DENIED

PEND - NUMBER PENDING

A/O - AVERAGE NUMBER OF DAYS OVERDUE

N/A - DATA NOT COLLECTED

NUM - NUMBER FILED IN QUARTER

PI - PERSONAL INJURY CLAIM

AMT - AMOUNT APPROVED

OTH - OTHER DECISIONS

OD - NUMBER OVERDUE

A/P- AVERAGE LENGTH OF TIME TO PROCESS

ADMINISTRATIVE CLAIMS - 1997 FOURTH QUARTER REPORT JULY 1, 1997 THROUGH SEPTEMBER 30, 1997

LOC	NUM	PROP	PI	APPR	AMT	DEN	OTH	PEND	OD	A/0	A/P
MXR	220	143	77	21	5019	146	36	226	3	58	25
NER	148	110	38	42	4650	98	54	175	0	0	54
SER	122	102	20	13	2855	48	41	100	6	0	23
NCR	202	153	49	38	3113	194	43	523	259	55	61
SCR	155	122	33	53	10616	69	63	190	26	1	30
WXR	163	127	36	5	3322	67	38	124	5	90	32
СО	67	27	40	1	666	0	62	30	20	35	21
TOT	1077	784	293	173	30241	622	337	1368	319	74	35

Narrative Analysis: NCR continues to have a very high pending count.

DEFINITIONS

LOC - LOCATION

NUM - NUMBER FILED IN QUARTER

PROP - PROPERTY CLAIM

PI - PERSONAL INJURY CLAIM

APPR - APPROVED (settled)

AMT - AMOUNT APPROVED

DEN - DENIED

OTH - OTHER DECISIONS

PEND - PENDING

OD - NUMBER OVERDUE

A/O - AVERAGE NUMBER OF DAYS OVERDUE

A/P - AVERAGE LENGTH OF TIME TO PROCESS

N/A - DATA NOT AVAILABLE

ADMINISTRATIVE CLAIMS - 1997 THIRD QUARTER REPORT APRIL 1, 1997 THROUGH JUNE 30, 1997

LOC	NUM	PROP	PI	APPR	AMT	DEN	ОТН	PEND	OD	A /0	A/P
MXR	167	123	44	14	3707	97	37	199	16	28	49
NER	183	135	46	9	675	99	65	225	20	0	61
SER	120	94	26	21	2903	81	41	73	7	0	20
NCR	191	157	34	29	5029	87	7	764	462	48	114
SCR	190	160	29	21	3126	61	53	188	17	185	61
WXR	131	94	37	11	928	61	33	111	4	38	18
СО	68	44	24	4	76009	0	71	25	17	155	20
TOT	1050	807	240	109	92377	486	307	1585	543	454	343

LITIGATION - 1997 4th QUARTER REPORT

LOC	NUM	НC	FTC	BIV	ОТН	ANS	PEN	CLD	н/т	AWD	SET	AWD/SET
MXR	42	23	8	7	4	48	331	50	2	0	1	\$ 183
NCR	62	30	4	11	170	19	549	46	10	0	0	0
NER	90	53	8	20	6	33	626	47	16	0	3	0
SCR	67	45	6	12	· 4	39	135	36	6	0	5	0
SER	46	29	5	8	4	43	726	39 ·	0	0	1	\$2,500
WXR	61						323					0
CO	28	6	0	4	2	15	172	11	8	0	0	9
TOT	396	186	31	62	190	197	2,862	229	42	0	11_	\$2,692

DEFINITIONS

LOC - Location

NUM - Total Number of Lawsuits Filed in Quarter

HC - Number of Habeas Corpus Actions Filed in Quarter

FTC - Number of FTCA Actions Filed in Quarter

BIV - Number of Bivens Actions Filed in Quarter

OTH - Other Actions Filed in Quarter

ANS - Number of Litigation Reports Completed

PEN - Number of Actions Pending

CLD - Number of Actions Closed

H/T - Number of Hearings or Trials (Narrative Analysis for Significant Masses F.), was

AWD - Number of Awards (Narrative Analysis Follows)

SET - Number of Settlements (Narrative Analysis Follows)

AWD/SET - Amount of Settlements and Awards

LITIGATION ANALYSIS

The total number of lawsuits filed increased by 19 from last quarter.

LITIGATION - 1993 FIRST QUARTER REPORT

LOC	NUM	нс	FTC	BIV	отн	ANS	PEN	CLD	H/T	SET	AWD
MXR	40	20	4	10	6	40	209	108	2	2	0
NER	68	28	9	20	11	58	215	175	2	4	0
SER	58	21	3	27	7	58	N/A	64	0	1	35,000
NCR	55	24	3	27	1	0	514	47	2	0	0
SCR	57	26	8	22	1	60	230	66	7	0	0
WXR	65	25	3	21	9	N/A	551	13	0	0	0
со	11	5	- 0	5	0	18	31	16	0	0	0
тот	354	149	30	132	35	234	1750	489	13	7	35,000

DEFINITIONS:

- N/A Not Available no method of tracking this information
- LOC Location
- NUM Number of Total Lawsuits Filed in Quarter
- HC Number of Habeas Corpus Actions Filed
- FTS Number of FTCA Actions Filed
- BIV Number of Bivens Actions Filed
- OTH Other Actions Filed
- ANS Number of Litigation Reports Completed
- PEN Pending
- CLD Number of Actions Closed
- H/T Number of Hearings or Trials (Narrative analysis follows)
- SET Number of Settlements (Narrative analysis follows)
- AWD Amount of Awards

LITIGATION ANALYSIS

The number of lawsuits filed in the first quarter remained relatively the same as in the fourth quarter, with 352 filed in the fourth quarter and 354 filed this quarter. The amount of monetary damages awarded was \$35,000.00

1997 QUARTERLY LITIGATION REPORT

FOURTH OUARTER

I. TRIALS AND HEARINGS

MID-ATLANTIC REGION

Mildred Thompson v. Hemingway, - FPC Alderson - On July 22, 1997, hearing was held to determine why the Bureau of Prisons had not yet published a new policy to replace the "Crimes of Violence" Program Statement which was declared void in Wiggins v. Wise. At the conclusion of the hearing, the Magistrate called both sides into her chambers and suggested that the Bureau should seriously consider "settling these cases," as she indicated the current Bureau position is causing a "public relations problem" for the Bureau with the Court.

NORTHEAST REGION

McCarthy v. United States, No. 96-7701 (3d Cir.).

On July 21, 1997, the Court of Appeals heard oral argument in this appeal of a habeas corpus denial. Inmate Arthur McCarthy, 49352-080, filed the petition challenging the recalculation of his federal sentence days before his "parole eligibility" date, his calculation changed the inmate's parole eligibility date. The Court of Appeals affirmed the District Court's order that denied the petition stating that the sentence computation was a proper exercise of BOP's discretion.

Michael Lloyd v. Ronald Levine, et. al., No. 96-, (3d Cir.) On July 21, 1997, the Court of Appeals heard oral argument concerning the dismissal of a <u>Bivens</u> complaint relating to the denial of CCC placement. The district court granted Defendants' Motion for Summary Judgment stating that the "decision to deny plaintiff CCC placement is not judicially reviewable absent a constitutional violation" and no reasonable fact finder would find one in this case.

Moore v. Agusto, 93 Civ. 4835 (MGC) (S.D.N.Y.) On July 21, 1997, a trial commenced in this <u>Bivens</u> case in which the plaintiff, inmate Christopher Moore, 39228-053, alleged excessive use of force was used when removing him from the roof top recreation area at MCC NY. After two hours of deliberations, the jury returned a verdict in favor of each defendant.

<u>Drino v. Wigen, et al.</u>, Civil No. 96-7308 (E.D.Pa.) - On August 12, 1997, a trial was held in this <u>Bivens</u> case filed by FCI Schuylkill inmate Gary Drino, 02906-015. The Plaintiff alleged that the DHO's finding that he committed a prohibited act ("Assaulting any Person" (Code 224)) was racially motivated. The

bench trial lasted one day. The Court ruled in favor of the defendants.

Stiver v. Meko, 96-3400 (3d Cir). On September 23, 1997, this habeas case was argued before the Court of Appeals. The appellee, FCI McKean inmate Robert C. Stiver, alleged that he was unlawfully denied 3621(e) early release eligibility because of prior convictions for aggravated assault and armed robbery. Through his appointed attorney, he argued that the decision to include prior violent offenses when determining early release eligibility for completion of the Drug Abuse Program violates the Double Jeopardy and Ex Post Facto Clauses of the United States Constitution. The focus of the argument was whether the Bureau of Prisons use of a prior conviction for robbery and aggravated assault to exclude an inmate from early release eligibility was a reasonable interpretation of 18 USC § 3621(e).

II. SETTLEMENTS AND AWARDS

MID-ATLANTIC REGION

<u>Funderburk v. USA</u>, - LSCI Butner - FTCA property settlement for \$183.35.

SOUTH CENTRAL REGION

<u>Daas v. Henman</u>, W.D. La. - FDC Oakdale - Case was settled for \$2,500 and converted from a <u>Bivens</u> to an FTCA case. The case involved allegations of improper placement of the inmate in Administrative Detention when inmate threatened to file lawsuits and sent threatening correspondence to the Warden.

<u>Caldwell v. United States</u>, W.D. Okl. - FCI El Reno - Inmate alleged that BOP personnel failed to provide him with adequate winter clothing which resulted in his suffering a minor illness. This 1989 FTCA case was settled for \$1,000.00.

<u>Wright v. Miller</u>, W.D. Tex. - FCI BASTROP - The case involved alleged excessive use of restraints during a bus trip. The plaintiff agreed to convert this <u>Bivens</u> action into an FTCA action and settled for \$2500.

NORTH CENTRAL REGION

<u>Suarez v. Scott, et al.</u>, D. Kansas CV-95-3407-KHV - USP

<u>Leavenworth</u> - A <u>Bivens/FTCA</u> case. Inmate alleged he was denied
food, water, and opportunity to use a lavatory when he was placed
in four point restraints. The complaint was amended to add a
claim under the FTCA. An agreement has been reached to settle
the same for \$250.00.

NORTHEAST REGION

Oriahki v. U.S., (M.D.Pa.) - FTCA property settlement for \$176.50.

Administrator of Estate of Harris v. U.S., 96-6549 (E.D.Pa) - FTCA case involved allegations of medical malpractice; delay in receiving appropriate eye care for former inmate William Harris. The death of the inmate was unrelated to the issues in the case. Settlement for \$1,500.00.

Tulloch et. al. v. U.S., 92-4866 (SDNY) - MCC New York - FTCA case filed in June 1992 by six inmates who alleged that while on the elevator at MCC New York the elevator suddenly plunged to the basement. A settlement was reached. The amounts varied by inmate with a total of approximately \$90,000.00.

III. PENDING CASES OF INTEREST

NORTH CENTRAL REGION

Tighe v. Booker, 97-1046, (10 Cir. D.Ct.) - FCI FLORENCE - The Tenth Circuit affirmed a district court decision awarding credit for time spent in federal custody on writ. The inmate was in state custody when he was writted into federal custody for federal prosecution. Tighe's state sentence continued to run during entire period (31 months) in federal custody on writ. federal sentence was ordered to run concurrently with state term and was started on date of sentencing. He sought credit toward his federal term for 31 months on writ, which was already credited toward state term. The district court ordered BOP to give that credit, citing Brown decision from the Tenth Circuit, finding that the length of time on federal writ exceeded the 19 months in Brown, thus, the custody "transmuted" to federal custody and the inmate should get the credit toward the federal sentence. The Tenth Circuit upheld the district court, holding that due to the length of time in federal custody on writ, the inmate was "in custody in connection with" the federal charges, and thus was entitled to credit, relying on the previous decision in Brown, despite the fact that the inmate already received credit for that time toward his state sentence.

<u>Saleem v. Helman</u>, 7th Cir. Case No. 96-2502, (FCI PEK). The offender challenged the denial of conjugal visits as a violation of First Amendment and RFRA. After the district court dismissed the claim, inmate appealed. In an unreported opinion, the court held RFRA had been declared unconstitutional, citing <u>City of Beorne v. Flores</u>, 117 S.Ct. 2157 (1997) and no longer was enforceable. The court followed long line of cases holding an inmate has no constitutional right to contact visitation or conjugal visits.

NORTHEAST REGION

Roussos v. Menifee, No. 97-7011, 1997 WESTLAW 401319 (3d Cir.). The Third Circuit, following the 9th Circuit decision in Downey, held that the BOP could not use the two point firearm enhancement to find a "crime of violence" for purposes of denying 3621(e) eligibility. The Court of Appeals did agree with our position that the appropriate remedy was to remand the case for the Bureau to reconsider Inmate Victor Roussos, 30950-054, eligibility consistent with the court decision (not to order immediate release).

M.B. v. Reish, No. 96-2347 (2d Cir. July 30, 1997). The Court of Appeals affirmed the decision of the district court in favor of the Bivens defendant. WITSEC inmate M.B. appealed the grant of summary judgement to nine MCC NY staff members in a Bivens action in which he alleges that adjudication of disciplinary charges violated his constitutional rights.

Ansar el Muhammad a/k/a/ Tracy L. Munnerlyn v. George C. Wigen, et.al., Civil Action No. 95-3668 (E.D.Pa). - This case, which has been construed as a RFRA case, involves allegations that staff at FCI Schuylkill illegally intercepted the Plaintiff's religious mail sent from his wife. In addition, the Plaintiff, former inmate Tracy Munnerlyn, Reg. No. 06006-097, also alleges he was placed in segregation, given an incident report and disciplinary sanctions and transferred in retaliation for his religious beliefs. The case was stayed pending resolution of the Flores case by the Supreme Court. Subsequent to the Flores decision, the Department of Justice granted authorization for private counsel for each of the named defendants (although private counsel WILL NOT be reimbursed for any direct challenges to the constitutionality of RFRA). The defendants have recently agreed on a private attorney and the case is scheduled to proceed in the near future.

NORTH CENTRAL REGION

Rahman v. Keohane and Kane, 97-3270-CV-S-RGC, (W.D. MO.)
- USMC SPRINGFIELD - Inmate alleges various conditions of confinement violate his constitutional rights and RFRA.
Plaintiff is represented by former U.S. Attorney General Ramsey Clark.